### The Town of Canaan New Hampshire

## 2012

## **Annual Report**



### **Dedication Grace Watson Stebbins** June 28, 1944- November 14, 2012

Grace was born and raised in Canaan, the daughter of Walter (Flash) and Esther Watson. She graduated from Canaan High School in 1962. She lived most of her life here in Canaan where she was involved in many things; she was a mother, she played bass and guitar, and she sang and played with Charlie and the Tuna and Ozzie's Country Band. For many years she was involved with the Canaan Fish & Game and the Lions Club. She worked in Alumni at Dartmouth College until she had to leave due to ill health. In the summer of 1992, while awaiting a heart transplant; Grace got the Canaan High School Alumni started. It turned into a passion for her and for the past 20 years we have all enjoyed the fruits of her labor of love; and some graduating seniors at Mascoma, with ties to Canaan High have been presented with a Canaan High Scholarship to help with their continuing education.



Grace had а heart transplant in Oct. of 1992 and after that she gave the "life" word meaning. new She lived each day always realizing how fortunate she was to have it. had She 3 daughters and 2 sons which she loved dearly and she

felt blessed to see grow up, go to school, get married, give her grandchildren and even great grandchildren! Grace was very organized and a very talented crafter. She was an awesome mother, grandmother and friend. She appreciated everyone in her life and found ways to help anyone she could, in any way she could. She had a marvelous sense of humor and a contagious smile. Grace was without a doubt one the friendliest, funniest, most talented, & generous people you could meet. She made friends easily and forever. She was a caring giving person with lots of spunk and a will to live; she left a deep void in the lives of her family and all those who knew her. She was truly "Amazing Grace" and will be missed always.

## **Table of Contents**

| Dedication                                   |     |
|--|-----|
| Table of Contents                            | i   |
| Town Officers                                | 1   |
| Selectmen's Message                          | 6   |
| Town Administrator's Message                 | 9   |
| Finance                                      | 15  |
| 2013 Budget & 2012 Actual Expense            | 16  |
| 2013 Proposed Revenue & 2012 Revenue         | 29  |
| Treasurer's Annual Report                    | 33  |
| Treas. Report, Conservation Commission       | 34  |
| Town Debt Service 2012                       | 35  |
| Trustees of the Trust Funds Annual Report    | 36  |
| Canaan Capital Reserve & Trust Funds         | 37  |
| Town Owned Properties                        | 42  |
| MS 5 Income, Expense and Balance Sheet       | 43  |
| MS 1 Summary Inventory of Valuation          | 52  |
| Town Clerk & Tax Collector Report            | 59  |
| Tax Rate Analysis & Comparison               | 64  |
| 2013 Canaan Town Warrant                     | 69  |
| 2013 Town Warrant Articles                   | 70  |
| Explanatory Notes for Warrant                | 78  |
| MS 7 Budget FY 2011                          | 82  |
| Budget Committee 10% Maximum Increase        | 90  |
| Default Budget                               | 91  |
| 2012 Town Meeting Minutes and Voting Results | 95  |
| 2012 Deliberative Session Minutes            | 96  |
| 2012 Town Meeting Day Voting Results         | 108 |
| Annual Town Department Reports               | 119 |
| Highway Road Agent's Report                  | 120 |
| Town Mechanic                                | 123 |
| Canaan Fire Department                       | 124 |
| Canaan Police Department                     | 130 |
| Canaan Emergency Management                  | 132 |
| Canaan Library Trustees                      | 133 |
| Canaan Library                               | 135 |
| Transfer Station & Recycling                 | 140 |
| Assessors Office                             | 143 |

| Canaan Building Inspector & Health Officer  | 144 |
|---|-----|
| Planning Board                              | 145 |
| Merger of Lots                              | 146 |
| Canaan Historic District                    | 147 |
| Canaan Board of Adjustment                  | 149 |
| Canaan Conservation Commission              | 150 |
| Canaan Buildings & Grounds                  | 151 |
| Canaan Parks & Recreation                   | 154 |
| Canaan Community Events                     | 156 |
| Canaan Human Services                       | 158 |
| Canaan Water & Sewer                        | 160 |
| Capital Improvements Program Committee      | 163 |
| Canaan Cemetery Trustees                    | 180 |
| Curators Committee of the Historical Museum | 181 |
| Meeting House Preservation Committee        | 183 |
|   |     |
| Canaan Community Reports                    | 187 |
| Canaan Profile                              | 188 |
| Cardigan Mountain Bobcats                   | 191 |
| Canaan FAST Squad                           | 193 |
| Goose Pond Lake Association                 | 195 |
| Canaan Lake Association                     | 198 |
| Canaan Historical Society                   | 201 |
| <b>Regional Organization Reports</b>        | 203 |
| Executive Councilor Ray Burton              | 204 |
| Upper Valley Lake Sunapee Reg. Plan. Com.   | 205 |
| Upper Valley Household Hazardous Waste      | 207 |
| Connecticut River Commissions               | 209 |
| Cooperative Extension Service               | 210 |
| Mascoma Valley Health Initiative            | 212 |
| Grafton County Senior Citizens              | 214 |
| Visiting Nurse Association & Hospice        | 217 |
| LISTEN                                      | 219 |
| West Central                                | 220 |
| WISE  | 221 |
| Advance Transit                             | 223 |
| Vital Statistics                            | 225 |
| Births                                      | 226 |
| Marriages                                   | 220 |
| Deaths                                      | 228 |
| Town Business Hours & Telephone Numbers     | 229 |

## Town Officers

| Office<br>Board of Selectmen | Name<br>Robert Reagan, Chair<br>Marcia Littlefield<br>Scott Borthwick | <b>Term</b> 2015 2013 2014 |
|------------------------------|---|----------------------------|
| Town Administrator           | Mike Samson   | N/A                        |
| Town Clerk/Tax<br>Collector  | Vicky McAlister   | 2014                       |
| Deputy TC/Tax<br>Collector   | Ann Labrie  | N/A                        |
| Finance Coordinator          | Gloria Koch   | N/A                        |
| Information Coordin.         | Terri Purcell   | N/A                        |
| Human Services Dir.          | Nelson Therriault   | 2015                       |
| <b>Building Inspector</b>    | William Wilson IV   | NA                         |
| Treasurer                    | Kendra Withington   | 2015                       |
| Deputy Treasurer             | Ruth Conwell  | N/A                        |
| Chief of Police              | Samuel W. Frank II  | 2015                       |
| Highway<br>Superintendent    | Robert Scott  | *                          |
| Fire Chief                   | William Bellion   | N/A                        |
| Emergency<br>Management      | William Bellion   | N/A                        |
| Fast Squad                   | Alan Ricard   |                            |

| Office                         | Name   | Term   |
|--------------------------------|--|--|
| Trustees of the<br>Trust Funds | Cynthia Neily, Chair<br>Sadie Wells<br>David Webster<br>Robert Reagan,<br>Selectmen's Rep.   | 2015<br>2013<br>2014   |
| Cemetery Trustees              | Philip Carter<br>Eleanor Davis<br>Barbara J. Hayward, Chair<br>Robert Reagan,<br>Selectmen's Rep.  | 2015<br>2013<br>2014   |
| Planning Board                 | Andrew Musz, Chair<br>John Bergeron, V. Chair<br>Joseph Frazier<br>Charles Townsend<br>Steven T. Ward<br>Barbara Dolyak<br>Marcia Littlefield,<br>Selectmen's Rep. | 2015<br>2015<br>2013<br>2013<br>2014<br>2014   |
| Conservation<br>Commission     | Bill Chabot Co-Chair<br>Aaron Allen Co-Chair<br>Elizabeth Chabot<br>Leonard Reitsma, Alt.<br>Alice Schori, Alt.<br>Marcia Littlefield,<br>Selectmen's Rep.         | <ul> <li>* 2014</li> <li>* 2014</li> <li>* 2013</li> <li>* 2014</li> <li>* 2013</li> </ul> |
| Library Trustees               | Denise Reitsma<br>Patricia Carter<br>Cynthia Neily<br>Valerie Fleischer<br>Susan Remacle<br>Robert Reagan, Select.Rep.   | 2015<br>2013<br>2013<br>2014<br>2014   |

| Office                                | Name  |         | Term   |
|---------------------------------------|---|---------|--|
| Library Director                      | Amy Thurber   |         | N/A  |
| Supervisors of the<br>Checklist       | Freda Washburn<br>Carol Bergeron<br>Nancy Charbono-Ricard   |         | 2016<br>2018<br>2014   |
| Town Moderator                        | Dale Barney   |         | 2014   |
| Budget Committee                      | Eleanor Davis, Chair<br>Al Posnanski<br>Denis Salvail<br>David McAlister<br>C. David Barney<br>William Crowther<br>Martha Pusey<br>Karen Wolk, Clerk<br>John Bergeron, Co-Chair<br>Scott Borthwick<br>Selectmen's Rep |         | 2015<br>2014<br>2015<br>2013<br>2013<br>2014<br>2014<br>2014<br>2013<br>2015 |
| Capital Improve.<br>Program Committee | Steven T. Ward<br>Chip Baldwin<br>Bill Crowther<br>Robert Reagan,<br>Selectmen's Rep.   | * *     | 2013<br>2013<br>2013   |
| Recreation<br>Commission              | Beverly Chapman, Chair<br>Tammy Furman<br>Angie Blake<br>Carol Medeiros<br>Yaskara Newcomb<br>Marcia Littlefield,<br>Selectmen's Rep.   | * * * * |  |

| Office                     | Name                              |   | Term |
|----------------------------|-----------------------------------|---|------|
| Historic District          | John Bergeron, Chair              | * | 2015 |
| Committee                  | Daniel Fleetham                   | * | 2013 |
|                            | Charles Baldwin, Alt.<br>& Clerk  | * | 2013 |
|                            | Michael Roy, V. Chair & Sec.      | * | 2014 |
|                            | Andrew Mulligan                   | * | 2014 |
|                            | Kevin Schwamb, Alt.               | * | 2015 |
|                            | Scott Borthwick                   |   |      |
|                            | Selectmen's Rep.                  |   |      |
| <b>Board of Adjustment</b> | Kris Burnett                      | * | 2015 |
| 0                          | Bill Chabot                       | * | 2015 |
|                            | Jan Forbush                       | * | 2014 |
|                            | Michael Roy                       | * | 2013 |
|                            | Ed Berger, Alt.                   |   |      |
|                            | John Bergeron, Alt.               |   |      |
|                            | Scott Berry, Alt.                 |   |      |
| Museum Curators            | Daniel Fleetham, Chair            | * | 2014 |
|                            | Carol Bergeron, Sec.              | * | 2013 |
|                            | Reggie Barney, Treas.             | * | 2014 |
|                            | Edward Lary, V. Chair             | * | 2016 |
|                            | Donna Zani-Dunkerton<br>Historian | * | 2014 |
|                            | Pete Cummings                     | * | 2013 |
|                            | Patsy Carter                      | * | 2016 |
|                            | Ann Wadsworth                     | * | 2015 |
|                            | Carolyn Barney                    | * | 2015 |
|                            | Kathleen Peters                   | * | 2016 |
|                            | Scott Borthwick                   |   |      |
|                            | Selectmen's Rep.                  |   |      |

| Office        | Name               |   | Term |
|---------------|--------------------|---|------|
| Meeting House | Dave Webster       | * | 2014 |
| Preservation  | Carolyn Barney     | * | 2013 |
| Committee     | Doreen Wyman, Sec. | * | 2015 |
|               | Rob Schafer        | * | 2014 |
|               | Joe Frazier        | * | 2015 |
|               | Sadie Wells        | * | 2013 |
|               | Scott Borthwick    |   |      |
|               | Selectmen's Rep.   |   |      |

"\*" = Appointed

## Canaan Board of Selectmen Annual Report

2012 was a very productive year for the Town of Canaan.

The first thing that I would like to do is to thank all of the department heads and employees. The department heads did a very good job at staying within their budgets and holding down overtime. Each and every employee did their job very well and efficiently. Thanks a million!

As for the projects, the bridge on Back Bay Road was replaced. All construction work was done by the Highway Department with great savings for the Town. The Water and Sewer Department was up-graded with all of the customers getting new meters. The rate structure was changed to reflect a more consistent rate for large and small users. Before the change, households were subsidizing the large users by 60%. Both of these measures were suggested by DES, the NH Department of Environmental Services, because by 2014 the amount of water that goes through the processing plant will have to match the amount that is metered and all users have to be metered.

The Town did a street light survey and found that there were a lot of excess lights. Three public hearings were held and there were mailings and maps and lists explaining which lights were going to be removed. People were given an opportunity to state why they would like to keep a particular light. In two cases lights were left and in a third case, the cost was taken over by a resident. One extra light was removed after residents said it wasn't necessary.

Another fine project that was undertaken was the bell tower on the Town Meeting House. The cupola was removed from the Meeting House, lowered to the ground and completely rebuilt to the specifications of the state's historic preservation office. All of the columns that supported the cupola were removed and replaced as was the roofing under the bell and the railing around the bell. Finally, the cupola was lifted back to the top of the tower. A quality job was done and everyone is pleased with the results. A Preservation Fund was started for future restoration and repair of the Meeting House. Donations have been coming in at a very positive rate with nearly \$10,000 pledged or raised for the future and \$18,000 raised to help complete the restoration of the tower.

The Town debt is down to about \$30,000. That is a total of "Thirty Thousand Dollars" in all debt. This is something that the Board of Selectmen is very proud of. The lack of financing payments with interest has allowed a Capital Improvement Plan to be implemented. This plan and the savings that fund it means that new replacement equipment has been and will continue to be purchased "cash on delivery". There are no time payments and no interest is paid.

Now last but certainly not least is the subject of volunteers. The Select Board is very proud and grateful for the large number of volunteers that participate in Town events. As an example, an informal group of parents working with the Recreation Commission started raising funds to replace the playground equipment at Williams Field with new and safer items for all ages and abilities. The parents conducted bake sales, car washes, raffles, dinners, a shopping trip and anything that would work to raise money. One of the leaders of the group, Yaskara Newcomb went to Timken Company in Lebanon and told one of the managers what they were doing. The manager at Timken told Yaskara that she showed such enthusiasm that he knew that they had to do something to help the project and they did by contributing more than \$23,000 to the project. The benefactors of Williams Field, the Williams family had also made donations that were used to fund the project. When the playground equipment arrived, members of the Highway crew worked all day Friday to prepare the site and on Saturday joined members of the Fire Department, parents, kids and other residents in building the playground. Working long and hard on Friday and Saturday in July, they assembled and erected all of the new equipment.

Another project that the Recreation Commission did was to raise money through donations from businesses and organizations in the town and region to provide a lifeguard and swimming instruction at the Canaan Street Beach. The contributors were very generous and enough money was raised to fund the project for 2012 and 2013 with no increased cost to Town taxpayers.

The wonderful Old Home Day celebration is put on by many, many volunteers who start right after the last one to plan the next one. On December 12, 2012, for the first time, there was a Christmas in Canaan event. Stores stayed open that evening. Crafts people displayed their

work in various buildings around the village. There were horse drawn wagon rides, dog sled rides, caroling and more than 20 other events. The town was really buzzing that evening and hundreds strolled down the street sharing greetings with each other and enjoying the refreshments provided at no expense by the participants. That wonderful event was well received by everyone and there were many calls to repeat it next year. All of this was done by "volunteers". Thanks goes to Robin Dow Parker for organizing the 12/12/12 Christmas in Canaan. The Town couldn't afford to put on these wonderful events or even begin to organize them. If it wasn't for our volunteers, less would be happening.

Another volunteer effort comes from the students of Cardigan Mountain School. Cardigan Mountain sends down between 40 and 80 students and faculty twice a year to help the Town with whatever the Town needs and they can do. The students have done a great job raking leaves, cleaning the parks, putting down mulch, spreading topsoil and scraping buildings. This past spring they cleaned out the top floor of the Town Library building. Thirty students formed a chain to pass down three truck loads of junk hand to hand down three flights of stairs. The boys worked well together and did a great job.

Nearly seventy people donate their time every month to serve on Town boards, commissions and committees without pay. They prepare for our elections, plan our recreation, preserve our past, safeguard our future, and manage our money, library and cemeteries. They are critical to our town and often are overlooked for thanks.

There is no way to account for, let alone compensate for the tremendous number of hours and tireless effort that volunteers put in for the good of Canaan.

The Select Board appreciates this effort very much and says "Thanks a thousand times over" for your efforts that make Canaan a wonderful town to live in.

Robert Reagan, Chairman Scott Borthwick Marcia Littlefield Canaan Board of Selectmen

## **Town Administrator**

#### The Budget

The proposed **budget for 2013 is about \$98,000 higher than the 2012 budget**. The Goal of the Selectmen and all employees is keep the tax rate the same. Fortunately, we will be able to <u>pay for the increased costs with</u> <u>existing revenue without increasing the town tax rate</u>.

#### Costs

There are increases in costs that are mandatory by contract and law:

- Insurance increases \$20,000
- Mandatory State Retirement Contribution \$15,000
- Dispatch \$3,000

There are cost **increases that are necessary** but not mandatory:

- Replacement of Equipment \$23,000
- Tools \$5,000
- Waste hauling \$3,000
- Assessing \$5,000

There are **increases that expand highway construction and paving** to assure or paved roads don't break up and fix some of our worst spring mud holes.

- 50% more paving \$30,000
- 50% more rebuilding of dirt roads \$22,000

There are payroll costs that include a 1.7% cost of living adjustment.

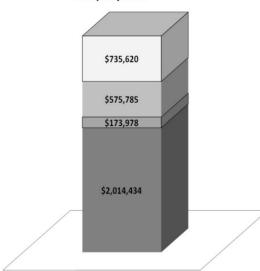
- Payroll 1.7% Cost of Living \$18,000
- Replacement of employees \$9,000

#### There are Cost Savings as well


- Elections \$5,000
- Data processing \$11,000
- Fire equipment & vehicle repair \$11,000
- Welfare \$4,000
- Other savings \$28,000

#### 2012 Actual Revenue

- Other Non-Prop. Tax Revenue
- Motor Vehicle
- Meals & Rooms
- Property Taxes



2013 Budgeted Revenue
Property Tax
Meals & Rooms
Motor Vehicle
Other Non-Prop. Tax Revenue



## BUDGETShaveREVENUEandEXPENSE

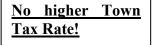
The total expense for 2013 is \$3,447,933. This total is 1.5% higher for 50% more work on dirt roads and 50% more paving and 1.5% higher to cover inflation.

We need revenue totaling \$3,447,933 to avoid a tax hike.

2012 – Our total income in 2012 was <u>\$3,499,817</u>. This was \$169,980 more than we spent.

### It's more than we need in 2013.

We have new home and other building construction that adds \$10,000 in new tax revenue. This new revenue and the existing 2012 revenue is more than enough to balance the budget.



#### Review of 2012

#### Cooperation

The level of cooperation between Departments is astounding. Employees from Fire, Police, Highway, and Transfer Station have voluntarily cross-trained on their own time to serve one or more other Departments. Departments are closely coordinating activities with each other and provide crucial support services. Many employees work as volunteers for community events. Departments like Recreation raise more than half of the total cost of the programs.

#### Commendation

Members of the Fire Department, Police Department, FAST Squad and Transfer Station were honored by Assistant Chief James Collins of MassPort Fire Rescue. They received a commendation for professionalism, compassion and interagency cooperation during a complicated vehicle extrication in Grafton in March.

#### **Police Department**

Crimes against persons increased by 23% and against property by 37% and prosecutions increased 50% and the Department still managed to stay within its budget and continue to up-grade its computers, communications and information systems and replaced two officers with new, well trained officers.

#### Communications

Sharon Duffy has worked diligently over the past two years to master the art of building web sites using Dreamweaver software. Canaan now has one of the most comprehensive and attractive websites in New Hampshire rivaling large cities. There are more than 38 separate pages with multiple tabs and 3,000 links that encompass not only every Town department and committee but many of our community organizations and businesses. Your business or organization can be added to the site through a link by contacting Sharon. The website came on line in the fall of 2011. By May of

2012, 414 different users, most from Canaan, were visiting the site on a weekly basis. At that point, 72% were new users. These users represented about a third of Canaan households. Since July of last year, there have been more than 15,000 visits looking at 35,000 pages; many on a weekly basis. In October, we launched the flash email system and after a few glitches by me, the system has been sending email notices to more than 700 households: about 50% of all homes. Sharon accomplishes all of this in less than 10 hours a week and her work is extraordinarily professional. We owe her our thanks. Visit www.canaannh.org.

#### Highway

The highway department completed the replacement of the Back Bay Bridge, built two new salt sheds to avoid waste of salt and sand, paved a full mile, rebuilt a half mile of dirt road, purchased a new backhoe and a used bulldozer and replaced a road crew member.

#### **Government Buildings**

A new elevator was installed at the Senior Center bringing us into state compliance and a town wide Department of Labor audit resulted in a complete update of town buildings and a revitalized safety committee for compliance on health and safety issues.

#### **Town Mechanic**

The town replaced the town mechanic after Larry Brabant retired and implemented a new, in-house diagnostic system to identify and fix equipment locally.

#### **Meeting House Preservation Committee**

The Committee organized a fund-raising drive raising more than \$12,000 during 2012 adding to the \$10,000 raised in 2010 and 2011. The Committee was very involved with completing the restoration of the tower.

#### **General Government**

The computer system and telephone system continues to be up-graded. A new generator was authorized for the Library and Town Office. I am working on a health care cost program for all of the employers and employees of the Upper Valley to bargain for health care cost containment. Eighteen towns and schools have agreed to work to create the program.

#### **Transfer Station**

The new hauling system reduced our trash trucking costs by \$13,000. More than 1,500 new stickers were distributed with a tighter control system to prevent illegal dumping. We now have two certified people to operate a Household Hazardous Waste center at Canaan and hope to start the program this summer.

#### **Fire Department**

A new command vehicle was acquired. Training of firefighters increased. A new Level I fire fighter was certified. Radio communications was up-graded to come into compliance with the FCC.

#### **Human Services**

The number of people requesting welfare assistance increased by about 4% but the amount of assistance provided dropped about 20%. Assistance repayments were made totaling more than \$10,000 in cash and services.

#### Planning, Zoning, Conservation, Building Inspections, Historic District and Junk Yards

Building permits were up this year including several new water and sewer connections in the Village. Two significant sub-division violations are being addressed through enforcement and cooperative management. Six illegal junk yards are voluntarily cleaning up rather than face criminal and civil fines.

#### Library

Technology resources including e-books, audio books and magazines flourished at the Library this year. A user survey led to a new long term library plan.

#### Water & Sewer

During 2012 the new water and sewer rates went into effect and we have a balanced budget that is generating funds to repair and replace equipment. New meters were installed in 2012 and all accounts are now metered. Many of our largest users has made changes to their systems and are now using 20% less water which also reduces our revenue by about 5%. A new Chief Operator with formal training and many years of experience took over management of the system as of January, 2013. A thorough review of the entire water and system has been done and a number of operational and facility changes will be made during the coming year. All of these changes can be made within the existing budget.

#### **Town Clerk**

A grant for preservation of critical town records was received. More than 1,800 voters turned out for the November elections and 2012 set a record for newly registered voters.

#### Cemeteries

A new 6 year program to manage and remove dying trees was started this year. Labor costs were reduced and the manpower was shifted to assist other departments.

#### Recreation

Recreation had a great year. For the first time in many years, the town beach at Canaan Lake was supervised by lifeguards and swimming instruction was offered. A new playground that exceeded everyone's expectations was completed and was very busy right through the first snow storm. Thanks to Timken Family Foundation and the many parents and volunteers that raised the money and built the playground. The number and types of community recreation events increased significantly.

#### Mike Samson Office 603-523-4501 ext. 5 / cell 707-9349



## **Town Finances**

| Town of Canaan | Adopted By Budget Committee January 9, 2013 |
|----------------|---|
|----------------|---|

|                  | _                            |           |           |         |           |           |           |           |
|------------------|------------------------------|-----------|-----------|---------|-----------|-----------|-----------|-----------|
|                  |                              | 2012      | 2012      | 2012    | 2012      | 2013      | 2013      | 2013      |
|                  |                              | Operating | YTD       | Encum-  | Balance   | Dept.     | Selectmen | Budget    |
| Account Number   | Account Description          | Budget    | Exp.      | brances | Remaining | Budget    | Budget    | Committee |
| 01-4130.10-110   | EX Administrative Support    | 1.00      | 250.63    | 00.0    | -249.63   | 4,000.00  | 4,000.00  | 4,000.00  |
| 01-4130.10-130   | EX Selectmen Salary          | 6,000.000 | 00'000'6  | 0.00    | 00.00     | 9,000.00  | 9,000.00  | 9,000.00  |
| 01-4130.10-225   | EX FICA/Medicare             | 689.00    | 707.85    | 00.00   | -18.85    | 995.00    | 995.00    | 995.00    |
| 01-4130.10-550   | EX Printing                  | 1.00      | 00.00     | 00.00   | 1.00      | 1.00      | 1.00      | 1.00      |
| 01-4130.10-560   | EX Dues & Subscriptions      | 100.00    | 00.00     | 00.00   | 100.00    | 100.00    | 100.00    | 100.00    |
| 01-4130.10-690   | EX Miscellaneous             | 500.00    | 133.43    | 00.00   | 366.57    | 500.00    | 500.00    | 500.00    |
|                  |                              | 10,291.00 | 10,091.91 | 0.00    | 199.09    | 14,596.00 | 14,596.00 | 14,596.00 |
| 01-4130.20-110   | TA Town Administrator Salarv | 53,045.00 | 53,045.20 | 00.0    | -0.20     | 59,226.00 | 59,226.00 | 59,226.00 |
| 01-4130.20-225   | TA FICA/Medi                 | 4,060.00  | 4,414.81  | 0.00    | -354.81   | 4,531.00  | 4,531.00  | 4,531.00  |
| 01-4130.20-230   | TA NH Retirement System      | 4,670.00  | 4,667.52  | 00.0    | 2.48      | 1.00      | 1.00      | 1.00      |
| 01-4130.20-240   | TA Training and Seminars     | 200.00    | 1 70.00   | 0.00    | 30.00     | 200.00    | 200.00    | 200.00    |
| 01-4130.20-560   | TA Dues & Subscriptions      | 1 75.00   | 1 00.00   | 00.00   | 75.00     | 175.00    | 175.00    | 175.00    |
|                  |                              | 62,150.00 | 62,397.53 | 00.0    | -247.53   | 64,133.00 | 64,133.00 | 64,133.00 |
| 01 1120 20 120   | MTC Town Moderator's Coloni  | E 20 00   | 520.00    |         |           | 540.00    | 540.00    | EAD OD    |
| 01 120.30-130    |                              | 00.060    |           | 0.00    | 0.00      | 04.00     | 00.040    | 10.00     |
| 01 -4 130.30-225 |                              | 41.00     | 00,000,0  | 0.00    | C4-0      | 42.00     | 42.00     | 42.00     |
| 01-4130.30-550   | MIG Iown Report Printing     | 2,200.00  | 2,200.00  | 0.00    | 000       | 2,400.00  | 2,400.00  | 2,400.00  |
| 01-4130.30-690   | MTG Miscellaneous            | 1.00      |           |         |           | 1.00      | 1.00      | 1.00      |
|                  |                              | 2,772.00  | 2,770.55  | 0.00    | 1.45      | 2,983.00  | 2,983.00  | 2,983.00  |
| 01-4140.10-120   | TC/TX Assistant TC/TX        | 7,725.00  | 7,116.14  | 00.0    | 608.86    | 7,791.00  | 7,791.00  | 7,791.00  |
| 01-4140.10-130   | TC/TX Collector Salary       | 43,155.00 | 43,154.80 | 0.00    | 0.20      | 43,889.00 | 43,889.00 | 43,889.00 |
| 01-4140.10-225   | TC/TX FICA/Medicare          | 3,895.00  | 3,825.61  | 00.00   | 69.39     | 3,954.00  | 3,954.00  | 3,954.00  |
| 01-4140.10-230   | TC/TX NH Retirement          | 3,798.00  | 3,797.56  | 00.00   | 0.44      | 4,295.00  | 4,295.00  | 4,295.00  |
| 01-4140.10-390   | TC/TX Mortgage Search        | 2,000.00  | 1,820.00  | 00.0    | 180.00    | 2,000.00  | 2,000.00  | 2,000.00  |
| 01-4140.10-391   | TC/TX Training & Education   | 1,000.00  | 814.00    | 00.0    | 186.00    | 1,000.00  | 1,000.00  | 1,000.00  |
| 01-4140.10-400   | TC/TX Dog License Expense    | 2,200.00  | 2,134.23  | 0.00    | 65.77     | 2,200.00  | 2,200.00  | 2,200.00  |
| 01-4140.10-410   | TC/TX Interware Fees         | 1,000.00  | 846.85    | 0.00    | 153.15    | 1,950.00  | 1,950.00  | 1,950.00  |
| 01-4140.10-560   | TC/TX Dues & Subscriptions   | 250.00    | 100.00    | 0.00    | 150.00    | 250.00    | 250.00    | 250.00    |
| 01-4140.10-620   | TC/TX Office Supplies        | 500.00    | 408.20    | 0.00    | 91.80     | 500.00    | 500.00    | 500.00    |
| 01-4140.10-625   | TC/TX Postage                | 4,000.00  | 4,259.24  | 00.00   | -259.24   | 4,000.00  | 4,000.00  | 4,000.00  |
| 01-4140.10-630   | TC/TX Software Support       | 5,500.00  | 5,641.00  | 00.00   | -141.00   | 6,000.00  | 6,000.00  | 6,000.00  |
| 01-4140.10-740   | TC/TX Equipment              | 1.00      | 00.00     | 00.00   | 1.00      | 1.00      | 1.00      | 1.00      |
| 01-4140.10-820   | TC/TX Marriage/Copy/Vitals   | 1,700.00  | 2,069.00  | 00.0    | -369.00   | 2,000.00  | 2,000.00  | 2,000.00  |
|                  |                              | 76,724.00 | 75,986.63 | 0.00    | 737.37    | 79,830.00 | 79,830.00 | 79,830.00 |

# Town of Canaan Adopted By Budget Committee January 9, 2013

|                |                                 | 2012      | 2012      | 2012    | 2012      | 2013      | 2013      | 2013      |
|----------------|---------------------------------|-----------|-----------|---------|-----------|-----------|-----------|-----------|
|                |                                 | Operating | YTD       | Encum-  | Balance   | Dept.     | Selectmen | Budget    |
| Account Number | Account Description             | Budget    | Exp.      | brances | Remaining | Budget    | Budget    | Committee |
| 01-4140.20-620 | FI Printing & Supplies          | 00.000.9  | 4.699.80  | 00.00   | 1.300.20  | 2.500.00  | 2.500.00  | 2.500.00  |
| 01-4140.20-690 | EL Meals & Services             | 800.00    | 564.39    | 00.0    | 235.61    | 250.00    | 250.00    | 250.00    |
| 01-4140.30-550 | EL Election Advertising         | 600.009   | 49.11     | 00.00   | 550.89    | 200.00    | 200.00    | 200.00    |
|                | 3                               | 7,400.00  | 5,313.30  | 0.00    | 2,086.70  | 2,950.00  | 2,950.00  | 2,950.00  |
|                |                                 |           |           |         |           |           |           |           |
| 01-4150.10-110 | FA Bookkeeper Salary            | 45,899.00 | 45,993.12 | 0.00    | -94.12    | 46,674.00 | 46,674.00 | 46,674.00 |
| 01-4150.10-225 | FA Bookkeeper FICA/Medicare     | 3,512.00  | 3,518.68  | 00.0    | -6.68     | 3,571.00  | 3,571.00  | 3,571.00  |
| 01-4150.10-240 | FA Bookkeeper Training          | 1,000.00  | 398.00    | 00.0    | 602.00    | 1,000.00  | 1,000.00  | 1,000.00  |
| 01-4150.10-301 | FA Auditing Services            | 21,000.00 | 18,500.00 | 0.00    | 2,500.00  | 20,000.00 | 20,000.00 | 20,000.00 |
| 01-4150.10-560 | FA Dues & Subscriptions         | 50.00     | 40.00     | 00.00   | 10.00     | 50.00     | 50.00     | 50.00     |
| 01-4150.10-630 | FA Service Contracts            | 4,924.00  | 4,579.32  | 00.0    | 344.68    | 5,000.00  | 5,000.00  | 5,000.00  |
|                |                                 | 76,385.00 | 73,029.12 | 0.00    | 3,355.88  | 76,295.00 | 76,295.00 | 76,295.00 |
|                |                                 |           |           |         |           |           |           |           |
| 01-4150.20-110 | Budget Committee Admin. Support | 1,060.00  | 143.19    | 0.00    | 916.81    | 1 ,060.00 | 1,060.00  | 1,060.00  |
| 01-4150.20-225 | Budget Committee FICA/Medi      | 81.00     | 10.96     | 00.00   | 70.04     | 81.00     | 81.00     | 81.00     |
| 01-4150.20-690 | Budget Committee                | 100.00    | 352.96    | 00.00   | -252.96   | 150.00    | 150.00    | 150.00    |
|                |                                 | 1,241.00  | 507.11    | 0.00    | 733.89    | 1,291.00  | 1,291.00  | 1,291.00  |
|                |                                 |           |           |         |           |           |           |           |
| 01-4150.30-110 | AS Info Coordinator Salary      | 39,785.00 | 39,884.32 | 00.0    | 39,785.00 | 40,446.00 | 40,446.00 | 40,446.00 |
| 01-4150.30-225 | AS FICA / Medicare              | 3,044.00  | 3,051.27  | 0.00    | -7.27     | 3,095.00  | 3,095.00  | 3,095.00  |
| 01-4150.30-230 | AS NH Retirement                | 3,502.00  | 3,509.72  | 0.00    | -7.72     | 3,958.00  | 3,958.00  | 3,958.00  |
| 01-4150.30-313 | AS Tax Mapping                  | 3,500.00  | 2,600.00  | 0.00    | 900.00    | 2,600.00  |           | 2,600.00  |
| 01-4150.30-330 | AS Software Support             | 3,750.00  | 2,615.00  | 0.00    | 1,135.00  | 3,750.00  |           | 3,750.00  |
| 01-4150.30-390 | AS Contract Appraiser           | 40,000.00 | 40,680.50 | 00.0    | -680.50   | 45,000.00 | 45,000.00 | 45,000.00 |
| 01-4150.30-560 | AS Assessing                    | 20.00     | 20.00     | 00.0    | 00.00     | 20.00     | 20.00     | 20.00     |
|                |                                 | 93,601.00 | 92,360.81 | 00.0    | 1,240.19  | 98,869.00 | 98,869.00 | 98,869.00 |
|                |                                 |           |           |         |           |           |           |           |
| 01-4150.50-120 | TR Assistant Treasurer          | 584.00    | 584.00    | 00.0    | 00.00     | 594.00    | 594.00    | 594.00    |
| 01-4150.50-130 | TR Treasurer Salary             | 4,775.00  | 4,775.00  | 0.00    | 0.00      | 4,857.00  | 4,857.00  | 4,857.00  |
| 01-4150.50-225 | TR FICA/Medicare                | 410.00    | 409.96    | 0.00    | 0.04      | 417.00    | 417.00    | 417.00    |
| 01-4150.50-620 | TR Office Supplies              | 250.00    | 350.32    | 0.00    | -100.32   | 250.00    | 250.00    | 250.00    |
|                |                                 | 6,019.00  | 6,119.28  | 0.00    | -100.28   | 6,118.00  | 6,118.00  | 6,118.00  |

# Town of Canaan Adopted By Budget Committee January 9, 2013

|                |                                 | 2012       | 2012       | 2012    | 2012      | 2013       | 2013       | 2013       |
|----------------|---------------------------------|------------|------------|---------|-----------|------------|------------|------------|
|                |                                 | Operating  | YTD        | Encum-  | Balance   | Dept.      | Selectmen  | Budget     |
| Account Number | Account Description             | Budget     | Exp.       | brances | Remaining | Budget     | Budget     | Committee  |
| 01-4150.55-130 | TRTF Salary                     | 567.00     | 567.00     | 00.00   | 00.00     | 577.00     | 577.00     | 577.00     |
| 01-4150.55-225 | TRTF FICA / Medicare            | 43.00      | 43.37      | 0.00    | -0.37     | 45.00      | 45.00      | 45.00      |
| 01-4150.55-225 | TRTF Legal                      | 1.00       | 00.0       | 0.00    | 1.00      | 1.00       | 1.00       | 1.00       |
|                |                                 | 611.00     | 610.37     | 0.00    | 0.63      | 623.00     | 623.00     | 623.00     |
| 01-4150.60-330 | DP Software, Hardware & Support | 19,383.00  | 14,544.95  | 0.00    | 4,838.05  | 19,383.00  | 19,383.00  | 19,383.00  |
|                | DP Salary                       | 3,978.00   | 6,415.66   |         | -2,437.66 | 6,086.00   | 6,086.00   | 6,086.00   |
|                | DP FICA                         | 305.00     | 490.82     |         | -185.82   | 466.00     | 466.00     | 466.00     |
| 01-4150.60-740 | DP Hardware Upgrades &          | 13,900.00  | 8,309.47   |         | 5,590.53  | 1.00       | 1.00       | 1.00       |
|                |                                 | 37,566.00  | 29,760.90  | 0.00    | 7,805.10  | 25,936.00  | 25,936.00  | 25,936.00  |
|                |                                 |            |            |         |           |            |            |            |
| 01-4153.10-320 | LE Town Attorney                | 10,000.00  | 10,265.03  | 0.00    | -265.03   | 10,000.00  | 10,000.00  | 10,000.00  |
| 01-4153.10-560 | LE NHMA Dues                    | 2,600.00   | 2,757.15   | 0.00    | -157.15   | 2,900.00   |            | 2,900.00   |
| 01-4153.10-690 | LE Grafton Cty Prosecutor Exp   | 23,519.00  | 23,519.00  | 0.00    | 0.00      | 21,541.00  |            | 21,541.00  |
|                |                                 | 36,119.00  | 36,541.18  | 0.00    | -422.18   | 34,441.00  | 34,441.00  | 34,441.00  |
| 01-4155 10-210 | DA Health Insurance             | 328 541 00 | 305 379 79 | 00.00   | 23 161 21 | 342 634 00 | 342 634 00 | 342 634 00 |
| 01-4155.10-220 | PA Life Insurance               | 3,000.00   | 1,914.85   | 0.00    | 1,085.15  | 2,500.00   |            | 2,500.00   |
| 01-4155.10-250 | PA Unemployment                 | 16,694.00  | 16,710.00  | 0.00    | -16.00    | 17,073.00  | 17,073.00  | 17,073.00  |
| 01-4155.10-260 | PA Worker's Compensation        | 27,088.00  | 20,316.00  | 0.00    | 6,772.00  | 29,255.00  | 29,255.00  | 29,255.00  |
| 01-4155.10-390 | PA Drug Testing Contract        | 500.00     | 597.14     | 0.00    | -97.14    | 500.00     | 500.00     | 500.00     |
| 01-4155.10-690 | PA Health & Safety              | 2,500.00   | 1,910.94   | 0.00    | 589.06    | 2,500.00   | 2,500.00   | 2,500.00   |
|                |                                 | 378,323.00 | 346,828.72 | 0.00    | 31,494.28 | 394,462.00 | 394,462.00 | 394,462.00 |
|                |                                 |            |            |         |           |            |            |            |
| 01-4191.10-110 | PB Administrative Support       | 1.00       | 0.00       | 0.00    | 1.00      | 1.00       | 1.00       | 1.00       |
| 01-4191.10-320 | PB Legal Fees                   | 1.00       | 00.0       | 0.00    | 1.00      | 00.1       | 1.00       | 1.00       |
| 01-4191.10-550 | PB Printing                     | 0.0        | 0.00       | 0.00    | 1.00      | 1.00       | 1.00       | 1.00       |
| 01-4191.10-625 | PB Postage                      | 400.00     | 298.68     | 0.00    | 101.32    | 400.00     | 400.00     | 400.00     |
| 01-4191.10-670 | PB Books & Publications         | 100.00     | 16.00      | 0.00    | 84.00     | 100.00     | 100.00     | 100.00     |
| 01-4191.10-690 | PB Miscellaneous                | 200.00     | 00.00      | 0.00    | 200.00    | 200.00     | 200.00     | 200.00     |
| 01-4191.11-560 | PB UVLSRPC                      | 1.00       | 00.00      | 0.00    | 1.00      | 1.00       | 1.00       | 1.00       |
| 01-4191.30-830 | PB Advertising                  | 400.00     | 552.96     | 0.00    | -152.96   | 600.00     | 600.009    | 600.00     |
|                |                                 | 1,104.00   | 867.64     | 0.00    | 236.36    | 1,304.00   | 1,304.00   | 1,304.00   |
| 01 1101 10 110 |                                 | 0 762 00   | 7 1 25 0 2 |         | 1 414 00  | 0 440 00   |            | 0 440 00   |
| 01-4194.10-110 |                                 | 00.2C1,0   | 7, 133.42  | 0.00    | 1,010.00  | 9,449.00   | 7,444.00   | 9,449.00   |
| 01-4194.10-110 | GB Salary P I                   | 00.1       | 2,387.64   |         | -2,380.64 | 1.00       | 1.00       | 1.00       |

| Town of Canaan | Adopted By Budget Committee January 9, 2013 |
|----------------|---|
|----------------|---|

|                |                                  | 2012      | 2012       | 2012      | 2012       | 2013      | 2013      | 2013      |
|----------------|----------------------------------|-----------|------------|-----------|------------|-----------|-----------|-----------|
|                |                                  | Operating | YTD        | Encum-    | Balance    | Dept.     | Selectmen | Budget    |
| Account Number | Account Description              | Budget    | Exp.       | brances   | Remaining  | Budget    | Budget    | Committee |
| 01-4194.10-225 | GB FICA/MEDI                     | 670.00    | 1,102.81   | 0.00      | -432.81    | 723.00    | 723.00    | 723.00    |
| 01-4194.10-230 | GB Retirement                    | 771.00    | 627.95     | 00.00     | 143.05     | 1 ,018.00 | 1,018.00  | 1 ,018.00 |
| 01-4194.10-410 | GB Electricity                   | 4,280.00  | 3,918.95   | 00.0      | 361.05     | 4,280.00  | 4,280.00  | 4,280.00  |
| 01-4194.10-411 | GB Heating Oil & Gas             | 7,800.00  | 6,440.90   | 00.0      | 1,359.10   | 7,800.00  | 7,800.00  | 7,800.00  |
| 01-4194.10-412 | GB Water & Sewer                 | 3,200.00  | 3,806.22   | 00.00     | -606.22    | 3,700.00  | 3,700.00  | 3,700.00  |
| 01-4194.10-415 | GB Fuel/(moved from Rec Dept)    | 00.009    | 357.02     |           |            | 600.009   | 600.009   | 600.00    |
| 01-4194.10-430 | GB Repairs & Maintenance         | 42,000.00 | 66,932.29  | 10,272.00 | -35,204.29 | 42,000.00 | 42,000.00 | 42,000.00 |
| 01-4194.10-640 | GB Custodial Supplies            | 750.00    | 507.00     | 0.00      | 243.00     | 750.00    | 750.00    | 750.00    |
| 01-4194.10-650 | GB State Inspections             | 2,250.00  | 728.00     | 00.00     | 1,522.00   | 2,250.00  | 2,250.00  | 2,250.00  |
| 01-4194.10-660 | <b>GB</b> Preventive Maintenance | 750.00    | 11,452.50  | 00.0      | -10,702.50 | 750.00    | 750.00    | 750.00    |
|                |                                  | 71,824.00 | 105,397.20 | 10,272.00 | -43,845.20 | 73,321.00 | 73,321.00 | 73,321.00 |
|                |                                  |           |            |           |            |           |           |           |
| 01-4195.10-110 | CM Salary FT                     | 8,752.00  | 5,671.71   | 00.00     | 3,080.29   | 6,299.00  | 6,299.00  | 6,299.00  |
| 01-4195.10-120 | CM Salary PT                     | 12,605.00 | 12,277.56  | 00.00     | 327.44     | 12,820.00 | 12,820.00 | 12,820.00 |
| 01-4195.10-225 | CM FICA/Medicare                 | 1,634.00  | 1,362.27   | 0.00      | 271.73     | 1,463.00  | 1,463.00  | 1,463.00  |
| 01-4195.10-230 | CM NH Retirement                 | 771.00    | 499.10     | 00.0      | 271.90     | 679.00    | 679.00    | 679.00    |
| 01-4195.10-390 | CM Contracted Services           | 4,925.00  | 4,450.00   | 00.0      | 475.00     | 5,000.00  | 5,000.00  | 5,000.00  |
| 01-4195.10-415 | CM Fuel                          | 1,000.00  | 1,136.75   | 00.0      | -136.75    | 1,000.00  | 1,000.00  | 1 ,000.00 |
| 01-4195.10-610 | CM Supplies                      | 1,500.00  | 849.72     | 00.0      | 650.28     | 1,500.00  | 1,500.00  | 1,500.00  |
| 01-4195.10-740 | CM Equipment                     | 1.00      | 00.00      | 00.0      | 1.00       | 3,000.00  | 3,000.00  | 3,000.00  |
| 01-4195.10-830 | CM Advertising & Notices         | 80.00     | 81.76      | 00.0      | -1.76      | 80.00     | 80.00     | 80.00     |
|                |                                  | 31,268.00 | 26,328.87  | 00.0      | 4,939.13   | 31,841.00 | 31,841.00 | 31,841.00 |
|                |                                  |           |            |           |            |           |           |           |
| 01-4196.10-520 | INS Property & Liability         | 31,284.00 | 34,866.00  | 0.00      | -3,582.00  | 37,307.00 | 37,307.00 | 37,307.00 |
|                |                                  | 31,284.00 | 34,866.00  | 0.00      | -3,582.00  | 37,307.00 | 37,307.00 | 37,307.00 |
| 01-4199.10-341 | GG Telephone & FAX               | 20,500.00 | 21,154.72  | 00.00     | -654.72    | 21,000.00 | 21,000.00 | 21,000.00 |
| 01-4199.10-550 | GG Printing & Publishing         | 1,000.00  | 289.73     | 0.00      | 710.27     | 1,000.00  | 1,000.00  | 1,000.00  |
| 01-4199.10-620 | GG Office Supplies               | 6,000.00  | 10,829.51  | 00.0      | -4,829.51  | 6,000.00  | 6,000.00  | 6,000.00  |
| 01-4199.10-625 | GG Postage                       | 5,000.00  | 3,234.88   | 00.0      | 1,765.12   | 6,500.00  | 6,500.00  | 6,500.00  |
| 01-4199.10-670 | GG Books & Periodicals           | 50.00     | 0.00       | 0.00      | 50.00      | 50.00     | 50.00     | 50.00     |
| 01-4199.10-691 | GG Office Equipment              | 200.00    | 794.97     | 0.00      | -594.97    | 200.00    | 200.00    | 200.00    |
| 01-4199.10-802 | GG Mileage Reimbursement         | 600.009   | 743.61     | 0.00      | -143.61    | 800.00    | 800.00    | 800.00    |
| 01-4199.10-820 | GG Recording Fees                | 1,000.00  | 967.42     | 0.00      | 32.58      | 1,000.00  | 1,000.00  | 1,000.00  |
| 01-4199.10-830 | GG Advertising/Notices           | 1,500.00  | 4,793.56   | 00.00     | -3,293.56  | 1,500.00  | 1,500.00  | 1,500.00  |
| 01-4199.11-225 | GG FICA/Medicare                 | 00.06     | 89.27      | 0.00      | 0.73       | 91.00     |           | 91.00     |
| 01-4199.11-390 | GG Historian Services            | 1,167.00  | 1,167.00   | 0.00      | 0.00       | 1,187.00  | 1,187.00  | 1,187.00  |

Town of Canaan Adopted By Budget Committee January 9, 2013

|                |                            | 2012       | 2012       | 2012     | 2012      | 2013       | 2013       | 2013       |
|----------------|----------------------------|------------|------------|----------|-----------|------------|------------|------------|
|                |                            | Operating  | ATD        | Encum-   | Balance   | Dept.      | Selectmen  | Budget     |
| Account Number | Account Description        | Budget     | Exp.       | brances  | Remaining | Budget     | Budget     | Committee  |
|                |                            | 37,107.00  | 44,064.67  | 0.00     | -6,957.67 | 39,328.00  | 39,328.00  | 39,328.00  |
|                |                            |            | 010 00L 11 | 0        |           | 040 011 00 |            | 010 011 00 |
| 01-4210.10-110 | PD Salaries FI             | 208,000.00 | 210,235.66 | 0.00     | 99.027    | 00.614,212 | 00.679,212 | 00.614,212 |
| 01-4210.10-115 | PD FTOncall Salary         | 5,500.00   | 5,414.50   | 0.00     | 85.50     | 5,500.00   | 5,500.00   | 5,500.00   |
| 01-4210.10-120 | PD Salaries PT             | 72,000.00  | 77,074.40  | 0.00     | -5,074.40 | 72,000.00  | 72,000.00  | 72,000.00  |
| 01-4210.10-130 | PD Police Chief Salary     | 60,770.00  | 60,869.80  | 00.0     | -99.80    | 61,804.00  | 61,804.00  | 61,804.00  |
| 01-4210.10-140 | PD Overtime                | 17,605.00  | 19,611.24  | 0.00     | -2,006.24 | 17,605.00  | 17,605.00  | 17,605.00  |
| 01-4210.10-225 | PD FICA/Medicare           | 10,000.00  | 10,213.06  | 0.00     | -213.06   | 10,919.00  | 10,919.00  | 10,919.00  |
| 01-4210.10-230 | PD NH Retirement           | 58,300.00  | 58,990.33  | 00.0     | -690.33   | 68,015.00  | 68,015.00  | 68,015.00  |
| 01-4210.10-330 | PD Software Support        | 8,000.00   | 10,691.65  | 00.00    | -2,691.65 | 5,000.00   | 5,000.00   | 5,000.00   |
| 01-4210.10-410 | PD Electricity             | 6,100.00   | 5,872.93   | 0.00     | 227.07    | 6,100.00   | 6,100.00   | 6,100.00   |
| 01-4210.10-411 | PD Heating Oil & Gas       | 2,700.00   | 00.00      | 0.00     | 2,700.00  | 2,700.00   | 2,700.00   | 2,700.00   |
| 01-4210.10-412 | PD Water & Sewer           | 500.00     | 529.99     | 0.00     | -29.99    | 500.00     | 500.00     | 500.00     |
| 01-4210.10-415 | PD Fuel                    | 22,700.00  | 18,853.13  | 0.00     | 3,846.87  | 22,700.00  | 22,700.00  | 22,700.00  |
| 01-4210.10-560 | PD Dues & Subscriptions    | 1,500.00   | 664.76     | 0.00     | 835.24    | 1,500.00   | 1,500.00   | 1,500.00   |
| 01-4210.10-680 | PD Departmental Supplies   | 3,000.00   | 2,194.83   | 00.0     | 805.17    | 3,000.00   | 3,000.00   | 3,000.00   |
| 01-4210.10-690 | PD Misc                    | 5,000.00   | 00.00      | 0.00     | 5,000.00  | 5,000.00   | 5,000.00   | 5,000.00   |
| 01-4210.10-740 | PD Equipment               | 10,900.00  | 10,564.07  | 0.00     | 335.93    | 18,000.00  | 18,000.00  | 18,000.00  |
| 01-4210.10-750 | PD Uniforms                | 6,500.00   | 4,814.27   | 00.0     | 1,685.73  | 6,500.00   | 6,500.00   | 6,500.00   |
| 01-4210.10-760 | PD Radar & Radio           | 2,000.00   | 876.97     | 3,500.00 | -2,376.97 | 2,000.00   | 2,000.00   | 2,000.00   |
| 01-4210.40-390 | PD Training                | 5,000.00   | 1,706.58   | 00.0     | 3,293.42  | 5,000.00   | 5,000.00   | 5,000.00   |
|                |                            | 506,075.00 | 499,178.17 | 3,500.00 | 3,396.83  | 526,818.00 | 526,818.00 | 526,818.00 |
|                |                            |            |            |          |           |            |            |            |
| 01-4215.10-390 | AM Contracted Ambulance    | 55,000.00  | 55,000.00  | 0.00     | 0.00      | 57,500.00  | 57,500.00  | 57,500.00  |
| 01-4220.10-120 | FD Salaries PT             | 36,000.00  | 36.671.18  | 0.00     | -671.18   | 36.612.00  | 36,612.00  | 36.612.00  |
| 01-4220.10-225 | FD FICA/Medicare           | 2,754.00   | 2,775.11   | 0.00     | -21.11    | 2,801.00   | 2,801.00   | 2,801.00   |
| 01-4220.10-410 | FD Electricity             | 1,600.00   | 1,687.72   | 0.00     | -87.72    | 1,600.00   | 1,600.00   | 1,600.00   |
| 01-4220.10-411 | FD Heating Oil & Gas       | 3,400.00   | 5,914.88   | 0.00     | -2,514.88 | 3,400.00   | 3,400.00   | 3,400.00   |
| 01-4220.10-412 | FD Water & Sewer           | 5,600.00   | 283.22     | 00.00    | 5,316.78  | 5,600.00   | 5,600.00   | 5,600.00   |
| 01-4220.10-415 | FD Fuel                    | 4,000.00   | 3,230.41   | 0.00     | 769.59    | 4,000.00   | 4,000.00   | 4,000.00   |
| 01-4220.10-430 | FD Equip Maint &           | 13,000.00  | 5,872.55   | 7,200.00 | -72.55    | 13,000.00  | 13,000.00  | 13,000.00  |
| 01-4220.10-431 | FD Vehicle Maint & Repairs | 7,500.00   | 887.20     | 750.00   | 5,862.80  | 6,500.00   | 6,500.00   | 6,500.00   |
| 01-4220.10-560 | FD Dues & Subscriptions    | 1,400.00   | 275.00     | 0.00     | 1,125.00  | 1,400.00   | 1,400.00   | 1,400.00   |
| 01-4220.10-680 | FD Departmental Supplies   | 1,500.00   | 2,138.47   | 0.00     | -638.47   | 1,500.00   | 1,500.00   | 1,500.00   |
| 01-4220-10-690 | FD Misc                    | 1,000.00   | 1,000.00   | 0.00     | 00.00     | 1,000.00   | 1,000.00   | 1,000.00   |
| 01-4220.10-740 | FD Equipment               | 17,900.00  | 2,800.17   | 3,156.00 | 11,943.83 | 14,000.00  | 14,000.00  | 14,000.00  |

| Town of Canaan | Adopted By Budget Committee January 9, 2013 |
|----------------|---|
|----------------|---|

|                   |                                | 2012       | 2012             | 2012      | 2012       | 2013       | 2013       | 2013               |
|-------------------|--------------------------------|------------|------------------|-----------|------------|------------|------------|--------------------|
|                   |                                | Operating  | YTD              | Encum-    | Balance    | Dept.      | Selectmen  | Budget             |
| Account Number    | Account Description            | Budget     | Exp.             | brances   | Remaining  | Budget     | Budget     | Committee          |
| 01-4220.11-120    | FD Fire Chief Salary           | 5,305.00   | 5,305.00         | 00.00     | 00.00      | 5,396.00   | 5,396.00   | 5,396.00           |
| 01-4220.11-225    | Fire Chief FICA/Medi           | 406.00     | 405.82           | 00.00     | 0.18       | 413.00     | 413.00     | 413.00             |
| 01-4220.12-120    | FD Deputy Fire Chief Salary    | 1,242.00   | 1,242.00         | 00.00     | 00.00      | 1,264.00   | 1,264.00   | 1,264.00           |
| 01-4220.12-225    | FD Deputy Fire Chief FICA/Medi | 6.00       | 95.01            | 00.00     | 0.99       | 97.00      | 97.00      | 97.00              |
| 01-4220.40-390    | FD Training                    | 2,000.00   | 650.00           | 00.00     | 1,350.00   | 2,000.00   | 2,000.00   | 2,000.00           |
| 01-4220.90.680    | FD Dry Hydrant                 | 1.00       | 0.00             | 00.00     | 1.00       | 1.00       | 1.00       | 1.00               |
|                   |                                | 104,704.00 | 71,233.74        | 11,106.00 | 22,364.26  | 100,584.00 | 100,584.00 | 100,584.00         |
|                   |                                |            |                  | 0         |            | 1111       | 007777     | 00 / 17 1          |
| 01-4240.10-120    | BI Salary PT                   | 10,930.00  | 10,930.00        | 0.00      | 0.00       | 11,116.00  | 11,116.00  | 11,116.00          |
| 01-4240.10-225    | BI FICA/Medicare               | 838.00     | 836.16           | 0.00      | 1.84       | 851.00     | 851.00     | 851.00             |
| 01-4240.10-560    | BI Dues & Subscriptions        | 200.00     | 175.00           | 00.00     | 25.00      | 200.00     | 200.00     | 200.00             |
| 01-4240.10-565    | BI Training                    | 1.00       | 00.00            | 00.00     | 1.00       | 1.00       | 1.00       | 1.00               |
| 01-4240.10-670    | BI Books & Manuals             | 1.00       | 00.00            | 00.00     | 1.00       | 1.00       | 1.00       | 1.00               |
| 01-4240.10-680    | BI Tools                       | 1.00       | 0.00             | 00.00     | 1.00       | 1.00       | 1.00       | 1.00               |
| 01-4240.10-802    | BI Mileage & Tolls             | 1.00       | 0.00             | 00.00     | 1.00       | 1.00       | 1.00       | 1.00               |
|                   |                                | 11,972.00  | 11,941.16        | 0.00      | 30.84      | 12,171.00  | 12,171.00  | 12,171.00          |
|                   |                                |            |                  |           |            |            |            |                    |
| 01_1_000 10_1 10  | EM Salary-Dir/Assist Dir       | 3 503 00   | 3 503 00         | 00.0      | 000        | 3 563 DD   | 3 563 DD   | 3 563 DD           |
| 01 4200 10 225    |                                | A15.00     | 00.000,0         | 00.0      | 116.08     | 273 DD     | 2/222:00   | 2/222.00<br>273 00 |
| 01-4200.10-223    | EM Emergency Mamt              | 1 500 00   | 250.02<br>250.00 | 11 500 00 | -13 250 00 | 1 500 M    | 1 500.00   | 1 500 00           |
| 01 - 1 200 50 300 | EM Dispatch Sanica             | 48 784 00  | A0 201 00        | 00.000    | -417 QU    | 52 000 00  | 52 000 00  | 52 000 00          |
| 040-0000471-10    |                                | 54 202 00  | 53 222 92        | 14 500 00 | -13 520 92 | 57 336 00  | 57 336 00  | 57 336 DD          |
|                   |                                |            | 1                | 200       | 10:0406-   |            | 2000       | 00000              |
| 01-4299.10-110    | MECH Salary FT                 | 40,963.00  | 26,935.99        | 0.00      | 14,027.01  | 39,053.00  | 39,053.00  | 39,053.00          |
| 01-4299.10-140    | MECH Overtime                  | 1.00       | 0.00             | 00.00     | 1.00       | 3,000.00   | 3,000.00   | 3,000.00           |
| 01-4299.10-225    | MECH FICA/Medicare             | 3,134.00   | 2,060.60         | 00.00     | 1,073.40   | 3,218.00   | 3,218.00   | 3,218.00           |
| 01-4299.10-230    | MECH NH Retirement             | 3,605.00   | 2,082.05         | 0.00      | 1,522.95   | 4,145.00   | 4,145.00   | 4,145.00           |
| 01-4299.10-430    | MECH Repairs                   | 11,500.00  | 9,457.30         | 3,500.00  | -1,457.30  | 11,500.00  | 11,500.00  | 11,500.00          |
| 01-4299.10-431    | MECH Repair Parts              | 41,000.00  | 52,438.40        | 5,000.00  | -16,438.40 | 41,000.00  | 41,000.00  | 41,000.00          |
| 01-4299.10-610    | MECH Supplies                  | 13,000.00  | 11,981.32        | 00.00     | 1,018.68   | 13,000.00  | 13,000.00  | 13,000.00          |
| 01-4299.10-631    | MECH Petroleum Products        | 4,500.00   | 5,774.60         | 1,938.50  | -3,213.10  | 4,500.00   | 4,500.00   | 4,500.00           |
| 01-4299.10-680    | MECH Tools                     | 1,000.00   | 10,522.24        | 2,982.00  | -12,504.24 | 6,000.00   | 6,000.00   | 6,000.00           |
|                   |                                | 118,703.00 | 121,252.50       | 13,420.50 | -15,970.00 | 125,416.00 | 125,416.00 | 125,416.00         |

# Town of Canaan Adopted By Budget Committee January 9, 2013

|                |                                    | 2012       | 2012       | 2012      | 2012       | 2013       | 2013       | 2013       |
|----------------|------------------------------------|------------|------------|-----------|------------|------------|------------|------------|
|                |                                    | Operating  | ΥTD        | Encum-    | Balance    | Dept.      | Selectmen  | Budget     |
| Account Number | Account Description                | Budget     | Exp.       | brances   | Remaining  | Budget     | Budget     | Committee  |
| 01-4311.10-120 | HW Road Agent Salary               | 45,503.00  | 45,603.12  | 00.00     | -100.12    | 46,277.00  | 46,277.00  | 46,277.00  |
| 01-4311.10-225 | HW FICA/Medicare                   | 3,481.00   | 3,488.54   | 00.00     | -7.54      | 3,541.00   | 3,541.00   | 3,541.00   |
| 01-4311.10-230 | HW State Retirement                | 4,005.00   | 4,013.30   | 0.00      | -8.30      | 4,529.00   | 4,529.00   | 4,529.00   |
|                |                                    | 52,989.00  | 53,104.96  | 00.00     | -115.96    | 54,347.00  | 54,347.00  | 54,347.00  |
| 01-4312 10-390 | HW Contracted Services             | 15.000.00  | 9.215.71   | 00.00     | 5.784.29   | 19,000,00  | 19.000.00  | 19.000.00  |
| 01-4312.20-110 | HW FT Salaries                     | 232,387.00 | 228,776.89 | 0.00      | 3,610.11   | 241,968.00 | 241,968.00 | 241,968.00 |
| 01-4312.20-140 | HW Overtime                        | 20,000.00  | 16,167.89  | 00.00     | 3,832.11   | 20,000.00  | 20,000.00  | 20,000.00  |
| 01-4312.20-225 | HW FICA/Medicare                   | 19,300.00  | 18,672.89  | 0.00      | 627.11     | 20,041.00  | 20,041.00  | 20,041.00  |
| 01-4312.20-230 | HW NH Retirement                   | 22,211.00  | 21,240.17  | 00.0      | 970.83     | 25,831.00  | 25,831.00  | 25,831.00  |
| 01-4312.20-390 | HW Uniforms                        | 6,300.00   | 6,881.45   | 0.00      | -581.45    | 6,300.00   | 6,300.00   | 6,300.00   |
| 01-431220-390  | HW Training and Education          | 1,000.00   | 670.00     | 0.00      | 330.00     | 1 ,000.00  |            | 1,000.00   |
| 01-4312.20-410 | HW Electricity                     | 4,500.00   | 4,330.35   | 00.00     | 169.65     | 4,500.00   |            | 4,500.00   |
| 01-4312.20-411 | HW Heating Oil & Gas               | 8,200.00   | 6,894.25   | 0.00      | 1,305.75   | 11,000.00  | 11,000.00  | 11,000.00  |
| 01-4312.20-412 | HW Water & Sewer                   | 1,200.00   | 950.95     | 0.00      | 249.05     | 1,300.00   | 1,300.00   | 1,300.00   |
| 01-4312.20-415 | HW Fuel                            | 79,000.00  | 75,548.52  | 0.00      | 3,451.48   | 79,000.00  | 79,000.00  | 79,000.00  |
| 01-4312.20-610 | HW Supplies                        | 20,000.00  | 23,153.26  | 0.00      | -3,153.26  | 22,000.00  | 22,000.00  | 22,000.00  |
| 01-4312.20-690 | HW Misc                            | 27,000.00  |            |           |            | 00.00      |            | 0.00       |
|                |                                    | 456,098.00 | 413,667.33 | 0.00      | 42,430.67  | 451,940.00 | 451,940.00 | 451,940.00 |
|                |                                    |            |            |           |            |            |            |            |
| 01-4312.30-610 | HW Winter Sand                     | 1.00       | 666.86     | 00.0      | -665.86    | 1.00       |            | 1.00       |
| 01-4312.30-630 | HW Mowing Brush                    | 8,500.00   | 6,915.00   | 0.00      | 1,585.00   | 8,500.00   | 8,500.00   | 8,500.00   |
| 01-4312.30-730 | HW Road Reconstruction             | 65,000.00  | 79,911.70  | 0.00      | -14,911.70 | 95,000.00  | 95,000.00  | 95,000.00  |
| 01-4312.30-740 | HW Block Grant/Road Reconstruction | 126,000.00 | 100,600.89 | 13,904.00 | 11,495.11  | 145,000.00 | 145,000.00 | 145,000.00 |
| 01-4312.31-610 | HW Road Salt                       | 44,000.00  | 36,391.39  | 0.00      | 7,608.61   | 33,000.00  | 33,000.00  | 33,000.00  |
| 01-4312.32-610 | HW Road Signs                      | 5,000.00   | 1,865.15   | 0.00      | 3,134.85   | 5,000.00   | 5,000.00   | 5,000.00   |
| 01-4312.40-610 | HW Culverts                        | 12,500.00  | 5,185.87   | 0.00      | 7,314.13   | 12,500.00  | 12,500.00  | 12,500.00  |
| 01-4312.41-610 | HW Gravel                          | 30,000.00  | 18,124.70  | 0.00      | 11,875.30  | 30,000.00  | 30,000.00  | 30,000.00  |
| 01-4312.42-610 | HW Chloride/Dust Control           | 8,000.00   | 10,520.46  | 00.00     | -2,520.46  | 10,000.00  | 10,000.00  | 10,000.00  |
|                |                                    | 299,001.00 | 260,182.02 | 13,904.00 | 24,914.98  | 339,001.00 | 339,001.00 | 339,001.00 |
|                |                                    |            |            |           |            |            |            |            |
| 01-4313.20-310 | BR Bridge Inspection               | 1.00       | 0.00       | 0.00      | 1.00       | 1.00       | 1.00       | 1.00       |
| 01-4316.10-410 | SL Street Lighting ML              | 11,000.00  | 13,479.10  | 0.00      | -2,479.10  | 11,000.00  | 11,000.00  | 11,000.00  |
|                |                                    |            |            |           |            |            |            |            |

| Town of Canaan | Adopted By Budget Committee January 9, 2013 |
|----------------|---|
|----------------|---|

|                 |   | 2012            | 2012       | 2012    | 2012       | 2013       | 2013       | 2013            |
|-----------------|---|-----------------|------------|---------|------------|------------|------------|-----------------|
|                 |   | Operating       | ATD        | Encum-  | Balance    | Dept.      | Selectmen  | Budget          |
| Account Number  | Account Description                                   | Budget          | Exp.       | brances | Remaining  | Budget     | Budget     | Committee       |
| 01 100 100 10   | TC ET Calani  | 100             |            | 00.0    | 100        | 1 00       | 100        | 1 00            |
| 01-4323.10-110  | TS Salaries PT  | 39.367.00       | 44.809.26  | 00.0    | -5.442.26  | 42.803.00  | 42.803.00  | 42.803.00       |
| 01-4323.10-225  | TS FICA/Medicare                                      | 3,012.00        | 3,427.72   | 00.00   | -415.72    | 3,275.00   | 3,275.00   | 3,275.00        |
| 01-4323.10-230  | TS Retirement   | 1.00            | 00.00      | 00.00   | 1.00       | 1.00       | 1.00       | 1.00            |
| 01-4323.10-410  | TS Electricity  | 350.00          | 659.94     | 0.00    | -309.94    | 1,000.00   | 1,000.00   | 1,000.00        |
| 01-4323.10-412  | TS Water & Sewer                                      | 1,200.00        | 480.00     | 0.00    | 720.00     | 1,200.00   | 1,200.00   | 1,200.00        |
| 01-4323.10-560  | TS Dues   | 250.00          | 195.45     | 0.00    | 54.55      | 200.00     | 200.00     | 200.00          |
| 01-4323.10-610  | TS Supplies   | 1,000.00        | 1,193.85   | 0.00    | -193.85    | 1,000.00   | 1,000.00   | 1,000.00        |
| 01-4323.10-615  | TS Certification & Training                           | 200.00          | 1,831.51   | 0.00    | -1,631.51  | 1,500.00   | 1,500.00   | 1,500.00        |
| 01-4323.10690   | TS Misc   | 1,000.00        | 311.31     | 0.00    | 688.69     | 1,000.00   | 1,000.00   | 1,000.00        |
| 01-4324.10-390  | SWD Hauling Services                                  | 12,000.00       | 15,111.56  | 0.00    | -3,111.56  | 15,000.00  | 15,000.00  | 15,000.00       |
| 01-4324.10-395  | SWD Tipping   | 68,000.00       | 73,125.68  | 0.00    | -5,125.68  | 68,000.00  | 68,000.00  | 68,000.00       |
| 01-4324.10-400  | SWD Electronics Disposal                              | 1,200.00        | 1,547.69   | 0.00    | -347.69    | 1,500.00   | 1,500.00   | 1,500.00        |
| 01-4324.10-405  | SWD Freon Recovery                                    | 00.009          | 932.00     | 0.00    | -332.00    | 600.009    | 900.009    | 600.009         |
| 01-4324.10-406  | SWD HHW   | 3,000.00        | 250.00     | 00.00   | 2,750.00   | 3,000.00   | 3,000.00   | 3,000.00        |
| 01-4324.10-410  | SWD Fluorescent Lamps                                 | 200.00          | 265.46     | 0.00    | -65.46     | 200.00     | 200.00     | 200.00          |
| 01-4324.10-411  | TS Heat   | 300.00          | 00.00      | 00.00   | 300.00     | 0.00       | 0.00       | 0.00            |
| 01-4324.10-416  | TS Tire Disposal                                      | 500.00          | 251.75     | 0.00    | 248.25     | 500.00     | 500.00     | 500.00          |
| 01-4324.40-390  | C&D Hauling Services                                  | 1.00            | 250.00     | 00.00   | -249.00    | 1.00       | 1.00       | 1.00            |
| 01-4324.40-400  | Recycle Hauling                                       | 15,500.00       | 19,659.95  | 0.00    | -4,159.95  | 15,500.00  | 15,500.00  | 15,500.00       |
| 01-4324.40-720  | Site Improvement                                      | 1,000.00        | 2,931.00   | 00.00   | -1,931.00  | 1,000.00   | 1,000.00   | 1,000.00        |
|                 |   | 148,682.00      | 167,234.13 | 00.0    | -18,552.13 | 157,281.00 | 157,281.00 | 157,281.00      |
| 001 01 01 01 10 |   | E 20 00         | E 20 00    |         | 00 0       | E 40 00    | E 40.00    | E 40.00         |
| 01-4413.10-120  | HEL AGMINISTRATION SALARY                             | 00.000          | 00.000     | 0.00    | 0.00       | 00.04c     | 00.040     | 00.040          |
| 01 4413.10-225  | HEL Health Unicer FICA                                | 41.00<br>FOD 00 | 1 500 00   | 0.00    | 1 000 000  | 750.00     | 760.00     | 42.00<br>760.00 |
| 01-4414.10-390  | HEL Vetennary Services<br>HEL Other Health / Sumpliae | 100             | 00.000,1   | 00.0    | 1 00       | 100.00     | 1001       | 100             |
| 0000            |   | 1,072.00        | 2,070.56   | 0.00    | -998.56    | 1,333.00   | 1,333.00   | 1,333.00        |
|                 |   |                 |            |         |            |            |            |                 |
| 01-4441.10-130  | WEL Administration Salary                             | 5,835.00        | 5,835.00   | 0.00    | 0.00       | 5,935.00   | 5,935.00   | 5,935.00        |
| 01-4441.10-225  | WEL FICA/Medicare                                     | 447.00          | 446.41     | 0.00    | 0.59       | 455.00     | 455.00     | 455.00          |
| 01-4445.10-810  | WEL Rent Assistance                                   | 35,000.00       | 32,796.61  | 250.00  | 1,953.39   | 31,000.00  | 31,000.00  | 31,000.00       |
| 01-4445.11-810  | WEL Food Assistance                                   | 2,000.00        | 75.00      | 80.00   | 1,845.00   | 2,000.00   | 2,000.00   | 2,000.00        |
| 01-4445.12-810  | WEL Security Deposit                                  | 500.00          | 00.0       | 00.0    | 500.00     | 500.00     | 500.00     | 500.00          |
| 01-4445.13-810  | WEL Fuel Assistance                                   | 7,000.00        | 7,592.12   | 430.00  | -1,022.12  | 7,000.00   | 7,000.00   | 7,000.00        |
| 01-4445.14-810  | WEL Utilities/Assistance                              | 5,000.00        | 2,681.26   | 00.00   | 2,318.74   | 5,000.00   | 5,000.00   | 5,000.00        |

| Town of Canaan | Adopted By Budget Committee January 9, 2013 |
|----------------|---|
|----------------|---|

|                                     |                              | 2012         | 2012         | 2012      | 2012       | 2013         | 2013         | 2013         |
|-------------------------------------|------------------------------|--------------|--------------|-----------|------------|--------------|--------------|--------------|
|                                     |                              | Operating    | YTD          | Encum-    | Balance    | Dept.        | Selectmen    | Budget       |
| Account Number                      | Account Description          | Budget       | Exp.         | brances   | Remaining  | Budget       | Budget       | Committee    |
| 01-4445.15-810                      | WEL Medical Assistance       | 500.00       | 282.70       | 0.00      | 217.30     | 500.00       | 500.00       | 500.00       |
| 01-4445.16-810                      | WEL Miscellaneous            | 1,500.00     | 2,532.49     | 00.00     | -1,032.49  | 1,500.00     | 1,500.00     | 1,500.00     |
|                                     |                              | 57,782.00    | 52,241.59    | 760.00    | 4,780.41   | 53,890.00    | 53,890.00    | 53,890.00    |
|                                     | Don Diroctor                 | 1 00         |              |           | 1          | 1.00         | 100          | 1 00         |
| 01-4194.10-110 1<br>01_450.10-225 1 | FI REC DIRECTOR              | 1 00         | 00.0         | 00.0      | 1.00       | 1.00         | 1.00         | 1.00         |
|                                     | REC Flectric                 | 700.00       | 655.63       | 0.00      | 44.37      | 700.00       | 700.00       | 700.00       |
|                                     | REC Maintenance & Repair     | 1,000.00     | 644.31       | 00.00     | 355.69     | 1,000.00     | 1,000.00     | 1,000.00     |
|                                     | REC Groundskeeping/Rubbish   | 1,500.00     | 67.34        | 00.00     | 1,432.66   | 1,500.00     | 1,500.00     | 1,500.00     |
|                                     | REC Contracted Services      | 500.00       | 1,220.85     | 00.00     | -720.85    | 500.00       | 500.00       | 500.00       |
| 01-4520.10-680                      | REC Program Supplies         | 2,750.00     | 546.73       | 0.00      | 2,203.27   | 2,750.00     | 2,750.00     | 2,750.00     |
| 01-4520.10-685                      | REC. Equipment               | 400.00       | 812.70       | 0.00      | -412.70    | 400.00       | 400.00       | 400.00       |
| 01-4520.11-120                      | REC Hourly PT                | 1.00         | 2,124.25     | 0.00      | -2,123.25  | 1.00         | 1.00         | 1.00         |
| 01-4520.11-225                      | REC PT FICA/Medi             | 1.00         | 162.52       | 0.00      | -161.52    | 1.00         | 1.00         | 1.00         |
| 01-4520.19-560                      | REC Canaan Lake Assoc.       | 1,800.00     | 1,800.00     | 0.00      | 00.0       | 1,800.00     | 1,800.00     | 1,800.00     |
| 01-4520.20-560                      | REC Goose Pond Assoc.        | 2,000.00     | 2,000.00     | 0.00      | 00.00      | 2,000.00     | 2,000.00     | 2,000.00     |
|                                     |                              | 10,654.00    | 10,034.33    | 00.00     | 619.67     | 10,654.00    | 10,654.00    | 10,654.00    |
|                                     | -                            |              | 101 101      | 000       |            | 101 001 00   | 101 001 00   | 101 001 00   |
| 01.8-07.1 459-10                    | LIB Annual Contribution      | 121,364.00   | 00.40C,1ZT   | 0.00      | 0.00       | 00.1'80,621  | 00.180,621   | 00.1.60,021  |
| 01-4581.20-810 (                    | CUL Other Recreation         | 1,000.00     | 1,000.00     | 0.00      | 0.00       | 1,000.00     | 1,000.00     | 1,000.00     |
| 01-4583.20-810                      | PAT Patriotic                | 1.00         | 0.00         | 0.00      | 1.00       | 1.00         | 1.00         | 1.00         |
|                                     |                              |              |              |           |            |              |              |              |
|                                     |                              |              |              | 000       |            | 00           | 100          | 0            |
| 0 000-01.1104-10                    |                              | 00'1         | 00'0         | 00'0      | 00'1       | 1.00         | 00'1         | 00.1         |
| 01-4711.20-980                      | DS Debt Service - Principal  | 15,000.00    | 15,000.00    | 00.00     | 0.00       | 15,000.00    | 15,000.00    | 15,000.00    |
|                                     | DS Debt Service - Interest   | 3,400.00     | 3,337.50     | 0.00      | 62.50      | 2,525.00     | 2,525.00     | 2,525.00     |
| 01-4723.20-981                      | DS Interest on Tax Ant Notes | 1.00         | 0.00         | 0.00      | 1.00       | 1.00         | 1.00         | 1.00         |
|                                     |                              | 18,401.00    | 18,337.50    | 0.00      | 63.50      | 17,526.00    | 17,526.00    | 17,526.00    |
|                                     |                              |              |              |           |            |              |              |              |
| 01-4902.10-370                      | Capital Outlay Equipment     | 1.00         | 17,078.75    | 0.00      | -17,077.75 | 1.00         | 1.00         | 1.00         |
| 01-4909.10-730                      | IMPRO other than Buildings   | 1.00         | 5,586.90     | 0.00      | -5,585.90  | 1.00         | 1.00         | 1.00         |
|                                     | Operating Budget             | 2,990,693.00 | 2,901,251.45 | 67,462.50 | 21,979.05  | 3,088,521.00 | 3,088,521.00 | 3,088,521.00 |

| Town of Canaan | Adopted By Budget Committee January 9, 2013 |
|----------------|---|
|----------------|---|

|                                    |                                | 2012         | 2012         | 2012       | 2012      | 2013         | 2013         | 2013            |
|------------------------------------|--------------------------------|--------------|--------------|------------|-----------|--------------|--------------|-----------------|
|                                    |                                | Operating    | στγ          | Encum-     | Balance   | Dept.        | Selectmen    | Budget          |
| Account Number Account Description | Description                    | Budget       | Exp.         | brances    | Remaining | Budget       | Budget       | Committee       |
|                                    |                                |              |              |            |           |              |              |                 |
| 01-4901.10-500 Capital Re          | Capital Reserve Revaluation    | 10,000.00    | 10,000.00    |            | 0.00      | 10,000.00    | 10,000.00    | 10,000.00       |
| 01-4901-10-760 HW Equipment        | oment                          | 111,275.00   | 111,275.00   |            | 00.0      | 160,000.00   | 165,000.00   | 165,000.00      |
| 01.4901-10-765 Police Cruiser      | uiser                          | 24,000.00    | 24,000.00    |            | 00.0      | 0.00         | 00.0         | 0.00            |
| 01-4902.10-371 Fire Engine         | Je                             | 15,000.00    | 15,000.00    |            | 00.00     | 0.00         | 00.0         | 00.00           |
| 01-4902.10-499 Capital Re          | Capital Reserve Police Cruiser |              |              |            |           | 24,000.00    | 24,000.00    | 24,000.00       |
| 01-4902.10-500 Capital R           | Capital Reserve Fire Truck     | 40,000.00    | 40,000.00    |            | 00.00     | 40,000.00    | 40,000.00    | 40,000.00       |
| 01-4902.10-501 Capital Re          | Capital Reserve/Highway        | 80,000.00    | 80,000.00    |            | 00.00     | 90'000'06    | 90,000,09    | 90'000'06       |
| 01-4902.10-502 Tax Appe            | Tax Appeal Litigation          | 40,000.00    | 12,649.91    |            | 27,350.09 | 0.00         | 0.00         | 0.00            |
| 01-4902.10-503 Advance Transit     | Transit                        | 8,360.00     | 8,360.00     |            | 00.00     | 8,530.00     | 8,530.00     | 0.00            |
| 01-4902.10.504 Grafton C           | Grafton County Sr Citizens     | 10,000.00    | 10,000.00    |            | 00.00     | 10,000.00    | 10,000.00    | 0.00            |
| 01-4903.10-505 WISE                |                                | 2,100.00     | 2,100.00     |            | 00.00     | 2,100.00     | 0.00         | 0.00            |
| 01-4902.10-406 NHVT VNA            | NA NA                          | 9,700.00     | 9,700.00     |            | 00.00     | 9,700.00     | 9,700.00     | 0.00            |
| -                                  | West Central Behavioral        | 2,150.00     | 2,150.00     |            | 00.00     | 2,150.00     | 0.00         | 0.00            |
| 01-4902.10-506 Mascoma Health      | a Health                       | 2,932.00     | 2,932.00     |            | 00.00     | 2,932.00     | 0.00         | 00.00           |
| 01-4902.10-507 Tri-CAP             |                                | 5,606.00     | 5,606.00     |            | 00.00     | 0.00         | 0.00         | 00.00           |
| Total Articles                     | icles                          | 361,123.00   | 333,772.91   | 27,350.00  | 0.09      | 359,412.00   | 357,230.00   | 329,000.00      |
| CENEDA                             | CENEDAL FIIND (04) Totale      | 3 351 816 00 | 3 235 024 36 | 04 812 50  | 21 070 11 | 3 447 033 00 | 3 AAE 751 DD | 3 417 524 DD    |
|                                    |                                | 0000         | 00:140:004:0 | 00:410(10) | 1.000     | 00:000       | 00.101.01.0  | 0011 40° 11 T.O |
|                                    |                                |              |              |            |           |              |              |                 |
|                                    |                                |              |              |            |           |              |              |                 |
|                                    |                                |              |              |            |           |              |              |                 |
|                                    |                                |              |              |            |           |              |              |                 |
|                                    |                                |              |              |            |           |              |              |                 |
|                                    |                                |              |              |            |           |              |              |                 |
|                                    |                                | _            |              |            |           |              |              |                 |

| Town of Canaan | Adopted By Budget Committee January 9, 2013 |
|----------------|---|
|----------------|---|

|                |                           | 2012       | 2012       | 2012    | 2012                           | 2013          | 2013       | 2013       |
|----------------|---------------------------|------------|------------|---------|--------------------------------|---------------|------------|------------|
|                |                           | Operating  | đTY        | Encum-  | Balance                        | Dept.         | Selectmen  | Budget     |
| Account Number | Account Description       | Budget     | Exp.       | brances | Remaining                      | Budget        | Budget     | Committee  |
| 02-4551 10-110 | ILIR Salarv & Renefits    | 102 003 00 | 96 753 RA  |         | 5 749 14                       | 103 970 00    | 103 970 00 | 103 970 00 |
| 02-4551.20-340 | LIB Bank Charges          | 1.00       | 7.33       |         | -6.33                          | 1.00          | 1.00       | 1.00       |
| 02-4551.20-341 | LIB Telephone             | 400.00     | 508.11     |         | -108.11                        | 400.00        | 400.00     | 400.00     |
| 02-4551.20-550 | LIB Printing & Publishing | 0.00       | 346.00     |         | -346.00                        | 0.00          | 0.00       | 0.00       |
| 02-4551.20-640 | LIB Custodial Services    | 1,000.00   | 00.00      |         | 1,000.00                       | 1,000.00      | 1,000.00   | 1,000.00   |
| 02-4551.40-390 | LIB Contracted Services   | 3,950.00   | 4,150.00   |         | -200.00                        | 4,110.00      | 4,110.00   | 4,110.00   |
| 02-4551.40-560 | LIB Dues & Subscriptions  | 600.009    | 600.009    |         | 0.00                           | 600.009       | 600.009    | 600.00     |
| 02-4551.40-610 | LIB Supplies              | 1,815.00   | 1,977.90   |         | -162.90                        | 1,815.00      | 1,815.00   | 1,815.00   |
| 02-4551.40-625 | LIB Postage -Printing     | 100.00     | 129.60     |         | -29.60                         | 100.00        | 100.00     | 100.00     |
| 02-4551.40-670 | LIB Books                 | 15,000.00  | 14,887.27  |         | 112.73                         | 20,000.00     | 20,000.00  | 20,000.00  |
| 02-4551.40-740 | LIB Equipment             | 00.0       | 1,425.00   |         | -1,425.00                      | 0.00          | 0.00       | 0.00       |
| 02-4551.41-670 | LIB Magazines             | 1,600.00   | 1,082.46   |         | 517.54                         | 1,600.00      | 1,600.00   | 1,600.00   |
| 02-4551.41-810 | LIB Special Programs      | 720.00     | 609.20     |         | 110.80                         | 1,020.00      | 1,020.00   | 1,020.00   |
| 02-4551.42-670 | LIB Audio/Video           | 2,575.00   | 2,666.18   |         | -91.18                         | 2,575.00      | 2,575.00   | 2,575.00   |
| 02-4551.42-810 | LIB Education/Conferences | 00.0       | 00.00      |         | -85.00                         | 0.00          | 00.0       | 00.00      |
|                | Library Fund (02) Totals  | 129,764.00 | 124,642.91 | 0.00    | 5,036.09                       | 137,191.00    | 137,191.00 | 137,191.00 |
|                |                           |            |            |         | LESS ANTICIPATED REVENUE       | D REVENUE     |            | -12,100.00 |
|                |                           |            |            |         | CONTRIBUTION FROM GENERAL FUND | ROM GENERAL F | UND        | 125.091.00 |

| Town of Canaan | Adopted By Budget Committee January 9, 2013 |
|----------------|---|
|----------------|---|

| ccount Number  |                                    | 2012      | 2012      | 2012     | 2012      | 2013      | 2013      | 2013      |
|----------------|------------------------------------|-----------|-----------|----------|-----------|-----------|-----------|-----------|
| ccount Number  |                                    | Operating | YTD       | Encum-   | Balance   | Dept.     | Selectmen | Budget    |
|                | Account Number Account Description | Budget    | Exp.      | brances  | Remaining | Budget    | Budget    | Committee |
| 01-4155.10-210 | SC Health Benefits                 |           |           |          |           | 2,500.00  | 2,500.00  | 2,500.00  |
| 01-4155.10-220 | SC Life Benefits                   |           |           |          |           | 60.00     | 60.00     | 60.00     |
| 3-4326.10-110  | SC Salary FT                       |           |           |          |           | 22,500.00 | 22,500.00 | 22,500.00 |
| 3-4326.10-225  | SC FICA                            |           |           |          |           | 1,721.00  | 1,721.00  | 1,721.00  |
| 33-4326.10-230 | SC Retirement                      |           |           |          |           | 2,773.00  | 2,773.00  | 2,773.00  |
|                | SC On-Call                         |           |           |          |           | 3,250.00  | 3,250.00  | 3,250.00  |
| 3-4326.10-320  | SC Legal Expense                   | 0.00      | 0.00      | 00.00    | 0.00      | 1.00      | 1.00      | 1.00      |
| 3-4326.10-630  | SC Repair & Maintenance            | 4,000.00  | 378.60    | 00.00    | 3,621.40  | 4,000.00  | 4,000.00  | 4,000.00  |
| 3-4326.10-680  | SC Safety Equipment                | 100.00    | 0.00      | 00.0     | 100.00    | 100.00    | 100.00    | 100.00    |
| 3-4326.10-730  | SC Capital Improvements            | 17,352.00 | 3,106.89  | 00.0     | 14,245.11 | 16,000.00 | 16,000.00 | 16,000.00 |
| 3-4326.10-740  | SC Equipment                       | 2,500.00  | 1,840.43  | 0.00     | 659.57    | 2,000.00  | 2,000.00  | 2,000.00  |
| 3-4327.10-341  | ST Telephone                       | 625.00    | 833.28    | 00.0     | -208.28   | 750.00    | 750.00    | 750.00    |
| 3-4327.10-390  | ST Contract Administration         | 25,500.00 | 25,500.00 | 00.0     | 0.00      | 500.00    | 500.00    | 500.00    |
| 3-4327.10-410  | ST Electricity                     | 15,000.00 | 11,228.03 | 00.00    | 3,771.97  | 11,000.00 | 11,000.00 | 11,000.00 |
| 13-4327.10-430 | ST Repair & Maintenance            | 5,000.00  | 977.58    | 00.00    | 4,022.42  | 4,000.00  | 4,000.00  | 4,000.00  |
| 03-4327.10-560 | ST Lagoon Dues                     | 800.00    | 00.00     | 00.00    | 800.00    | 800.00    | 800.00    | 800.00    |
| 3-4327.10-610  | ST Laboratory Supplies             | 200.00    | 176.64    | 0.00     | 23.36     | 200.00    | 200.00    | 200.00    |
| 03-4327.10-611 | ST Inspection & Treatment          | 6,000.00  | 5,625.94  | 1,200.00 | -825.94   | 6,000.00  | 6,000.00  | 6,000.00  |
| 13-4327.10-625 | ST Postage                         | 300.00    | 254.39    | 00.00    | 45.61     | 300.00    | 300.00    | 300.00    |
| )3-4327.10-636 | ST Operating Fuel                  | 90'000'9  | 5,123.47  | 0.00     | 876.53    | 5,000.00  | 5,000.00  | 5,000.00  |
| 13-4327.10-810 | ST Billing Expenses                | 200.00    | 43.56     | 0.00     | 156.44    | 122.00    | 122.00    | 122.00    |
| 03-4327.11-390 | ST Contracted Services             | 4,000.00  | 2,976.31  | 00.00    | 1,023.69  | 4,000.00  | 4,000.00  | 4,000.00  |
|                |                                    | 87,577.00 | 58,065.12 | 1,200.00 | 28,311.88 | 87,577.00 | 87,577.00 | 87,577.00 |

| Town of Canaan | Adopted By Budget Committee January 9, 2013 |
|----------------|---|
|----------------|---|

|   |              | 2012       | 2012       | 2012     | 2012      | 2013       | 2013       | 2013       |
|---|--------------|------------|------------|----------|-----------|------------|------------|------------|
|   |              | Operating  | YTD        | Encum-   | Balance   | Dept.      | Selectmen  | Budget     |
| Account Number Account Description            | nc           | Budget     | Exp.       | brances  | Remaining | Budget     | Budget     | Committee  |
|   |              |            |            |          |           |            |            |            |
| 11-4155.10-210 WA Health Benefits             |              |            |            |          |           | 2,500.00   | 2,500.00   | 2,500.00   |
| 11-4155-10-220 WA Life Benefits               |              |            |            |          |           | 60.00      | 60.00      | 60.00      |
| 11-4326.10-110 WA Salary FT                   |              |            |            |          |           | 22,500.00  | 22,500.00  | 22,500.00  |
| 11-4326.10-225 WA FICA                        |              |            |            |          |           | 1,721.00   | 1,721.00   | 1,721.00   |
| 11-4326.10-230 WA Retirement                  |              |            |            |          |           | 2,773.00   | 2,773.00   | 2,773.00   |
| WA On-Call                                    |              |            |            |          |           | 3,250.00   | 3,250.00   | 3,250.00   |
| 11-4331.10-310 WA Engineering & Planning      | Janning      | 1.00       | 00.00      | 0.00     | 1.00      | 1.00       | 1.00       | 1.00       |
| 111-4331.10-320 WA Legal Expense              |              | 1.00       | 00.00      | 00.0     | 1.00      | 1.00       | 1.00       | 1.00       |
| 11-4331.10-390 WA Contract Administration     | istration    | 25,500.00  | 25,500.00  | 0.00     | 0.00      | 500.00     | 500.00     | 500.00     |
| 11-4332.20-430 WS Meter Installation & Repair | on & Repair  | 1,000.00   | 268.38     | 0.00     | 731.62    | 1,000.00   | 1,000.00   | 1,000.00   |
| 11-4332.30-430 WS Water Line Install & Repair | all & Repair | 3,000.00   | 00.0       | 0.00     | 3,000.00  | 5,000.00   | 5,000.00   | 5,000.00   |
| 11-4335.10-560 WT Dues & Subscription         | ption        | 100.00     | 100.00     | 0.00     | 00.00     | 100.00     | 100.00     | 100.00     |
| 11-4335.20-341 WT Telephone                   |              | 300.00     | 497.73     | 0.00     | -197.73   | 500.00     | 500.00     | 500.00     |
| 11-4335.20-390 WT Contracted Labor            | or           | 2,000.00   | 2,092.33   | 0.00     | -92.33    | 500.00     | 500.00     | 500.00     |
| 11-4335.20-410 WT Electricity                 |              | 3,000.00   | 2,096.49   | 00.00    | 903.51    | 3,000.00   | 3,000.00   | 3,000.00   |
| 11-4335.20-420 WT Propane                     |              | 3,000.00   | 2,794.03   | 0.00     | 205.97    | 3,000.00   | 3,000.00   | 3,000.00   |
| 111-4335.20-430 WT Repair & Maintenance       | enance       | 5,000.00   | 1,414.89   | 0.00     | 3,585.11  | 8,000.00   | 8,000.00   | 8,000.00   |
|   |              | 750.00     | 1,209.38   | 0.00     | -459.38   | 1,000.00   | 1,000.00   | 1,000.00   |
| 11-4335.20-625 WT Postage                     |              | 300.00     | 254.40     | 00.00    | 45.60     | 300.00     | 300.00     | 300.00     |
|   |              | 2,000.00   | 1,525.10   | 0.00     | 474.90    | 2,000.00   | 2,000.00   | 2,000.00   |
| -   | ments        | 28,180.00  | 11,033.45  | 0.00     | 17,146.55 | 19,000.00  | 19,000.00  | 19,000.00  |
|   |              | 1,000.00   | 818.51     | 0.00     | 181.49    | 1,126.00   | 1,126.00   | 1,126.00   |
| -   | S            | 200.00     | 79.13      | 0.00     | 120.87    | 200.00     | 200.00     | 200.00     |
| 111-4335.20-830 WT Advertising & Notices      | otices       | 200.00     | 1,171.50   | 00.0     | -971.50   | 1,500.00   | 1,500.00   | 1,500.00   |
| 11-4335.21-390 WT Inspection & Treatmen       | eatment      | 8,000.00   | 5,207.03   | 0.00     | 2,792.97  | 4,000.00   | 4,000.00   | 4,000.00   |
|   |              | 83,532.00  | 56,062.35  | 0.00     | 27,469.65 | 83,532.00  | 83,532.00  | 83,532.00  |
| W & S Fund (03) Totals                        | tals         | 171,109.00 | 114,127.47 | 1,200.00 | 55,781.53 | 171,109.00 | 171,109.00 | 171,109.00 |
|   |              |            |            |          |           |            |            |            |
|   |              |            |            |          |           |            |            |            |
| TOTAL AVAILABLE FOR REPAIR & MAINTENANCE      | AINTENANCE   |            | 29.846.02  |          |           |            |            | 67.626.00  |
|   |              | -          |            |          |           |            |            |            |

## Town of Canaan Revenue Budget 2013 1/9/2013

|                         |                               | 01021011      | ,            |                 | [ |
|-------------------------|-------------------------------|---------------|--------------|-----------------|---|
|                         |                               | 2012 Budgeted |              | 2013 Budgeted   |   |
| Acct. Number Acct. Name | Acct. Name                    | Revenue       | 2012 YTD     | Revenue         |   |
|                         |                               |               |              |                 |   |
| 01-3110.01              | Current Property Taxes        |               | 2,014,434.00 | \$ 2,024,434.00 |   |
| 01-3115.01              | Overlay/Overpayments Property |               |              |                 |   |
| 01-3120.01              | Current Use Change            | 12,000.00     | 7,026.28     | \$ 7,000.00     |   |
|                         |                               |               |              |                 |   |
| 01-3185.01              | Timber Yield Tax              | 12,000.00     | 18,047.02    | \$ 15,000.00    |   |
| 01-3185.30              | Gravel Tax                    |               | 34.34        | - \$            |   |
|                         |                               |               |              |                 |   |
| 01-3186.01              | Payment in Lieu of Taxes      | 3,000.00      |              | \$ 1,722.00     |   |
| 01-3187.01              | Excavation Tax                | 500.00        |              |                 |   |
| 01-3190.01              | Interest on Property Tax      | 20,000.00     | 16,411.92    | \$ 18,000.00    |   |
| 01-3190.02              | Land Use Tax Interest         |               |              |                 |   |
| 01-3190.03              | Yield Tax Interest            |               |              |                 |   |
| 01-3190.09              | Other Fees                    |               |              |                 |   |
| 01-3190.10              | Redemptions                   |               | 161,295.36   |                 |   |
| 01-3190.11              | Interest & Fees w/Redemptions | 40,000.00     | 42,284.43    | \$ 55,000.00    |   |
| 01-3190.12              | Tax Lien Interest & Costs     | 15,000.00     | 20,314.33    | \$ 19,000.00    |   |
|                         |                               |               |              |                 |   |
| 01-3210.40              | UCC Filing & Certificates     | 800.00        | 1,245.00     | \$ 1,200.00     |   |
|                         |                               |               |              |                 |   |
| 01-3220.10              | Motor Vehicle Tax             | 518,000.00    | 558,882.64   | 55              |   |
| 01-3220.11              | Motor Vehicle Titles          | 1,500.00      | 1,944.00     |                 |   |
| 01-3220.12              | Motor Vehicle Agent Fees      | 10,000.00     | 16,239.00    | 16,             |   |
| 01-3220.14              | Interware Fees                | 250.00        | 557.25       | \$ 420.00       |   |
| 01-3220.15              | Postage E-Reg                 | 250.00        | 182.00       | \$ 120.00       |   |
|                         |                               |               |              |                 |   |
| 01-3230.10              | Building Permits              | 4,500.00      | 6,362.83     | \$ 6,000.00     |   |
|                         |                               |               |              |                 |   |
| 01-3290.09              | Town Clerk Other Fees         | 100.00        | 779.50       |                 |   |
| 01-3290.10              | Dog Licenses                  | 5,000.00      | 5,539.00     | 5,              |   |
| 01-3290.11              | Dog Fines                     | 100.00        | 191.50       | \$ 100.00       |   |
| 01-3290.30              | Marriage Licenses             | 900.00        | 1,305.00     | \$ 1,000.00     |   |
| 01-3290.50              | Vital Records                 | 1,000.00      | 1,350.00     | \$ 800.00       |   |
| 01-3290.90              | Other Licenses & Permits      |               |              |                 |   |

|                         |                                |                          |            |                          | _ |  |
|-------------------------|--------------------------------|--------------------------|------------|--------------------------|---|--|
| Acct. Number Acct. Name | Acct. Name                     | 2012 Budgeted<br>Revenue | 2012 YTD   | 2013 Budgeted<br>Revenue |   |  |
|                         |                                |                          |            |                          |   |  |
| 01-3319.20              | SRO Resource Officer           | 60,400.00                | 58,287.93  | \$ 66,500.00             |   |  |
| 01-3352.10              | NH-Room & Meals Tax            | 161,000.00               | 173,978.02 | \$ 174,600.00            |   |  |
| 01-3353.10              | NH-HW Block Grant              | 128,000.00               | 138,344.76 | \$ 155,000.00            |   |  |
| 01-3354.10              | Water Pollution Project C-324  | 15,000.00                | 11,094.40  |                          |   |  |
| 01-3355.10              | Funds from other Government    |                          | 3,109.30   |                          |   |  |
| 01-3356.01              | State & Federal Forest Land    | 250.00                   | 233.59     | \$ 250.00                |   |  |
|                         |                                |                          |            |                          |   |  |
| 01-3357.10              | FEMA                           |                          | 1,695.56   | ۍ<br>د                   |   |  |
|                         |                                |                          |            |                          |   |  |
| 01-3401.20              | Planning Board Fees            | 1,500.00                 | 467.00     | \$ 1,000.00              |   |  |
| 01-3401.21              | Planning Board Sale Ordinances |                          |            |                          |   |  |
| 01-3401.24              | Planning Board Misc. Revenue   |                          |            |                          |   |  |
| 01-3401.26              | Planning Board Recording Fees  | 300.00                   | 430.00     | \$ 400.00                |   |  |
| 01-3401.28              | Planning Board Advertising     | 400.00                   | 400.00     | \$ 500.00                |   |  |
| 01-3401.29              | Planning Board Postage         | 400.00                   | 269.60     | \$ 500.00                |   |  |
|                         |                                |                          |            |                          |   |  |
| 01-3401.40              | Police Dept. Copies            | 1,650.00                 | 1,232.00   | \$ 1,100.00              |   |  |
| 01-3401.41              | Police Dept. Miscellaneous     | 4,000.00                 | 10,376.19  | \$ 3,700.00              |   |  |
| 01-3401.42              | Police Dept. Special Detail    |                          |            |                          |   |  |
|                         |                                |                          |            |                          |   |  |
| 01-3401.51              | Fire Department Services       | 20,000.00                | 17,932.00  | \$ 18,500.00             |   |  |
|                         |                                |                          |            |                          |   |  |
| 01-3401.80              | Welfare Reimbursements         |                          | 8,182.00   |                          |   |  |
|                         |                                |                          |            |                          |   |  |
| 01-3402.10              | Grand List                     |                          |            |                          |   |  |
| 01-3402-12              | Assessing Files                |                          |            |                          |   |  |
|                         |                                |                          |            |                          |   |  |

## Town of Canaan Revenue Budget 2013 1/9/2013

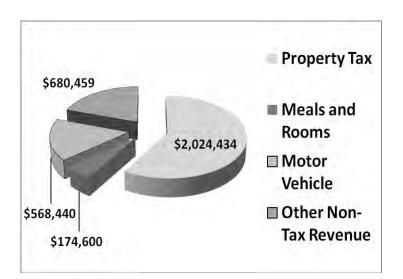
| Act. Number         Act. Name         2012 Budgeted         2012 WTD         Revenue         2012 WTD         Revenue         2013 Budgeted         8         75.00         75.00         5         75.00         75.00         6         75.00 <t< th=""><th></th><th></th><th></th><th></th><th></th><th>-</th><th></th></t<>  |              |                                      |               |           |               | -                   |     |
|--|--------------|--------------------------------------|---------------|-----------|---------------|---------------------|-----|
| er         Act. Name         Revenue         2012 YTD         Revenue         2           Dump Permits/Stickers         150.00         75.00         5         75.00           Junk Yard Permits/Stickers         11,000.00         8196.34         5         9,500.00           Sale of Scrap Metal         11,000.00         8196.34         5         9,500.00           Sale of Scrap Metal         11,000.00         8196.34         5         100.00           Batterios Fees         0.00         819.84         5         100.00           C&D Fees         100.00         819.84         5         100.00           TVComputer Fees         100.00         819.84         5         100.00           TVComputer Fees         100.00         82.25         7.500         5         5           TVComputer Fees         7,000.00         3,484.43         5         7,000.00           Sale of Property         4,000.00         3,484.43         7,000.00         5         260.00           Meeting House Rental         7,000.00         3,484.43         7,000.00         5         1,000.00           Sale of Property         29.00         3,580.00         5         4,000.00         5         1,000.00  |              |                                      | 2012 Budgeted |           | 2013 Budgeted |                     |     |
| $ \begin{array}{ c c c c c c c c c c c c c c c c c c c$  | Acct. Number |                                      | Revenue       | 2012 YTD  | Revenue       |                     |     |
| $ \begin{array}{ c c c c c c c c c c c c c c c c c c c$  |              |                                      |               |           | ه             |                     |     |
|  | 01-3404.10   | Dump Permits/Stickers                |               |           |               |                     |     |
| Sale of Scrap Metal         11,000.00         10,832.03         5,9,500.00           Sale of Mixed Recyclables         12,000.00         8,095.00         300.00           Appliances Fees         500.00         370.00         5,000         300.00           Appliances Fees         500.00         970.00         5,000         300.00           Tire Fees         0.00         8,050.00         5,000         5,000           Tire Fees         0.00         1,500.00         5,000         5,000           TVComputer Fees         0.00         8,020         5,000         5,000           TVComputer Fees         0.00         8,000         5,000         5,000           TVComputer Fees         0.00         8,000         5,000         5,000           TVComputer Fees         0.00         3,500         5,000         5,000           TS Misc.         29,00         3,500         5,000         5,000         5,000           Meeting House Rental         7,000.00         3,484.43         5,7,000         5,000         5,000           Meeting House Rental         7,000.00         3,484.43         5,7,000         5,000         5,000         5,000         5,000         5,4,000.00         5,000         5   | 01-3404.15   | Junk Yard Permits                    | 150.00        | 75.00     |               |                     |     |
| Sale of Mixed Recyclables         12,000.00         8,196.84         5         10,000.00           Batteries Fees         0.00         309.20         5         300.00           CADPlances Fees         0.00         970.00         5         300.00           CADPlances Fees         100.00         1,500.00         5         300.00           Fine Fees         100.00         1,500.00         5         1,000.00           Fine Fees         100.00         3,484.43         7,000.00         3,500.00           Property         28 of Property         4,000.00         3,484.43         7,000.00           Meeting House Rental         7,000.00         3,484.43         7,000.00         250.00           Interest on Investments         7,000.00         3,484.43         7,000.00         1,000.00           CORPA Insurance Retinds         7,000.00         7,000.00         1,0  | 01-3404.20   | Sale of Scrap Metal                  | 11,000.00     | 10,832.03 |               |                     |     |
|  | 01-3404.30   | Sale of Mixed Recyclables            | 12,000.00     | 8,196.84  | \$ 10         |                     |     |
| $ \begin{array}{ c c c c c c c c c c c c c c c c c c c$  | 01-3404.32   | Batteries Fees                       | 0.00          | 309.20    | ¢             |                     |     |
| C&D Fees         0.00         603.00         5         300.00           Tire Fees         Tire Fees         1,500.00         5         1,500.00           Tire Fees         1,500.00         5         1,500.00         5         1,500.00           Fronscent Blubs Fees         9         41.50         5         7,500           Propane Tanks Fees         9         41.50         5         7,000.00           Bropane Tanks Fees         9         41.50         5         7,000.00           Is Misc.         7,000.00         3,500.00         5,500.00         2,500.00           Meeting House Rental         7,000.00         3,434.43         5         7,000.00           Interest on Investments         7,000.00         3,434.43         5         7,000.00           Interest on Investments         7,000.00         3,434.43         5         7,000.00           Other Insurance Retunds         7,700.00         3,434.43         5         7,000.00           Other Insurance Retunds         10,600.00         17,716.04         5         10,000.00           Other Insurance Retunds         10         17,716.04         5         10,000.00           Intereston Investments         15,000.00         17,  | 01-3404.34   | Appliances Fees                      | 500.00        | 970.00    |               |                     |     |
| $ \begin{array}{ c c c c c c c c c c c c c c c c c c c$  | 01-3404.35   | C&D Fees                             | 0.00          |           | ج             |                     |     |
| $ \begin{array}{ c c c c c c c c c c c c c c c c c c c$  | 01-3404.36   | Tire Fees                            | 100.00        | 603.00    |               |                     |     |
| Florescent Blubs Fees         82.25         \$         75.00           Propane Tanks Fees         41.50         \$         50.00           TS Misc.         29.00         3,500.00         3,500.00           Sale of Property         29.00         3,500.00         3,500.00           Meeting House Rental         7,000.00         3,484.43         7,000.00           Meeting House Rental         7,000.00         3,484.43         7,000.00           Interest on Investments         7,000.00         3,484.43         7,000.00           Other Insurance Reimbursement         7,000.00         454.43         7,000.00           Other Misc. Revenue         15,000.00         17,716.04         10,000.00           I Lien Sale Premium         15,000.00         17,716.04         10,000.00           I Lien Sale Premium         15,000.00         3,5331,716.00         16,000.00   | 01-3404.37   | TV/Computer Fees                     |               | 1,500.00  | -             |                     |     |
| $ \begin{array}{ c c c c c c c c c c c c c c c c c c c$  | 01-3404.38   | Florescent Blubs Fees                |               | 82.25     |               |                     |     |
| $ \  \  \  \  \  \  \  \  \  \  \  \  \ $  | 01-3404.39   | Propane Tanks Fees                   |               | 41.50     | Ф             |                     |     |
|  | 013404.40    | TS Misc.                             |               | 29.00     | - \$          |                     |     |
| Sale of Property         3,500.00         3,500.00         5,000.00           Meeting House Rental         7,000.00         3,484.43         5,000.00         2,500.00           Interest on Investments         7,000.00         3,484.43         5,700.00         2,500.00           Property & Liability         3,484.43         5,700.00         3,484.43         7,000.00           Property & Liability         7,000.00         3,484.43         5,700.00         2,400.00           Other Insurance Retunds         454.37         5,700.00         2,400.00           Other Insurance Retunds         1,716.04         5,1000.00         2,000.00           Other Misc. Revenue         15,000.00         17,716.04         5,100.00         2,100.00           Lien Sale Premium         15,000.00         17,716.04         5,100.00         5,3531,716.00           Cemetery Expense Reimbursement         15,000.00         17,716.04         5,100.00         5,3531,716.00           Inansfers Trustee of Trust Funds         1,087,550.00         5,3531,716.00         5,3531,716.00         5,3531,716.00           Inansfers Trustee of Trust Funds         1,087,550.00         5,3531,736.00         5,3531,716.00         5,3531,716.00         5,3531,716.00           Inansfers Trustee of Trust Funds  |              |                                      |               |           |               |                     |     |
|  |              |                                      |               |           |               |                     |     |
| Meeting House Rental         395.00         250.00           Interest on Investments         7,000.00         3,484.43         5         7,000.00           Property & Liability         7,000.00         3,484.43         5         7,000.00           Other Investments         7,000.00         3,484.43         5         7,000.00           Other Investment         7,000.00         3,484.43         5         7,000.00           Other Investment         7,000.00         17,716.04         5         10,000.00           COBRA Insurance Reimbursement         15,000.00         17,716.04         5         16,000.00           Lien Sale Premium         15,000.00         17,716.04         5         16,000.00           Lien Sale Premium         15,000.00         17,716.04         5         16,000.00           Lien Sale Premium         15,000.00         17,716.04         5         16,000.00           Cemetery Expense Reimbursement         15,000.00         5         3,531,716.00         5         3,531,716.00           Intansfers Trustee of Trust Funds         1,087,550.00         5         3,531,716.00         5         3,531,716.00           Cemetery Expense Reimbursement         1,087,550.00         5         3,531,716.00         5  | 01-3501.10   | Sale of Property                     | 4,000.00      | 3,500.00  |               |                     |     |
| $ \begin{array}{                                    $  | 01-3501.11   | Meeting House Rental                 |               | 395.00    |               |                     |     |
| Property & Liability         Property & Liability           Other Insurance Refunds         0           Other Insurance Refunds         1           COBRA Insurance Refunds         1           Gifts/Donations         454.37           Gifts/Donations         15,000.00           Lien Sale Fremium         15,000.00           Lien Sale Fremium         17,716.04           Cemetery Expense Reimbursement         17,716.04           Transfers Trustee of Trust Funds         122,275.00           Transfers Trustee of Trust Funds         122,275.00           Grand Fund Total         1,087,550.00           Grand Fund Total         1,087,550.00           Grand Fund Total         1,087,550.00           S         3,503,626           S         3,503,626           Grand Fund Total         1,087,550.00           I         1,121,718,00           S         173,7939.05           S         1,77930.00           I         1,181,098.00   | 01-3502.10   | Interest on Investments              | 7,000.00      | 3,484.43  |               |                     |     |
| Other Insurance Refunds         Other Insurance Refunds         A           COBRA Insurance Reimbursement         E00000         100000           Offts/Donations         454.37         1000000           Offts/Donations         17,716.04         10,00000           Lien Sale Premium         17,716.04         10,00000           Lien Sale Premium         17,716.04         10,00000           Transfers Trustee of Trust Funds         122,275.00         164,00000           Transfers Trustee of Trust Funds         1,087,550.00         3,503,626         3,531,716.00           Grand Fund Total         1,087,550.00         3,323,330         3,477,933.00           Grand Fund Total         1,087,550.00         3,329,3362         3,477,933.00           Image: Strustee of Trust Funds         1,087,550.00         3,503,626         3,531,776.00           Image: Strustee of Trust Funds         1,087,550.00         3,503,626         3,531,779.30           Image: Strustee of Trust Funds         1,087,550.00         3,503,626         3,531,779.30           Image: Strustee of Trust Funds         S,177,793.00         S,177,933.00         3,477,933.00           Image: Strustee of Trust Funds         S,173,798.05         S,177,933.00         3,477,933.00   | 01-3506.20   | Property & Liability                 |               |           |               |                     |     |
| COBRA Insurance Reimbursement          454.37         1           Gifts/Donations         0ther Misc. Revenue         454.37         1000.00           Other Misc. Revenue         15,000.00         17,716.04         10,000.00           Lien Sale Premium         15,000.00         17,716.04         10,000.00           Transfers Trustee of Trust Funds         15,000.00         17,716.04         16,000.00           Transfers Trustee of Trust Funds         122,275.00         5,164,000.00           Grand Fund Total         1,087,550.00         5,3503,625         5,3531,716.00           Grand Fund Total         1,087,550.00         5,3533,625         5,371,716.00           Fransfers Trustee of Trust Funds         1,087,550.00         5,3533,626         5,371,716.00           Grand Fund Total         1,087,550.00         5,3733,300         5,377,333.00         5,377,333.00           Fransfers         1,121,3789.05         5,173,789.05         5,178,090.00         5,178,090.00  | 01-3506.30   | Other Insurance Refunds              |               |           |               |                     |     |
| Gifts/Donations         454.37         5         1,000.00           Other Misc. Revenue         454.37         5         1,000.00           Lien Sale Premium         17,716.04         5         10,000.00           Lien Sale Premium         17,716.04         5         16,000.00           Cemetery Expense Reimbursement         15,000.00         17,716.04         5         160,000.00           Transfers Trustee of Trust Funds         122,275.00         5         3531,716.00         5         3531,776.00           Grand Fund Total         1,087,550.00         5         3,503,625         5         3,477,933.00           Grand Fund Total         1,087,550.00         5         3,531,776.00         5         3,531,776.00           Fransfers Trustee of Trust Funds         1,087,550.00         5         3,531,776.00         5         3,531,776.00           Grand Fund Total         1,087,550.00         5         3,531,776.00         5         3,531,000           Homodol         5         173,789.05         5         3,477,933.00         5         5,778.300           Fund Fund Total         1,081,758.05         5         1,791,9315         5         1,719,098.00   | 01-3506.60   | <b>COBRA Insurance Reimbursement</b> |               |           |               |                     |     |
| Other Misc. Revenue         454.37         \$ 1,000.00           Lien Sale Premium         5,000.00         7,716.04         8         10,000.00           Cemetery Expense Reimbursement         15,000.00         17,716.04         5         16,000.00           Transfers Trustee of Trust Funds         122,275.00         5         160,000         0           Grand Fund Total         1,087,550.00         5         3,503,626         5         3,531,716.00           Grand Fund Total         1,087,550.00         5         3,503,626         5         3,531,716.00           Reader Fund Total         1,087,550.00         5         3,503,626         5         3,531,716.00           Reader Fund Total         1,087,550.00         5         3,503,626         5         3,531,716.00           Reader Fund Total         1,087,550.00         5         3,531,716.00         5         3,531,716.00           Reader Fund Total         1,087,550.00         5         3,531,716.00         5         3,531,716.00           Reader Fund Total         1,087,550.00         5         3,531,716.00         5         5,377,303.00           Reader Fund Total         1,087,550.00         5         1,718,1098.00         5         5,377,303.00   | 01-3508.20   | Gifts/Donations                      |               |           |               |                     |     |
| Lien Sale Premium         \$ 10,000.00           Cemetery Expense Reimbursement         15,000.00         17,716.04         \$ 16,000.00           Transfers Trustee of Trust Funds         122,275.00         \$ 160,000.00           Grand Fund Total         1,087,550.00         \$ 3,503,626         \$ 4,64,000.00           Image: Second Fund Total         1,087,550.00         \$ 163,000.00         \$ 164,000.00           Image: Second Fund Total         1,087,550.00         \$ 3,503,626         \$ 3,503,626         \$ 3,503,626         \$ 3,533,716.00           Image: Second Fund Total         1,087,550.00         \$ 1,37,789,037         \$ 3,533,330         \$ 5,373,330         \$ 1,181,098,300           Image: Second Fund Total         1,087,550.00         \$ 1,291,316         \$ 5,373,300         \$ 5  | 01-3509.10   | Other Misc. Revenue                  |               | 454.37    |               |                     |     |
| Cemetery Expense Reimbursement         15,000.00         17,716.04         \$         18,000.00           Transfers Trustee of Trust Funds         122,275.00         \$         160,000         \$           Grand Fund Total         1,087,550.00         \$         3,531,716.00         \$         164,000.00           Grand Fund Total         1,087,550.00         \$         3,533,526         \$         3,533,330           Image: Second Secon | 01-3509.11   | Lien Sale Premium                    |               |           |               |                     |     |
| Transfers Trustee of Trust Funds       122,275.00       \$ 160,000.00         Grand Fund Total       1,087,550.00       \$ 3,503,626       \$ 3,531,716.00         Grand Fund Total       1,087,550.00       \$ 3,503,626       \$ 3,531,716.00         Fund Total       1,087,550.00       \$ 3,503,626       \$ 3,531,716.00         Fund Fund Total       1,087,550.00       \$ 3,503,626       \$ 3,531,716.00         Fund Fund Total       1,087,550.00       \$ 3,529,837       \$ 3,477,933.00         Fund Fund Total       1,087,550.00       \$ 3,329,837       \$ 5,3778.00         Fund Fund Total       1,087,550.00       \$ 3,329,837       \$ 5,3778.00         Fund Fund Total       1,291,315       \$ 1,181,098.00       \$ 5,378.00   | 01-3509.12   | Cemetery Expense Reimbursement       | 15,000.00     | 17,716.04 |               |                     |     |
| Transfers Trustee of Trust Funds     122,275.00     5     160,000.00       Grand Fund Total     1,087,550.00     5     3,531,716.00       France     1,087,550.00     \$     3,531,716.00       France     1,087,550.00     \$     3,531,716.00       France     1,087,550.00     \$     3,531,716.00       France     1,087,550.00     \$     3,533,330       France     1,087,550.00     \$     3,533,330       France     1,087,550.00     \$     3,329,337       France     \$     1,73,789.05     \$       France     \$     1,291,315     \$       France     \$     1,291,315     \$  |              |                                      |               |           |               |                     |     |
| \$         194,000         \$         164,000.00           1,087,550.00         \$         3,503,626         \$         3,517,16.00           \$         3,329,837         \$         3,477,933.00         \$         5,477,933.00           \$         1,087,550.00         \$         3,5329,837         \$         3,477,933.00         \$         5,477,933.00           \$         1,737,980.05         \$         1,737,980.05         \$         5,3778.00         \$         5,373.00           \$         1,291,315         \$         1,181,098.00         \$         \$         1,291,315         \$         1,181,098.00   | 01-3916.10   | Transfers Trustee of Trust Funds     |               | ·         |               |                     |     |
| 1,087,550.00 \$ 3,503,626 \$ 3,531,716.00<br>\$ 3,329,837 \$ 3,477,933.00<br>\$ 173,789.05 \$ 53,783.00<br>\$ 1,291,315 \$ 1,181,098.00  |              |                                      |               |           |               | From 2012 Fund Bala | Ice |
| 3,329,837 \$ 3,477,933.00<br>173,789.05 \$ 53,783.00<br>1,291,315 \$ 1,181,098.00  |              | Grand Fund Total                     | 1,087,550.00  |           |               | Total Revenue       |     |
| 173,789.05 \$ 53,783.00<br>1,291,315 \$ 1,181,098.00   |              |                                      |               |           | 3,4           | _                   |     |
| 1,291,315 \$   |              |                                      |               |           |               | To Fund Balance     |     |
|  |              |                                      |               |           |               | Fund Balance        |     |
|  |              |                                      |               |           |               |                     |     |

### A Balanced Budget with No Increase in the Tax Rate

The total Budgeted Revenues of \$3,447,933 balances the proposed expenditures of the same amount.

The actual revenue received in 2012, including surplus and capital reserve funds totaled \$3,499,817. That amount exceeds our needs for next year by \$52,000.

The Town expects that the property tax revenue will increase about \$10,000 because of the new homes and buildings that have been added during the last 12 months. We do not expect that the non-tax revenue will decrease during 2013.



### Town of Canaan - Treasurer's Annual Report 2012

| Reference<br>Mascoma Savings Bank | Account #            | Beginning<br>Balance<br>12/31/2011     | Ending<br>Balance<br>12/31/2012  |                 |
|-----------------------------------|----------------------|--|----------------------------------|-----------------|
| General Account/Sweeps            | 323500830            | \$3,164,290.70                         | \$2,577,260.56                   |                 |
| Water & Sewer Checking            | 326513841            | \$13,468.99                            | \$53,651.20                      |                 |
| PD Outside Duty Savings           |                      | \$24,952.24                            | \$31,190.44                      |                 |
| Transfer Station CD               | 5834759<br>70104153  | . ,                                    | . ,                              |                 |
|                                   | 5907043              | \$5,935.16                             | \$5,947.07                       |                 |
| Rec Dept Savings                  | 5907045              | \$1,548.18                             | \$5,030.89                       |                 |
| NH Public Deposit                 |                      |  |                                  |                 |
| NHPDIP General Account            | NH-01-0475-0001      | \$8,170.00                             | \$8,178.82                       |                 |
| NHPDIP Rehab Reimburse            | NH-01-0475-0002      | \$27,102.33                            | \$27,131.58                      |                 |
| NHPDIP New Water & Sewer          | NH-01-0475-0004      | \$240,632.60                           | \$159,785.08                     |                 |
|                                   |                      | <i><b><i>q</i>2</b><i>10,02100</i></i> | <i><i><i>q</i>123,702100</i></i> |                 |
| Account(s) Totals:                |                      | \$3,486,100.20                         | \$2,868,175.64                   |                 |
| <b>D</b>                          |                      | \$50 <i>6 6</i> 35 53                  |                                  |                 |
| Receipts                          | : Selectmen          | \$586,637.73                           |                                  |                 |
|                                   | State of NH Deposits | \$331,248.57                           |                                  |                 |
|                                   | Tax Collector        | \$7,592,950.11                         |                                  |                 |
|                                   | Town Clerk           | \$586,180.84                           |                                  |                 |
|                                   | Water & Sewer        | \$157,542.94                           |                                  |                 |
|                                   | Police Department    | \$35,720.95                            |                                  |                 |
|                                   | Rec Dept             | \$14,061.00                            |                                  |                 |
|                                   | Interest Income      | <u>\$3,768.93</u>                      |                                  |                 |
| Total Receipts                    | :                    | \$9,308,111.07                         |                                  |                 |
| Total Disbursements               | :                    | -\$9,926,035.63                        |                                  |                 |
| Ending Balance                    | :                    | \$2,868,175.64                         | \$2,868,175.64                   |                 |
| Interest                          |                      |  | Disbursements                    |                 |
|                                   |                      |  |                                  |                 |
| General Account                   | \$3,475.56           | -                                      | Manifests                        | -\$9,664,512.15 |
| Water & Sewer checking            | \$0.00               |  | Void Checks                      | \$6,496.11      |
| PD Outside Duty Account           | \$19.75              |  | NHPDIP GA                        | \$0.00          |
| Transfer Station CD               | \$11.91              |  | NHDIP W&S                        | -\$95,402.76    |
| Rec Dept Account                  | \$2.10               |  | MSB W&S                          | -\$102,983.47   |
| NHPDIP 0001                       | \$8.82               |  | MSB PD OD Acct.                  | -\$28,952.50    |
| NHPDIP 0002                       | \$29.25              |  | Rec Dept                         | -\$10,580.39    |
| NHPDIP 0004                       | \$221.54             |  | Adjustments                      | -\$30,100.47    |
| Total Interest YTD:               | \$3,768.93           | 1                                      | Fotal Disbursements:             | -\$9,926,035.63 |

Kendra Withington, Treasurer

Date: 12/31/2012

### **Canaan Conservation Commission Treasurer's Annual Report - 2012**

| Reference          | Account   | Beginning<br>Balance<br>12/31/2011                            | Ending<br>Balance<br>12/31/2012 |
|--------------------|---|---|---------------------------------|
| NH Public Deposit  |   |   |                                 |
| Conservation Fund  | NH010475-0003   | \$34,193.90   | \$44,240.21                     |
|                    | Total in Accounts:  | \$34,193.90   | \$44,240.21                     |
|                    | Receipts:<br>Conservation Income<br>Conservation Expenses<br>Interest Income<br>Total Receipts: | \$10,000.00<br>\$0.00<br><u>\$46.31</u><br><b>\$10,046.31</b> |                                 |
|                    | Disbursements:  |   |                                 |
|                    | Ending Balance:   | <u>\$44,240.21</u>  | <u>\$44,240.21</u>              |
| ndro Withington Tr | oosuror   | Date: 12/31/2012  |                                 |

Kendra Withington, Treasurer

Date: 12/31/2012

### **2012 Debt Service**

|               | Total              | \$3,337.50 \$18,337.50 |
|---------------|--------------------|------------------------|
|               | Interest           | \$3,337.50             |
|               | Principal Interest | \$15,000.00            |
| Loan          | Balance            | \$45,000.00            |
| Interest      | Rate               | 5.5%                   |
|               | Name               | Water System Bond      |
| Loan Maturity | Date               | 2015                   |
| Loan          | Date               | 1995                   |

Total \$45,000.00 \$15,000.00 \$3,337.50 \$18,337.50

### TRUSTEES OF THE TRUST FUNDS 2012 REPORT

The monies which the trustees of trust funds are responsible for fall into two categories: capital reserve funds, and perpetual care or special purpose trusts.

The Town capital reserve funds, as well as the school district capital reserve accounts and scholarship funds are invested with the New Hampshire Public Deposit Investment Pool (NHPDIP). The details of the activity for these accounts for calendar 2012 are on the pages following this narrative.

The other trusts, primarily cemetery perpetual care funds, are held in an investment account with the Charter Trust Company providing investment management, recordkeeping and state reporting services to the trustees. A report of the cemetery and other perpetual trusts for 2012 is attached.

The specific detail of each individual underlying fund is too lengthy to print in the town report. However, all of the trustees are well as the town administrator, receive periodic detailed statements from Charter Trust Company. We would be pleased to provide further information to anyone interested.

TRUSTEES OF THE TRUST FUNDS Cynthia J. Neily, Clerk David Webster Sadie Wells

| Bal. 12/31/12  | 234,923.26<br>201.49                           | 66,147.10<br>5.854.82                  | 79,676.51        | 264.46<br>1,352.17                              | 80,462.28             | 9,666.65         | 8,279.43<br>464 13            | 487,292.30            | 47,232.29<br>10,837.75<br><b>58,070.04</b>  | 17,862.38<br>48,393.63<br>15,069.34<br>172,312.92<br>81,866.10<br>38,948.63<br>272,662.06<br><b>647,115.06</b>  |
|----------------|--|--|------------------|---|-----------------------|------------------|-------------------------------|-----------------------|---|---|
| Interest       | 275.24   | 45.80<br>6.51                          | 86.68            | 12.88   | 117.29                | 0.05             | 9.10                          | 553.55                | 50.50<br>25.19<br><b>75.69</b>  | 19.34<br>52.80<br>16.24<br>190.62<br>89.15<br>89.15<br>6 <b>86.25</b>   |
| Withdrawals    | 22,713.36                                      | 15,000.00                              |                  | 18,500.00                                       | 107,275.00            | 1,080.00         |                               | 164,568.36            | <u>16,193.08</u><br><b>16,193.08</b>  | 7,835.00<br>7,835.00  |
| Additions      |  | 40,000.00                              |                  | 10,780.00                                       | 80,000.00             | 10,000.00        |                               | 140,780.00            | 1,000.00<br><b>1,000.00</b>   | <u>25,000.00</u><br>25,000.00   |
| Balance 1/1/12 | 257,361.38<br>201.49                           | 41,101.30<br>5.848.31                  | 79,589.83        | 264.46<br>9,059.29                              | 107,619.99            | 746.60           | 8,270.33<br>464 13            | 510,527.11            | 46,181.79<br><u>27,005.64</u><br><b>73,187.43</b>   | ids<br>17,843.04<br>48,340.83<br>15,053.10<br>179,957.30<br>81,776.95<br>38,906.23<br>38,906.23<br>38,906.23<br>629,263.81  |
| Fund Name      | Bridge Repair & Maintenance<br>Fire House Fund | Fire Truck Fund<br>Hiøhwav Garage Fund | Landfill Closure | Library Renovation<br>Meetinghouse Preservation | New Highway Equipment | Revaluation Fund | Road Construction/Maintenance | Total Capital Reserve | <u>Expendable Funds</u><br>Cemetery Maintenance<br>Williams Field Fund<br><b>Total Expendable</b> | <u>Mascoma Valley Regional S/D Funds</u><br>Accreditation<br>Computers<br>Long Range Planning<br>Facilities<br>Major Systems Reserve<br>Replace Cafeteria Equipment<br>Special Education Fund<br>Total MVRSD Reserves |

# 2012 TOWN OF CANAAN CAPITAL RESERVE FUNDS

# 2012 TOWN OF CANAAN CAPITAL RESERVE FUNDS

| as Fund     20       ds Fund     1       rship     6       an Scholarship     6       an Scholarship     4       Scholarship     11       st     11       st     6       arship     11       arship     11       st     11       arship     11       arship     11       scholarship     13       arship     13       scholarship     3       Jarship     3       Jarship     3       Jarship     3       Jarship     3       Jarship     1,296 | AVRSD Scholarship Funds<br>Prancis I Bushee | 0.38         |            |            |         | 0 38         |
|---|---|--------------|------------|------------|---------|--------------|
| $\begin{array}{cccccccccccccccccccccccccccccccccccc$  | ey  | 20,064.11    |            |            | 21.80   | 20,085.91    |
| 7,931.11       500.00 $6.497.53$ $2.013.19$ $500.00$ $6.497.53$ $2.013.19$ $2.000.00$ $8.899.81$ $3.527.45$ $500.00$ $4.899.81$ $4.899.81$ $500.00$ $8.90.81$ $4.899.81$ $500.00$ $8.90.81$ $11,226.19$ $500.00$ $6.461.72$ $5.00.00$ $5.00.00$ $1.417.26$ $1.417.26$ $1.417.26$ $1.86.04$ $1.296,066.20$ $168,793.19$ $1.000.00$ <b>np</b> $83,087.85$ $2.013.19$ $1.000.00$ <b>nip</b> $83,087.85$ $2.013.19$ $194,696.44$ $14$               | ounds Fund                                  | 1,752.66     |            | 100.00     | 2.19    | 1,654.85     |
| $ \begin{array}{cccccccccccccccccccccccccccccccccccc$   |   | 7,931.11     |            | 500.00     | 8.59    | 7,439.70     |
| arship $3,527,45$ $500.00$ ship $4,899.81$ $5,60.00$ ship $11,226.19$ $5,461.72$ rship $15,705.49$ $2,000.00$ $1,417.26$ $1,417.26$ $186.04$ $3.418.10$ $6,100.00$ ip $83,087.85$ $2,013.19$ $0,005.20$ $168,793.19$ $19,4,696.44$  | olarship                                    | 6,497.53     | 2,013.19   | 2,000.00   | 8.94    | 6,519.66     |
| ship $4,899.81$ ship $11,226.19$ $6,461.72$ $6,461.72$ $15,705.49$ $2,000.00$ $1,417.26$ $1,417.26$ $186.04$ $3.418.10$ $3.418.10$ $6,100.00$ ip $8,3087.85$ $2,013.19$ $1,296,066.20$ $168,793.19$ $19,4,696.44$   | stman Scholarship                           | 3,527.45     |            | 500.00     | 3.45    | 3,030.90     |
|   | lbell                                       | 4,899.81     |            |            | 5.40    | 4,905.21     |
| $ \begin{array}{cccccccccccccccccccccccccccccccccccc$   | nan Scholarship                             | 11,226.19    |            |            | 12.21   | 11,238.40    |
| $\begin{array}{cccccccc} {\rm rship} & 15,705.49 & 2,000.00 \\ & 1,417.26 & & & & & & & & & \\ & 186.04 & & & & & & & & & \\ & 3.418.10 & & & & & & & & & & & \\ & & 3.087.85 & & & & & & & & & & & & & & & & & & &$  | Trust                                       | 6,461.72     |            |            | 6.91    | 6,468.63     |
| $\begin{array}{cccccccccccccccccccccccccccccccccccc$  | liffe Scholarship                           | 15,705.49    |            | 2,000.00   | 16.98   | 13,722.47    |
| 186.04         186.04           3.418.10         3.418.10           83,087.85         2,013.19         6,100.00           rUNDS         1,296,066.20         168,793.19         194,696.44         12   | cholarship                                  | 1,417.26     |            |            | 0.81    | 1,418.07     |
| $\begin{array}{c ccccccccccccccccccccccccccccccccccc$   | Jrange                                      | 186.04       |            |            |         | 186.04       |
| 83,087.85 2,013.19 6,100.00<br>1,296,066.20 168,793.19 194,696.44 14  | scholarship                                 | 3,418.10     |            | 1,000.00   | 3.73    | 2,421.83     |
| 1,296,066.20 $168,793.19$ $194,696.44$ $1$  | <b>O</b> Scholarship                        | 83,087.85    | 2,013.19   | 6,100.00   | 91.01   | 79092.05     |
|   | <b>FAL ALL FUNDS</b>                        | 1,296,066.20 | 168,793.19 | 194,696.44 | 1406.50 | 1.271.569.45 |

Town of Canaan, Common Fund MS-9, December 2012

### PRINCIPAL - ACCT # 5233000094

CHARTER

|                                 |              |              | Ш                    | ΡR                    | INCIPAL -    | PRINCIPAL - ACCT # 5233000094 | 33000094 |                 | INCO       | WE - ACC1      | INCOME - ACCT # 5233000094 | 0094            |                 |
|---------------------------------|--------------|--------------|----------------------|-----------------------|--------------|-------------------------------|----------|-----------------|------------|----------------|----------------------------|-----------------|-----------------|
|                                 |              |              |                      | B AL ANCE             | 7            | YTD TOTALS                    |          | BALANCE         | B AL ANCE  | <b>УТ</b> Р ТО | YTD TOTALS                 | BALANCE         |                 |
| DATE TRUST NAME                 | PURPOSE      | , HOW TO     | % of<br>FOTAL<br>DEC | PRINCIPAL<br>01/01/11 | NEW<br>FUNDS | GAIN/<br>LOSS                 | EXPEND   | YEAR END<br>DEC | 01/01/11   | NET<br>INCOME  | TRANS/<br>EXPEND           | YEAR END<br>DEC | & INCOME<br>DEC |
|                                 |              |              |                      |                       |              |                               |          |                 |            |                |                            |                 |                 |
| Whittier, Simeon/ Birch Corner  | Birch Comer  | Stcks & Bnds | 0.00                 | 310.23                | 0.00         | (0.67)                        | 0.00     | 309.56          | 15.73      | 15.07          | (15.06)                    | 15.74           | 325.30          |
| Canaan Street Cemetery          | See schedule | Stcks & Bnds | 0.18                 | 104,085.75            | 0.00         | (226.27)                      | 0.00     | 103,859.48      | 25,247.63  | 5,056.58       | (6,962.79)                 | 23,341.42       | 127,200.91      |
| Bicentennial Comm.              | Cobble Hill  | Stcks & Bnds | 00.00                | 309.48                | 0.00         | (0.67)                        | 0.00     | 308.80          | 75.51      | 15.03          | 0.83                       | 91.38           | 400.18          |
| Atwell / Jones                  | Cemetery     | Stcks & Bnds | 00.00                | 1,096.82              | 0.00         | (2.38)                        | 0.00     | 1,094.44        | 191.00     | 53.28          | (32.30)                    | 211.98          | 1,306.42        |
| Sawyer Hill Cemetery            | See schedule | Stcks & Bnds | 0.01                 | 7,087.19              | 0.00         | (15.41)                       | 00.00    | 7,071.78        | 346.31     | 344.30         | (330.97)                   | 359.64          | 7,431.42        |
| St. Mary's Cemetery             | See schedule | Stcks & Bnds | 0.00                 | 2,825.34              | 0.00         | (6.14)                        | 0.00     | 2,819.20        | 138.26     | 137.26         | (132.15)                   | 143.37          | 2,962.56        |
| West Canaan Cem/ South Rd       | See schedule | Stcks & Bnds | 0.06                 | 26,999.72             | 0.00         | (58.69)                       | 0.00     | 26,941.02       | 15,175.35  | 1,311.67       | (575.10)                   | 15,911.93       | 42,852.95       |
| Wells Cemetery                  | See schedule | Stcks & Bnds | 0.38                 | 167,661.74            | 0.00         | (364.47)                      | 0.00     | 167,297.27      | 100,217.99 | 8,145.16       | (8,089.19)                 | 100,273.96      | 267,571.23      |
| West Farms                      | See schedule | Stcks & Bnds | 0.01                 | 4,723.56              | 00.00        | (10.27)                       | 00.00    | 4,713.29        | 230.74     | 229.47         | (220.52)                   | 239.69          | 4,952.98        |
| Canaan St.Wells Annex           | Development  | Stcks & Bnds | 0.04                 | 19,285.91             | 00.00        | (41.92)                       | 00.00    | 19,243.99       | 9,806.43   | 936.93         | (353.55)                   | 10,389.80       | 29,633.79       |
| Martha Heiman Bond Cemet        | Care         | Stcks & Bnds | 00.00                | 1,818.96              | 0.00         | (3.95)                        | 0.00     | 1,815.01        | 985.53     | 88.37          | 5.98                       | 1,079.87        | 2,894.88        |
| General                         | Cemetery     | Stcks & Bnds | 0.00                 | 0.54                  | 0.00         | (00.0)                        | 0.00     | 0.54            | 0.72       | 0.03           | 0.00                       | 0.75            | 1.28            |
| Canaan Free Hospital            | Hospital     | Stcks & Bnds | 0.06                 | 30,724.92             | 0.00         | (66.79)                       | 0.00     | 30,658.13       | 11,317.02  | 1,492.64       | 90.09                      | 12,899.76       | 43,557.89       |
| Currier Fund                    | Library      | Stcks & Bnds | 0.03                 | 21,774.88             | 0.00         | (47.34)                       | 0.00     | 21,727.55       | 1,062.43   | 1,057.84       | 49.33                      | 2,169.61        | 23,897.15       |
| Town Library                    | Library      | Stcks & Bnds | 0.02                 | 12,331.97             | 0.00         | (26.81)                       | 0.00     | 12,305.16       | 601.69     | 599.10         | 27.94                      | 1,228.73        | 13,533.90       |
| Literary Fund                   | Literature   | Stcks & Bnds | 0.01                 | 3,509.87              | 0.00         | (2.63)                        | 0.00     | 3,502.24        | 171.25     | 170.51         | 230.04                     | 571.80          | 4,074.04        |
| Town of Canaan                  | Town         | Stcks & Bnds | 0.01                 | 3,359.85              | 0.00         | (7.30)                        | 0.00     | 3,352.55        | 163.94     | 163.22         | 7.61                       | 334.77          | 3,687.32        |
| Davis, Emeline                  | Water        | Stcks & Bnds | 0.14                 | 2,153.33              | 0.00         | (4.68)                        | 0.00     | 2,148.65        | 95,981.31  | 104.61         | (2,897.85)                 | 93,188.07       | 95,336.72       |
| Friends of Mascoma School       |              | Stcks & Bnds | 0.01                 | 3,952.51              | 0.00         | (8.59)                        | 0.00     | 3,943.91        | 4,939.54   | 192.02         | 18.94                      | 5,150.50        | 9,094.42        |
| Historical Museum               | Museum Fund  | Stcks & Bnds | 0.00                 | 1,702.98              | 0.00         | (3.70)                        | 0.00     | 1,699.27        | 1,437.12   | 82.73          | 6.70                       | 1,526.55        | 3,225.83        |
| R. Colburn Estate               | Cem Gen Use  | Stcks & Bnds | 0.00                 | 1,441.68              | 0.00         | (3.13)                        | 0.00     | 1,438.55        | 275.06     | 70.04          | 3.71                       | 348.80          | 1,787.35        |
| Mildred Nixon Unrestricted Fund |              | Stcks & Bnds | 0.02                 | 0.00                  | 12,000.00    | (0.88)                        | 0.00     | 11,999.12       | 0.00       | 137.49         | (2.32)                     | 135.17          | 12,134.28       |
|                                 |              | 10           | FOTAL                | 417,157.21            | 12,000.00    | (907.72)                      | 0.00     | 428,249.49      | 268,380.55 | 20,403.37      | (19,170.63)                | 269,613.29      | 697,862.78      |
|                                 |              |              | I                    |                       |              |                               |          | Ĩ               |            |                |                            |                 | Ĩ               |

| Balance         Balance         Balance           1231         Description of Investment         of Year           1233         Jonal Money Market Funds         of Year           Amret Funds         10000         US IREASURY MOTES         0264 BB           9905         GOVERNMENT IN MKI FD 033         Total Money Market Funds         0264 BB           7000         US IREASURY MOTES         4500%         097 I67 In 0334 BB         03264 BB           70100         US IREASURY MOTES         4500%         097 I67 In 0334 BB         03264 BB           70100         US IREASURY MOTES         500%         007 I75 IN         1355 21           7016         EED MALL MICE ESSN #6887         500%         097 I67 IN         1355 21           7016         EED MALL MICE ESSN #7880655         500%         07 I75 IN         1355 21           7011         DESCIPTION LOAK WOLE SSN #78851         1356 BB         1355 21         1356 BB           7011         DELINC         DELINC         500%         07 I75 B         1356 BB           7010         DELINC         DEND         DELINC         1355 22         1356 BB         1357 40           7000         DELINC         NULES ESSN #7 ESSN #7 ESSO         0300% 07 175 23         23   | Proceeds<br>from<br>from           Purchases         Sales           0.00         0.00           0.00         0.00           0.00         0.00           0.00         0.00           0.00         0.00           0.00         0.00           0.00         0.00           0.00         0.00           0.00         156.03           0.00         2.56.44           0.00         256.684           0.00         256.684           0.00         256.668           0.00         0.00           0.00         0.00           0.00         0.00           0.00         0.00           0.00         0.00           0.00         0.00           0.00         0.00           0.00         0.00           0.00         0.00 | s         Gain/<br>(Loss)           from Sales         000           0         000           0         000           0         000           0         000           0         000           0         000           0         000           0         000           1         128           1         128           1         13009           1         143009           1         143009           1         143009           1         143009           1         143009           1         143009           1         143009           1         143009           1         143009           1         143009           1         143009           1         143009 | Adjust.<br>to Book<br>Value<br>0.00<br>0.00<br>0.00<br>0.00<br>0.00<br>0.00<br>0.00<br>0. | Balance<br>End of<br>Year<br>49,804.81<br>49,804.81<br>49,804.81<br>49,804.83<br>10,348.83<br>10,348.83<br>10,348.83<br>10,348.83<br>10,348.83<br>10,348.83<br>7,699.09<br>7,699.09<br>17,697.09<br>58,866.80<br>58,866.80   | Income         I           During         Vear           Year         460.00           6.39         6.39           6.39         6.39           6.30         6.33           6.310.00         900.00           900.000         61.05           337.22         337.23           337.57         337.57 | *   | Year End<br>Market<br>Value<br>49,804.81<br>49,804.81<br>11,271.10<br>731.50<br>6,731.50<br>6,731.50<br>6,731.50<br>6,731.50<br>6,731.50<br>6,731.50<br>6,731.50<br>6,732.81<br>8,2381.8<br>19,228.94<br>19,228.94<br>19,228.94<br>0,62,842.94 |
|--|--|--|---|--|--|---|--|
| Description of Investment         Orean           3:0VERNMENT II MMRT FD 033         Total Money Market Funds         40.264.86           5: TREASURY NOTES         Total Money Market Funds         40.264.86           5: TREASURY NOTES         Total Money Market Funds         40.264.86           10: Total US         Total WS         7000         40.264.86           10: Total US         Total US         7000         40.264.86           10: Total US         Total US         7000         40.264.86           10: Total US         Total US         7000         2015.940           10: Total US         40.000         80.010         110.348.85           10: Nati UNICE ASSN #798055         50.005         0501120         31.645.22           10: Nati UNICE ASSN #79.852.4         50.005         0501120         31.645.22           10: ALMORE LOAN MC #7005         50.005         0501120         31.645.22           HUNCE LOAN MC #7000         50.005         0501151         21.743         31.773           HUNCE CARN MC #7000         50.005         0501152         24.400         21.773         21.773         21.741         21.773         21.741         21.773         21.741         21.774         21.774         21.774         21.774   |  |  | Aa a  | Year<br>49804.81<br>49,804.81<br>10,348.83<br>10,348.83<br>10,348.83<br>20,159.40<br>683.70<br>6,533.07<br>6,533.07<br>6,533.07<br>6,533.07<br>6,533.07<br>6,533.07<br>6,533.07<br>6,533.07<br>6,533.07<br>6,533.07<br>6,533.07<br>6,533.07<br>6,533.07<br>7,699.09<br>7,699.09<br>7,699.09<br>7,699.09<br>7,699.09<br>7,699.09<br>7,699.09<br>7,699.09<br>7,699.09<br>7,699.09<br>7,699.09<br>7,699.09<br>7,699.00<br>7,699.00<br>7,699.00<br>7,699.00<br>7,699.00<br>7,699.00<br>7,699.00<br>7,699.00<br>7,699.00<br>7,699.00<br>7,699.00<br>7,699.00<br>7,699.00<br>7,699.00<br>7,699.00<br>7,699.00<br>7,699.00<br>7,699.00<br>7,699.00<br>7,699.00<br>7,699.00<br>6,699.00<br>7,699.00<br>7,699.00<br>7,699.00<br>7,699.00<br>7,699.00<br>6,699.00<br>7,699.00<br>6,699.00<br>6,699.00<br>6,699.00<br>6,699.00<br>7,699.00<br>6,699.00<br>6,699.00<br>6,699.00<br>6,699.00<br>6,699.00<br>6,699.00<br>6,699.00<br>6,699.00<br>6,699.00<br>6,699.00<br>6,699.00<br>6,699.00<br>6,699.00<br>7,699.00<br>6,699.00<br>7,699.00<br>6,699.00<br>7,699.00<br>6,699.00<br>7,699.00<br>7,699.00<br>7,699.00<br>7,699.00<br>7,699.00<br>7,699.00<br>7,699.00<br>7,699.00<br>7,699.00<br>7,699.00<br>7,699.00<br>7,699.00<br>7,699.00<br>5,698.00<br>7,699.00<br>5,698.00<br>5,698.00<br>7,699.00<br>5,698.00<br>5,698.00<br>5,698.00<br>5,698.00<br>5,698.00<br>5,698.00<br>5,698.00<br>5,698.00<br>5,698.00<br>5,698.00<br>5,699.00<br>5,699.00<br>5,699.00<br>5,699.00<br>5,699.00<br>5,699.00<br>5,699.00<br>5,699.00<br>5,699.00<br>5,699.00<br>5,699.00<br>5,699.00<br>5,699.00<br>5,699.00<br>5,699.00<br>5,699.00<br>5,699.00<br>5,699.00<br>5,699.00<br>5,699.00<br>5,699.00<br>5,699.00<br>5,699.00<br>5,699.00<br>5,699.00<br>5,699.00<br>5,699.00<br>5,699.00<br>5,699.00<br>5,699.00<br>5,699.00<br>5,699.00<br>5,699.00<br>5,699.00<br>5,699.00<br>5,699.00<br>5,699.00<br>5,699.00<br>5,699.00<br>5,699.00<br>5,699.00<br>5,699.00<br>5,699.00<br>5,699.00<br>5,699.00<br>5,699.00<br>5,699.00<br>5,699.00<br>5,699.00<br>5,699.00<br>5,699.00<br>5,699.00<br>5,699.00<br>5,699.00<br>5,699.00<br>5,699.00<br>5,699.00<br>5,699.00<br>5,699.00<br>5,699.00<br>5,699.00<br>5,699.00<br>5,699.00<br>5,699.00<br>5,699.00<br>5,699.00<br>5,699.00<br>5,699.00<br>5,699.00<br>5,699.00<br>5,699.00<br>5,699.00<br>5,699.00<br>5,699.00<br>5,699.00<br>5,699.00<br>5,699.00<br>5,699.00<br>5,699.00<br>5,699.00<br>5,699.00<br>5,699.00<br>5,699.00<br>5,699.00<br>5,699.00<br>5,699.00<br>5,699.00<br>5,699.00<br>5,699.00<br>5,699.00<br>5,699.00<br>5,699.00<br>5,699.00<br>5,699.00<br>5,699.00<br>5,699.00<br>5,699.00<br>5,699.00<br>5,699.00<br>5,699.00<br>5,699.00<br>5,699.00<br>5,699.00<br>5,699.00<br>5,699.00<br>5,699.00<br>5,699.00000000000000000000000000000000000 | Year<br>6.39<br>6.39<br>6.39<br>450.00<br>450.00<br>900.00<br>61.05<br>372.22<br>363.80<br>372.22<br>361.05<br>372.22<br>377.22<br>271.67  | 888<br>866<br>866<br>866<br>866<br>866<br>866<br>866<br>866<br>866  | Value<br>9,980-481<br>49,80-481<br>11,271,10<br>11,271,10<br>7,199,59<br>8,328,18<br>8,328,18<br>19,259<br>6,2842,94<br>0.00<br>6,2842,94  |
| SOVERNMENT I I MMKT FD 033         Total Money Market Funds         40.264 86           JS TREASURY NOTES         10.31M         40.264 86           JC and US Treasury Obligations         4500%         02/15/16         10.348.83           TED HOME LOAN INFG         600%         09/16/13         20159.40           EDERAL HOM MRTG         4500%         09/16/13         20159.40           EDERAL HOM MRTG         4500%         09/16/13         20159.84           EDERAL HOM MRTG         4500%         09/16/13         20159.84           EDERAL HOM MRTG         500%         09/10/12         1/13/35.21           ED NATL INTGE ASSN #998055         500%         09/10/12         1/13/35.21           ED NATL INTGE ASSN #9798055         500%         09/10/12         1/13/35.21           HUNC RF REMIC         Total U.S. Treasury Agencies         84.422.34         2/17/34           HUNC RF REMIC         Total U.S. Treasury Agencies         84.422.34         2/17/34         2/17/34           HUNC RF REMIC         Total U.S. Treasury Agencies         0/10/14         1/17/56         0/10/16           HUNC RF REMIC         Total U.S. Treasury Agencies         0/10/17         1/17/50         0/11/16           DELL NC         Total U.S. Treasury Agencise  |  |  |   | 49,804.81<br>49,804.81<br>10,348.83<br>10,348.83<br>10,348.83<br>683.70<br>6533.70<br>6,533.70<br>6,593.09<br>7,699.09<br>17,467.78<br>7,699.09<br>17,467.78<br>5,886.80<br>58,886.80  | 6.39<br>6.39<br>6.39<br>450.00<br>450.00<br>900.00<br>601.05<br>61.05<br>372.22<br>363.80<br>363.80<br>494.00<br>977.74<br>277.72  |   | 49,804.81<br>49,804.81<br>11,271.10<br>20,608.80<br>6,745,95<br>7,199.59<br>7,199.59<br>19,228.18<br>19,228.48<br>0,000  |
| 10000         ISTREASURY NOTES<br>Toold US TREASURY Objections         4500%         02715/16         10348.83           70000         FEDERAL HOME LOAN MRIC<br>65000         0971/61         1355.24         10348.55           6515         FED NALIL MICE SSN #998060         6000%         0671/10         1355.24           6515         FED NALIL MICE SSN #998060         0671/10         1355.24         1355.24           6515         FED NALIL MICE SSN #998060         071/17         1355.24         1355.24           615         FED NALIL MICE SSN #978050         071/17         1355.24         1355.24           7,616         FED NALIL MICE SSN #978051         5.000%         071/15/18         10.348.55           7,616         FED HOME LOAN MCE #00171         5.000%         071/15/18         10.349.50           0         RIMERY CLARK CORP         5.000%         070/17/12         10.349.50           0         NIMERY CLARK CORP         5.000%         071/15/18         30.24100           0.0000         DELLINC         10.0409         071/16/17         30.24100           0.0000         DELLINC         0.0101/15/14         31.22.64         0.000           0.0000         DELLINC         0.0206         071/16/17         31.22.61  |  |  | 01 (- 11)   | 10.348.83<br>10.348.83<br>20.159.40<br>6.83.70<br>6.523.07<br>6.523.07<br>7.599.09<br>7.467.78<br>7.7467.78<br>7.7467.78<br>7.58.86.80   | 450.00<br>450.00<br>900.00<br>61.05<br>372.22<br>363.80<br>494.00<br>977.74  | 11,561,70<br>11,561,70<br>21,390,60<br>11,412,94<br>8182,952<br>11,207,96<br>11,207,96<br>11,207,96<br>11,207,96<br>11,207,96<br>11,207,96<br>12,3835,78<br>90,534,29 | 11.271.10<br>11.271.10<br>20.608.80<br>5.745.93<br>7.199.59<br>8.328.18<br>19.228.94<br>0.00<br>62,842.94  |
| 20000         EDERAL HOME LOAN NEK         5015         600%         09716/13         20159 40           665         EDERAL HOME LOAN NEK         600%         09717/18         1355 71           6515         ED NALL MICE ASSN #918307         5 000%         09717/18         1355 71           6,337         ED NALL MICE ASSN #918307         5 000%         0717/12         1355 71           7,16         ED NALL MICE ASSN #918307         5 000%         0717/12         1038 46           7,16         ED NALL MICE ASSN #918307         5 000%         0717/12         1038 46           7,16         ED NALL MICE ASSN #918307         5 000%         0717/12         1038 46           0         HLM GEF REMIC         ALONE CARP         500%         0717/15         51175 44           0.00         NUME REV CLARE CORP         0.255 00%         0717/16         10.459 50         0717/16           0.00         NUME REV CLARE CORP         0.000         0.0017/27         21.340         204000           0.00         NUME REV CLARE CORP         0.000         0.0171/16         20.499 50         20717/16         20.4400           0.00         NUME REV CLARE CORP         0.000         0.0017/17         31.126         2000         2000   | <del>~</del> 0 0   | E 23   | 0,6 8   | 20,159,40<br>6,283,70<br>6,283,07<br>6,593,76<br>7,699,09<br>17,467,78<br>(0,00)<br>58,886,80  | 900.00<br>61.05<br>372.22<br>363.80<br>494.00<br>977.74<br>271.67  | 21,390,60<br>1,475,03<br>11,41294<br>8,829,52<br>11,207,96<br>23,835,78<br>12,382,46<br>90,534,29   | 20,608.80<br>731.50<br>6,745.93<br>7,199.59<br>8,328.18<br>19,228.94<br>0.00<br>62,842.94  |
| abs         FLEAR_TICNECTAMENT COMPARIANCE COMPAGE TO THE COMPAGE STATING STAT | - 0 0  | (C) 1)   |   | 6,593.07<br>6,593.07<br>6,593.76<br>7,699.09<br>17,467.78<br>(0.00)<br>58,886.80   | 01.05<br>372.22<br>363.80<br>494.00<br>977.74<br>271.67  | 11,475,05<br>11,412,94<br>8,829,52<br>11,207,96<br>23,835,78<br>12,382,46<br>90,534,29  | 6,745,93<br>7,199,59<br>8,328,18<br>19,228,94<br>0.00<br>62,842.94   |
| 6537 EE NALLIMICE ASSN #916397         500%         65/17         8168.35           7616 EE NALLIMICE ASSN #92824         500%         6/07/122         10.88.45           176.2 EE NALL MICE ASSN #928524         500%         0/07/122         10.308.45           176.2 EE NALL MICE ASSN #928524         500%         0/07/122         10.308.45           176.2 EE NALL MICE ASSN #928524         500%         0/07/122         10.303.46           10.000         DELL INC         31.00%         0/07/151         31.2177.81           10.000         DELL INC         31.00%         0/07/151         35.10%         0/07/151         35.118.50           0.000         UNITED FACKL GRAPH         50.05%         0/07/151         35.118.50         30.00%         0/07/151         35.118.50           0.000         UNITED FACKL GRAPH         50.05%         0/07/151         35.118.50         30.00%         0/07/151         35.118.50           0.000         VALE INVERST CONT         5.50%         0/07/151         35.118.50         30.00%         0/07/151         30.118.50         30.00%         0/07/151         30.118.50         30.00%         0/07/150         30.118.50         30.00%         0/07/150         30.118.50         30.00%         30.00%         30.00%  | E 0 0  | ()<br>()   | 0,6 8   | 6,593.76<br>7,699.09<br>17,467.78<br>(0.00)<br>58,886.80   | 363.80<br>494.00<br>977.74<br>271.67   | 8,829,52<br>11,207,96<br>23,835,78<br>12,382,46<br>90,534,29  | 7,199.59<br>8,328.18<br>19,228.94<br>0.00<br>62,842.94   |
| 17.62         ETHONE CHARM CF #08127         5 000%         0.0017.32         1.743.15           0         FHUNC REF REMIC         \$ 5000%         0.017.53         1.743.15           0         NUMERTY CLARM CF #08127         \$ 5000%         0.017.53         1.743.15           10.000         DELLINC         \$ 5000%         0.017.51         9.743.15           0         WINERTY CLARM CORP         \$ 5000%         0.017.51         9.743.15           0.000         WINED PARCLE SERVICE         \$ 5000%         0.017.51         9.743.15           0.000         WINED FACKLE SERVICE         \$ 5000%         0.017.51         9.743.15           0.000         WINED FACKLE SERVICE         \$ 5000%         0.017.51         9.743.15           0.000         WINED FACKLE SERVICE         \$ 5000%         0.017.51         9.743.15           0.000         WINED FECHOLOGIES         \$ 5000%         0.175.16         9.718.50           0.0000         WINED FECHOLOGIES         \$ 5000%         0.177.51         9.718.50           0.0000         MELON FDG (SK)         \$ 5000%         0.177.51         9.718.50           0.0000         MERON FERRESCENTICE         \$ 1.200%         0.177.51         9.47499           0.0000  | 25,61<br>30,00   | ()   |   | 17,467.78<br>(0.00)<br>58,886.80   | 977.74<br>271.67   | 23,835,78<br>23,835,78<br>12,382,46<br>90,534,29  | 0.00<br>19,228,94<br>0.00<br>62,842.94   |
| 0         FHJUC REF REMIC         5500%         12/17/618         12/17/61           10,000         DELLINC         70,01%         64,02.24         10,459.50         64,657.50           0         WIMERY CLARK CORP         3,100%         0,40/1/16         10,459.50         84,62.24           0.00         WINED PARCEL SERVICE         3,100%         0,40/1/15         29,4000         30,911.50           0.000         UNITED FACKLE SERVICE         5,500%         17/15/17         35,118.50         39,110           0.000         VALE UNIVERTICHNOLOGIES         5,375%         12/15/17         55,118.50         39,110           0.000         VALE UNIVERTICHNIN         5,200%         17/15/18         10,147.50           0.000         NALION FDG (8K)         5,500%         11/15/18         10,147.50           0.000         HERMO FEHRE SCIENTIFIC         4,700%         5,500%         11/17.51         30,147.60           0.000         HERMO FEHRE SCIENTIFIC         4,700%         5,500%         11/17.51         30,449           0.000         HERMO FEHRE SCIENTIFIC         10,417         30,417.60         30,417.60         30,417.60           0.000         HERMO FEHRE SCIENTIFIC         10,417.80         0,417.16         34,94.  | 12,15<br>25,61<br>30,00  |  |   | (0.00)<br>58,886.80  | 271.67   | 12,382.46<br>90,534.29  | 0.00<br>62,842.94  |
| 10000         DELLINC         3100%         04/01/16         10.459.50           0         RIMBERY CLARK CCRP         0.625%         0215/12         29.46000           50000         UNITED PARCEL SIRVICE         5.375%         1215/17         53.118,50           50000         UNITED RECHOLOCIES         5.375%         1015/17         53.118,50           50000         UNITED RECHOLOCIES         5.375%         1015/14         31.226.10           50000         NOLARTIS ECSINU         2.900%         1017/14         31.226.10           50000         NOVARTIS ECSINU         5.500%         1017/14         31.226.10           50000         NOVARTIS ECSINU         5.500%         1017/19         39.1100           50000         NOVARTIS ECSINU         5.500%         1017/19         31.126.10           50000         NOVARTIS ECSINU         5.500%         1017/19         31.126.10           50000         NOVARTIS ECSINU         5.500%         50.00%         50.00%         50.00%           50000         NOVARTIS ECSINU         1016I CORPORTA         4.00%         5.00%         50.00%         50.00%         50.00%         50.00%         50.00%         50.00%         50.00%         50.00%         50.00%  | 30,00  | 25   | 0.00  |  | 3,440.48   | 00 000 00   |  |
| 0         KIMBERY CLARK CORP         0.625%         0.715/12         29,4600           30000         UNIED PARCEL SRYOCE         5,375%         1715/17         51,18         30,2119           30000         UNIED PARCEL SRYOCE         5,375%         1715/17         51,18         30,2119           30000         UNIED PARCEL SRYOCE         5,375%         1715/17         51,18         31,226.10           30000         NALE UNIVERSITY MIN         2,900%         1015/14         31,226.10         31,226.10           30000         NOVARITS SECINV         5,105%         071/19         31,115/18         11,117.58           30000         NOVARITS SECINFIC         2,000%         05/01/20         20,1147.60         30,1147.60           30000         NOVARITS SECINFIC         1,700%         05/01/20         20,1147.60         30,300           30000         HERMO FIRK SCIENTIFIC         1,700%         0,701/14         34,749         30,000           30000         NULHIST GALES AND         1,715         30,000         30,000         30,000         30,000         30,000         30,000         30,000         30,000         30,000         30,000         30,000         30,000         30,000         30,000         30,000         30,  | 30,00  | 52   |   | 10,459.50  | 310.00   | 10,5/5,50   | 10,502.70  |
| 30000         UNITE PARCE         5375%         1715/17         53118         3029109           30000         VALE UNVERSIY MIN         5375%         1715/17         5118         3029109           30000         VALE UNVERSIY MIN         2900%         1015/14         31.226.10           50000         NOVARTIS ECSINV         5500%         1015/14         31.226.10           50000         NOVARTIS ECSINV         5500%         1015/14         31.226.10           30000         NERMOR FISHER SCIENTIFIC         47.00%         65/01/20         20147.60           30000         HERMO FISHER SCIENTIFIC         47.00%         65/01/20         20147.60           30000         HERMO FISHER SCIENTIFIC         47.00%         65/01/20         20147.60           30000         HERMO FISHER SCIENTIFIC         101al Corporate & Foreign Bonds         266.9995.30         303.300           30000         BULCHESS CUTY NY         4.1915         07/01/13         30000.00         300000           30000         DUTCHESS CUTY NY         4.1915         07/01/13         30000.00         300000           30000         DUTCHESS CUTY NY         4.1915         07/01/14         300000         300000         300000         300000         300000   |  |  | 00.00   | 0.00   | 843.75   | 30,162.30   | 00.00  |
| 3000         UNILUTE-INFOLOLES         5375%         12/15/1         35.15%           5000         NOVARTSECS INV         5125%         02/10/19         491100           50000         NOVARTSECS INV         5125%         02/10/19         491100           10000         MELLON PEG (RN)         5125%         02/10/19         491100           30000         HERMO FISHER SCIENTIFIC         5125%         02/11/16         391146           30000         HERMO FISHER SCIENTIFIC         47.00%         65/01/20         3012146           35.000         HERMO FISHER SCIENTIFIC         47.00%         65/01/20         302214.0           35.000         HERMO FISHER SCIENTIFIC         47.00%         65/01/20         30214.6           35.000         HLUNOIS ST G./O         03/17.0         30,000.00         3000.00           30.000         DULINOIS ST G./O         01/01/14         31,974.99         30,900.00           30.000         DULINOIS ST G./O         01/01/14         30,900.00         30,900.00           30.000         DULINOIS ST G./O         01/01/14         30,900.00         30,900.00           30.000         DULINESCIAL NOVA         41,91%         07/01/14         31,974.99           30.000 <td< td=""><td></td><td></td><td>0.00</td><td>30,291.90</td><td>1,650.00</td><td>35,950.20</td><td>36,045.00</td></td<>   |  |  | 0.00  | 30,291.90  | 1,650.00   | 35,950.20   | 36,045.00  |
| 50.000         NOVARTIS SECS INV         5.125%         02/10/19         49/11.00           10000         MELLON FDG (RK)         5.00%         11/15/19         49/11.00           20000         HERMO FISHER SCIENTIFIC         5.00%         11/15/19         20/17/05           20000         HERMO FISHER SCIENTIFIC         4.700%         6/0/17/0         20.47.60           30000         HERMO FISHER SCIENTIFIC         4.700%         6/0/17/1         30.99.09           35.000         ILLINOIS ST G/O         10/17/1         31.974.99         30.90.00           30000         DUCHESC KITY         10/17/1         30.990.00         30.900.00           30000         DUCHESC KITY NV         4.41.91%         0/10/17/1         30.990.00           30000         DUCHESC KITY NV         4.41.91%         0/10/17/1         30.990.00           30000         DUCHESC KITY NV         4.41.91%         0/10/17/1         30.900.00           30000 <td>0.00 0.00</td> <td>0.00</td> <td>0.00</td> <td>31,226.10</td> <td>00:02/80/2</td> <td>31,762.80</td> <td>31,303.80</td>   | 0.00 0.00  | 0.00   | 0.00  | 31,226.10  | 00:02/80/2   | 31,762.80   | 31,303.80  |
| 10000         MELLON FDG (RK)         5500%         11/15/18         10.147.59           20000         HERMO FISHER SCIENTIFIC         47.00%         65/07.12         20.147.69           30000         HERMO FISHER SCIENTIFIC         47.00%         65/07.12         20.147.69           35.000         HUNDIS FIG         Total Corporate & Foreign Bonds         266.993.50         20.147.69           35.000         HUNDIS FIG         Total Corporate & Foreign Bonds         266.793.50         20.971.40           35.000         NUDUSTRY CALIFORNIA SALES         50.00%         01/01/15         30.999.69           30.000         DUTCHESS CUTY NY         41.91%         01/01/14         30.999.60           30.000         DUTCHESS CUTY NY         41.91%         07/01/14         30.900.00           30.000         DUTCHESS CUTY NY         41.91%         07/01/14         30.900.00           30.000         DUTCHESS CUTY NY         41.91%         07/01/14         30.900         0.00           30.000         DUTCHESS CUTY NY         41.91%         07/01/14         30.900         0.00           30.000         ONIMAI MININESCIA INDEP SCH DIST #480         30.00%         0.00/11/14         30.900         0.00           31.01         ABS CORP <td></td> <td></td> <td></td> <td>49,911.00</td> <td>2,562.50</td> <td>58,762.50</td> <td>59,758.50</td>   |  |  |   | 49,911.00  | 2,562.50   | 58,762.50   | 59,758.50  |
| 2000         Intervol Phere Submittion         47,00%         50,017,00         20,17,00           35,000         HERMO FISHER SCIENTIFC         17,00%         50,017,00         30,17,00           35,000         ILLINOIS ST G/O         14,01%         14,91%         21,94,99           30,000         INUNIS T G/O         14,01%         71,91%         31,97,499           30,000         INUNIST CALIFORNIA SALES         50,00%         01/01/15         30,999,69           30,000         DUTCHESS CNTY NIV         4,119%         01/01/13         30,990,60           30,000         DUTCHESS CNTY NIV         4,411%         01/01/13         30,900,00           30,000         DUTCHESS CNTY NIV         4,411%         01/01/14         30,900,00           30,000         DUTCHESS CNTY NIV         4,411%         01/01/14         30,900,00           30,000         DUTCHESS CNTY NIV         4,411%         01/01/14         30,900,00           30,000         ONIMA MINNESOTA INDEP SCH DIST #480         3,000%         0,001/19         30,000           31,00         AES CORP         Total Municipal Obligations         1,55,84,06         1,000         1,017,55,74,62           31,00         AES CORP         AES CORP         OLI MUNICIPAL SUL   |  |  | 0.00  | 10,147.50  | 550.00   | 11,082.90   | 11,742.90  |
| Total Corporate & Foreign Bonds         266/983.50           35.000         ILUNOIS ST G/O         4.071%         34.974.99           30.000         INUNIS ST G/O         4.071%         34.974.99           30.000         DUTCHESS CNTY NIX         5.000%         01/01/15         30.990.99           30.000         DUTCHESS CNTY NIX         4.4191%         07/01/13         30.990.00           30.000         DUTCHESS CNTY NIX         4.4191%         07/01/14         30.900.00           30.000         DUTCHESS CNTY NIX         4.419         30.000.00         0000           30.000         ONIMA MINNESOTA INDEP SCH DIST #480         3.000%         0.0011/19         30.000           30.0         ONIMA MINNESOTA INDEP SCH DIST #480         3.000%         0.2011/19         30.000           31.0         AES CORP         Total Municipal Obligations         125.84.08         10.000           30.0         ARS PROUCIS & CHEMICALS INC         7.214.62         7.274.62         10.000           30.0         ARS PROUCIS & CHEMICALS INC         7.374.62         10.017.55         10.075.50  | 00.0 00.0  | 0000   | 00.0  | 20,147.60<br>30,221.40   | 940.00<br>1,410.00   | 22,008.00<br>33,912.90  | 22,903.40<br>34,445.10   |
| 35.000         ILUNOISST G/O         4,071%         01/01/14         34,974.99           30.000         INDISTYC CALIFORNIA SALES         5,000%         01/01/15         30,900           30.000         DUTCHESS CALIFORNIA SALES         5,000%         01/01/15         30,900           30.000         DUTCHESS CALIFORNIA SALES         5,000%         01/01/15         30,900           30.000         DUTCHESS CALIFORNIA SALES         4,41%         07/01/14         30,000           30.000         DUTCHESS CALIFORNIA SALES         1,91%         07/01/14         30,000           30.000         ONMIA MINNESOTA INDEP SCH DIST #480         3,000%         02/01/19         0,00           34         AES CORP         Total Municipal Obligations         1,25,84.08         0,00           34         AES CORP         Total Municipal Obligations         1,274.62         1,075.74           37         ARP PROLICTS & CHEMICALS INC         7,274.62         1,075.74         1,075.74  | 0:00 30,000.00   | 540.00   | 0.00  | 237,523.50   | 11,823.75  | 293,964.20 2  | 266,191.90   |
| 30.000         INDUSTRY CAFFORMA SALES         50.00%         01/01/15         30.909           30.000         DUTCHSS CNTY NY         41.91%         07/01/15         30.900 000           30.000         DUTCHSS CNTY NY         41.91%         07/01/14         30.000 000           30.000         DUTCHSS CNTY NY         4.41%         07/01/14         30.000 000           30.000         ONMA MINNESOTA INDEP SCH DIST #480         3.000%         0.20/01/19         0.00           349         AES CORP         Total Municipal Obligations         1.25.884.08         1.274.62           100         AIR PROUCTS & CHEMICALS INC         5.105.00         5.105.00         1.757.42   |  |  | 10.00   | 34,984.99  | 1,424.86   | 35,936.60   | 36,026.20  |
| 30.000         DUTCHESS CNTY NY         4.1191%         07/01/13         30.000           30.000         DUTCHESS CNTY NY         4.1191%         07/01/13         30.000           30.000         DUTCHESS CNTY NY         4.41%         0.010/11/13         30.000           30.000         ONIMA MINNESCTA INDEP SCH DIST #480         3.000%         0.2001/19         0.00           31.0         ONIMA MINNESCTA INDEP SCH DIST #480         3.000%         0.2011/19         30.000           34.9         AES CORP         Total Municipal Obligations         125.84.08         10.0           34.9         AES CORP         Total Municipal Obligations         7.25.46.2         100         17.274.62           30.0         AIR PRODUCIS & CHEMICALS INC         AIR PRODUCIS & CHEMICALS INC         5.105.00         5.105.00         10.05.51  |  |  | (259.94)  | 30,649.15  | 1,500.00   | 31,179.90   | 30,522.60  |
| 30.000         DUICHERS CUT INT         4480         4481         4004 000           30.000         ONIMA MINUSCIA INDEP SCH DIST #480         3.000% 2007 19         0.00           31.00%         ABA MINUSCIA INDEP SCH DIST #480         3.000% 2007 19         0.00           34.9         AES CORP         Total Municipal Obligations         1.25 884.08           100         ARR PRODUCTS & CHEMICALS INC         7.214.62         7.214.62           7.0         ARR PRODUCTS & CHEMICALS INC         5.105.00         5.105.00   |  |  | 0.00  | 30,000.00  | 1,257.30   | 30,367.80   | 30,325.80<br>20,525.80   |
| Total Municipal Obligations         125 884.08           349         AES CORP         7.274.62           100         AIR PRODUCTS & CHEMICALS INC         5.105.00           27         ADPE FILIC         1.075.50  | 31.475.70 0.00   | 0.00   | 00.0  | 30,000.00  | (145.00)   | 01.000,05   | 31,751.10  |
| 349 AES CORP<br>100 AIR PRODUCTS & CHEMICALS INC 5106 00<br>201 ADDIE TO TOTAS CHEMICALS INC 5105 00<br>201 ADDIE TOTAS CHEMICALS INC 71075 57   |  | 0:00   | (249.94)  | 157,109.84   | 5,429.46   | 128,149.40 1  | 159,202.00   |
| 100 AIR PRODUCTS & CHEMICALS INC 5,105,00<br>27 APPI FINC 1075,57  |  |  | 00.00   | 7,274.62   | 13.96  | 4,132.16  | 3,734.30   |
|  |  |  | 0.00  | 5,105.00   | 250.00   | 8,519.00<br>4.005.00  | 8,402.00   |
|  | 0.00 0.00  | 0.0  | 0.00  | 0,822.84   | 153.10   | 00.0282,0   | 7 0 0 0 0 0 0  |
| 29 BLACKROCK INC CLA   |  |  | 0000  | 5,514.96   | 174.00   | 5,168.96  | 5,994.59   |
| 80 BOEING CO 7,099.70  |  |  | 00.00   | 7,099.70   | 140.80   | 5,868.00  | 6,028.80   |
| 56 CATERPILLAR 0.00  |  |  | 0.00  | 4,773.44   | 87.36  | 0.00  | 5,018.08   |
| 100 100 CHEVRON CORP 4,464,00  | 0.00 00.00   | 0.00   | 0.00  | 4,464.00<br>4 732 50   | 351.00   | 10,640.00   | 10,814.00<br>4 012 25  |
| 90 COACH INC   |  |  |   | 2,554.72   | 121.50   | 5,493.60  | 4,995.90   |
| 200 COCA COLA CO   |  |  | 00.00   | 5,380.81   | 204.00   | 6,997.00  | 7,250.00   |

| 1                                       | T                              | CHARTER<br>TRUST<br>COMPANY  | MS - 10 Canaan Trust Funds, January 2012 - December 2012  | Funds, J                                     | lanuary 2            | 2012 - Dei       | cember .           | 2012               |                        |                  | Acct # 523300094       | 300094             |
|---|--------------------------------|--|---|--|----------------------|------------------|--------------------|--------------------|------------------------|------------------|------------------------|--------------------|
| чs                                      | Shares                         |  |   | Balance<br>Begin.                            |                      | Proceeds<br>from | Gain /<br>( Loss ) | Adjust.<br>to Book | Balance<br>End of      | Income<br>During | Beginning<br>Market    | Year End<br>Market |
| 1/1                                     | 12/31                          | Description  | Description of Investment   | of Year                                      | Purchases            | Sales            | from Sales         | Value              | Year                   | Year             | Value                  | Value              |
| 74                                      | 74                             | COLGATE PALMOLIVE CO   |   | 5,195.37                                     | 00:0                 | 0.00             | 00:00              | 0.00               | 5, 195.37              | 180.56           | 6,836.86               | 7,735.96           |
| 100                                     | 100                            | CULLEN/FROST   |   | 3,940.37                                     | 0.00                 | 00.00            | 0.00               | 0.00               | 3,940.37               | 190.00           | 5,291.00               | 5,427.00           |
| 0                                       | 152                            | D R HORTON INC   |   | 0.00   | 2,501.90             | 0.00             | 0.00               | 0.00               | 2,501.90               | 34.20            | 0.00                   | 3,006.56           |
| 51                                      | 51                             | DEERE & CO   |   | 3,677.52                                     | 0.00                 | 0.00             | 0.00               | 0.00               | 3,677.52               | 91.29            | 3,944.85               | 4,407.42           |
| 0                                       | 09                             | DU PONT E I DE NEMOURS & CO  |   | 00.00  | 3,055.72             | 0.00             | 0.00               | 0.00               | 3,055.72               | 102.00           | 00.00                  | 2,698.71           |
| 330                                     | 330                            | EMC CORP MASS  |   | 4,734.41                                     | 00:0                 | 00.00            | 00.00              | 0.00               | 4,734.41               | 0.00             | 7,108.20               | 8,349.00           |
| 02                                      | 02                             | GENERAL DYNAMICS CORP  |   | 2,619.98                                     | 00:0                 | 00.00            | 00.00              | 0.00               | 0,222.00<br>2,619.98   | 175.70           | 4,648.70               | 4,848.90           |
| 175                                     | 175                            | GILEAD SCIENCES INC  |   | 4,907.87                                     | 0.00                 |                  | 00:00              | 0.00               | 4,907.87               | 0.00             | 7,162.75               | 12,853.75          |
| ы                                       | e                              | GOOGLE INCORPORATED CL A   |   | 2,733.47                                     | 0.00                 | 1,1              | 75.84              | 0.00               | 1,640.08               | 0.00             | 3,229.50               | 2,122.14           |
| 100                                     | 100                            | HARLEY DAVIDSON INC  |   | 4,541.73<br>E 222 11                         | 00:0                 | 0.00             | 0:00               | 0.00               | 4,541.73<br>E 222.11   | 62.00<br>200 e.0 | 3,887.00<br>5 705 46   | 4,883.00           |
| 100                                     | 100                            | JOHNSON CONTROLS   |   | 3,644,00                                     | 00:0                 | 00.00            | 00.0               | 0.00               | 3,644,00               | 91.00            | 3,126,00               | 3.067.00           |
| 29                                      | 50                             | MCDONALDS CORP   |   | 3,536.00                                     | 0.00                 | 0.00             | 00.00              | 0.00               | 3,536.00               | 143.50           | 5,016.50               | 4,410.50           |
| 100                                     | 100                            | METLIFE INC  |   | 6,234.73                                     | 0.00                 | 0.00             | 00:00              | 0.00               | 6,234.73               | 74.00            |                        | 3,294.00           |
| 175                                     | 175                            | MICROSOFT  |   | 5,601.73                                     | 00:00                | 00.00            | 00:00              | 0.00               | 5,601.73               | 145.25           |                        | 4,674.20           |
| 35                                      | 0                              | MONSANTO CO  |   | 4,113.90                                     | 0.00                 | 2,824.98         | (1,288.92)         | 0.00               | (00:0)                 | 10.50            | 2,452.45               | 0:00               |
| 8                                       | . 06                           | NORFOLK SOUTHN CORP  |   | 3,910.50                                     | 00.00                | 0.00             | 0.00               | 0.00               | 3,910.50               | 174.60           | 6,557.40               | 5,565.60           |
| 0 6                                     | 4 10                           | NVRINCORPORALED  |   | 00.00  | 3,179.12             | 0.00             | 0:00               | 0.00               | 3,179.12               | 0.00             | 0:00<br>E 772 4E       | 3,680.00           |
| 175                                     | 175                            |  |   | 6,75,650                                     | 000                  | 00.0             | 000                | 000                | 6, 75,6,50             | 154.00           | 3 787 00               | 4 388 88           |
| 100                                     | 100                            | PROCTER & GAMBLE CO  |   | 5,438.16                                     | 00:0                 | 0.00             | 00.00              | 0.00               | 5,438.16               | 221.10           | 6,671.00               | 6,789.00           |
| 0                                       | 88                             | QUALCOMM INC   |   | 0.00   | 4,862.88             | 0.00             | 00:00              | 0.00               | 4,862.88               | 44.00            | 00.00                  | 5,443.64           |
| 100                                     | 100                            | TARGET CORP  |   | 4,435.00                                     | 00:00                | 0.00             | 00:00              | 0.00               | 4,435.00               | 132.00           | 5,122.00               | 5,917.00           |
| 62<br>2                                 | 62                             | TEVA PHARMACEUTICAL  |   | 2,627.87                                     | 0.00                 | 00'00            | 00:00              | 0.00               | 2,627.87               | 63.69            | 2,502.32               | 2,315.08           |
| -                                       | //1                            |  |   | 00:0   | 75 127 C             | 0.00             | 0.00               | 0000               | 74.401'C               | 77.78            | 0.0                    | 5 200 000 C        |
| 8                                       | 80                             | UNITED TECHNOLOGIES CORP   |   | 3,039.60                                     | 00:0                 | 00.00            | 00:0               | 0.00               | 3,039.60               | 162.40           | 5,847.20               | 6,560.80           |
| 87                                      | 87                             | UNITEDHEALTH GROUP INC   |   | 1,584.27                                     | 00.00                | 0.00             | 00:00              | 0.00               | 1,584.27               | 69.61            | 4,409.16               | 4,718.88           |
| 179                                     | 179                            | US BANCORP   |   | 5,251.84                                     | 0.00                 | 00.00            | 0.00               | 0.00               | 5,251.84               | 127.11           | 4,841.95               | 5,717.26           |
| 06                                      | 00                             | WELLS FARGO & CO   | Total Common Equity Securities  | 157.434.25                                   | 31.962.04            | 3.994.21         | (1.213.08)         | 0.00               | 1,087.50<br>184.189.00 | 44.00            | 1,378.00<br>183.984.55 | 230.270.37         |
|   |                                |  | TOTAL ASSETS  |  | 63,437.74            | 59,652.61        | (803.16)           | (196.90)           | 697,862.78             | 26,142.19        | 748,459.00             | 779,583.12         |
| Cash                                    |                                | PRINCIPAL - CASH   |   |  | 00:00                | 0.00             | 00:00              | 0.00               | 00.00                  | 00.00            | 0.00                   | 0.00               |
|   |                                | INCOME - CASH  |   | 0.00   | 00.00                | 0.00             | 00.00              | 0.00               | 00.00                  | 0.00             |                        | 0.00               |
| Fees                                    |                                | Banking assistance fees  | "   | 0.00   | 0.00                 | 0.00             | 0.00               | 0.00               | 0.00                   | (5,582.57)       | 0.00                   | 0.00               |
|   |                                |  | TOTAL FUNDS 685,537.76  | 685,537.76                                   | 63,437.74            | 59,652.61        | (803.16)           |                    | (196.90) 697,862.78    | 20,559.62        | 748,459.00             | 779,583.12         |
| 1. The gai<br>2. The gair<br>3. On 8/14 | n in the inve<br>n in the inve | <ol> <li>The gain in the invested income portion of the Fed home Loan MC asset is reflect<br/>2. The gain in the invested income portion of the FHLMC Ref Remices set is reflected in the<br/>2. One ML20012 however a 2 for 1 error end for Core CAB Co. 100 knows advance<br/>2000 ML20012 however a 2 for 1 error end for Core CAB Co. 100 knows advance<br/>2000 ML20012 however a 2 for 1 error end for Core CAB Co.</li> </ol> | <ol> <li>The gain in the invested income portion of the feed home Loan MC asset is reflected in the Adjust to Book Value column.</li> <li>The gain in the invested income portion of the FHLMC Ref Ranic asset is reflected in the Adjust to Book Value doumn.</li> <li>De Adjust to Solver a 2 for 1 accessing for Const Column Column science address address addressing for Const Column.</li> </ol> | djust to Book <sup>v</sup><br>ook Value colu | Value column.<br>mn. |                  |                    |                    |                        |                  |                        |                    |
| 5                                       | 1/2012 11:01                   | 2 Mas a k 101 1 3000 and 1 101 4 0000 a  |   |  |                      |                  |                    |                    |                        |                  |                        |                    |
|   |                                |  |   |  |                      |                  |                    |                    |                        |                  |                        |                    |
|   |                                |  |   |  |                      |                  |                    |                    |                        |                  |                        |                    |

| Canaan | Expanded Owner Index Sorted by Map/Lot/Sub |
|--------|--|
|--------|--|

| Owner          | Map    | Lot    | $\operatorname{Sub}$ | Location                   | Use    | Acres   | Cards | Land    | Buildings | Total   |
|----------------|--------|--------|----------------------|----------------------------|--------|---------|-------|---------|-----------|---------|
| TOWN OF CANAAN | 000001 | 000038 | 000000               | CLARK POND ROAD            | EXEMPT | 3.000   | 1     | 20,600  | 0         | 20,600  |
| TOWN OF CANAAN | 000003 | 000013 | 000000               | GOULD ROAD                 | EXEMPT | 94.200  |       | 92,200  | 0         | 92,200  |
| TOWN OF CANAAN | 000006 | 000079 | 000000               | US ROUTE 4                 | EXEMPT | 4.000   | 1     | 6,000   | 0         | 6,000   |
| TOWN OF CANAAN | 00000  | 00044A | 000000               | GOOSE POND ROAD            | EXEMPT | 0.230   | 1     | 300     | 0         | 300     |
| TOWN OF CANAAN | 000007 | 000012 | 000000               | 565 US ROUTE 4             | EXEMPT | 100.000 | -     | 49,600  | 0         | 49,600  |
| TOWN OF CANAAN | 00000  | 000021 | 000000               | US ROUTE 4                 | EXEMPT | 3.750   | 1     | 24,100  | 0         | 24,100  |
| TOWN OF CANAAN | 000008 | 000053 | 000000               | 382 SWITCH ROAD            | EXEMPT | 2.660   |       | 44,500  | 27,600    | 72,100  |
| TOWN OF CANAAN | 000008 | 770000 | 000000               | <b>GRAFTON TURNPIKE RD</b> | EXEMPT | 0.050   | 1     | 2,200   | 0         | 2,200   |
| TOWN OF CANAAN | 600000 | 060000 | 000000               | FERNWOOD FARMS ROA         | EXEMPT | 0.220   | 1     | 300     | 0         | 300     |
| TOWN OF CANAAN | 000012 | 000032 | 000022               | 42 VISTA DRIVE             | EXEMPT | 0.000   | 1     | 0       | 76,900    | 76,900  |
| TOWN OF CANAAN | 000012 | 00068A | 000007               | 11 HILL VIEW DRIVE         | EXEMPT | 0.000   | 1     | 0       | 58,700    | 58,700  |
| TOWN OF CANAAN | 000015 | 000042 | 000000               | 123 TRANSFER STATION RD.   | EXEMPT | 150.000 | 2     | 186,200 | 101,800   | 288,000 |
| TOWN OF CANAAN | 000015 | 00004D | 000000               | 347 NH ROUTE 118           | EXEMPT | 10.200  | 1     | 40,300  | 19,900    | 60,200  |
| TOWN OF CANAAN | 000017 | 000014 | 000000               | 465 CANAAN STREET          | EXEMPT | 0.650   | 1     | 106,000 | 280,000   | 386,000 |
| TOWN OF CANAAN | 000017 | 000015 | 000000               | CANAAN STREET              | EXEMPT | 3.000   | -     | 93,000  | 0         | 93,000  |
| TOWN OF CANAAN | 000017 | 000045 | 000000               | US ROUTE 4                 | EXEMPT | 4.340   | -     | 27,000  | 0         | 27,000  |
| TOWN OF CANAAN | 000017 | 000060 | 000000               | FERNWOOD FARMS ROA         | EXEMPT | 20.000  | -     | 24,900  | 0         | 24,900  |
| TOWN OF CANAAN | 000017 | 000076 | 000A-1               | CHIEFS DRIVE               | EXEMPT | 3.190   | 1     | 45,800  | 37,800    | 83,600  |
| TOWN OF CANAAN | 000017 | 00057A | 000001               | CANAAN STREET              | EXEMPT | 0.000   | 1     | 0       | 6,700     | 6,700   |
| TOWN OF CANAAN | 00015A | 000015 | 000000               | 1169 US ROUTE 4            | EXEMPT | 0.300   | -     | 49,600  | 295,600   | 345,200 |
| TOWN OF CANAAN | 00015A | 000029 | 000000               | 1166 US ROUTE 4            | EXEMPT | 0.100   | -     | 26,300  | 239,600   | 265,900 |
| TOWN OF CANAAN | 00015A | 000030 | 000000               | 1172 US ROUTE 4            | EXEMPT | 0.390   | -     | 58,100  | 45,200    | 103,300 |
| TOWN OF CANAAN | 00015A | 000039 | 000000               | 28 DEPOT STREET            | EXEMPT | 0.020   | -     | 15,400  | 56,800    | 72,200  |
| TOWN OF CANAAN | 00015A | 000048 | 000000               | US ROUTE 4                 | EXEMPT | 0.070   | 1     | 6,100   | 1,600     | 7,700   |
| TOWN OF CANAAN | 00015A | 000050 | 000000               | 1206 US ROUTE 4            | EXEMPT | 6.750   | -     | 82,900  | 56,700    | 139,600 |
| TOWN OF CANAAN | 00015A | 000061 | 000000               | NH ROUTE 118               | EXEMPT | 0.420   | 1     | 56,800  | 5,200     | 62,000  |
| TOWN OF CANAAN | 00015A | 000062 | 000000               | 62 NH ROUTE 118            | EXEMPT | 3.000   | ю     | 77,300  | 633,300   | 710,600 |
| TOWN OF CANAAN | 00015A | 000066 | 000000               | 51 NH ROUTE 118            | EXEMPT | 0.270   | -     | 20,200  | 0         | 20,200  |
| TOWN OF CANAAN | 00015A | 00049A | 000000               | 1202 US ROUTE 4            | EXEMPT | 0.180   | 1     | 31,500  | 55,400    | 86,900  |
| TOWN OF CANAAN | 00015A | 00049B | 000000               | 1198 US ROUTE 4            | EXEMPT | 0.120   | 1     | 21,000  | 0         | 21,000  |
| TOWN OF CANAAN | 00015A | 00049C | 000000               | US ROUTE 4                 | EXEMPT | 0.120   | 1     | 21,000  | 0         | 21,000  |
| TOWN OF CANAAN | 00015C | 000002 | 000000               | FOLLANSBEE ROAD            | EXEMPT | 1.400   | -     | 22,500  | 0         | 22,500  |
| TOWN OF CANAAN | 00015C | 000020 | 000000               | 1095 US ROUTE 4            | EXEMPT | 1.700   | 1     | 43,800  | 10,100    | 53,900  |
| TOWN OF CANAAN | 000I-D | 000005 | 000000               | 464 CANAAN STREET          | EXEMPT | 1.650   | 1     | 203,500 | 3,400     | 206,900 |
| TOWN OF CANAAN | 000I-D | 00000  | 000000               | 462 CANAAN STREET          | EXEMPT | 0.470   | 1     | 248,100 | 116,500   | 364,600 |
| TOWN OF CANAAN | 000I-D | 00040A | 000000               | 704 FERNWOOD FARMS ROA     | EXEMPT | 0.600   | -     | 40,000  | 118,600   | 158,600 |
| TOWN OF CANAAN | 000I-F | 000016 | 000000               | WEST SHORE ROAD            | EXEMPT | 0.300   | -     | 13,000  | 0         | 13,000  |
| TOWN OF CANAAN | 000I-G | 000081 | 000000               | COVE ROAD                  | EXEMPT | 0.680   | -     | 8,600   | 0         | 8,600   |



### INDEPENDENT ACCOUNTANT'S COMPILATION REPORT

To the Board of Selectmen Town of Canaan, New Hampshire

We have compiled the accompanying financial statements of the Town of Canaan, New Hampshire as of and for the year ended December 31, 2011 included in the accompanying Form F-65 (MS-5). We have not audited or reviewed the accompanying financial statements and, accordingly, do not express an opinion or provide any assurance about whether the financial statements are in accordance with the requirements of the New Hampshire Department of Revenue Administration.

Management is responsible for the preparation and fair presentation of the financial statements in accordance with the requirements of the New Hampshire Department of Revenue Administration and for designing, implementing, and maintaining internal control relevant to the preparation and fair presentation of the financial statements.

Our responsibility is to conduct the compilation in accordance with Statements on Standards for Accounting and Review Services issued by the American Institute of Certified Public Accountants. The objective of a compilation is to assist management in presenting financial information in the form of financial statements without undertaking to obtain or provide any assurance that there are no material modifications that should be made to the financial statements.

The financial statements, Form F-65 (MS-5), are presented in accordance with the requirements of the New Hampshire Department of Revenue Administration which differ from accounting principles generally accepted in the United States of America. Accordingly, these financial statements are not designed for those who are not informed about such differences.

Vachon Clukay & Company PL

September 14, 2012

MS-5

### FINANCIAL REPORT OF THE TOWN OR CITY BUDGET

UFB-983,299 ORIGINAL 56 111/12

| Enter TOWN/CITY Name Here >   | Canaan   |   |
|---|--|---|
| Enter Calendar Reporting Year Here >  | 2011   |   |
| (January 1 to December 31)  | 2011   |   |
| Enter Optional Reporting Year Here >  | n/a  |   |
| (July 1 to June 30)   |  |   |
|   |  |   |
| DOES THE TOWN/CITY ACCOUNT FOR SOME<br>EXPENDITURES AS PROPRIETARY FUNDS OR   | Yes  |   |
| CAPITAL PROJECT FUNDS? E  | ter Yes or No in box above & see instructions.   |   |
|   | tate of New Hampshire Department of Revenue A<br>unicipal Services Division<br>O. Box 487<br>oncord, NH 03302-0487<br>slephone: (603) 230-5090<br>1 For Calendar Fiscal Year and By September 1 fo   |   |
| GC<br>Date Signed:  | VERNING BODY (SELECTMEN)   |   |
| GC<br>Date Signed:  |  | nt of my ballef il is inue, correct and complete  |
| BC<br>Date Signed:<br>Court Reagan<br>Marcha Arthur Harder<br>Marcha Arthur Harodr<br>Marcha Arthur Harodr<br>Marcha Arthur Harodr<br>M | PREPARER<br>n contained in this form and to the best<br>preparer has knowledge.)<br>Synthese   | o, correct and complete. (If propered by a person other   |
| GC<br>Date Signed:<br>Courterings of perjury, I declare that I have ex-<br>muted and the information<br>the city/town officials, this declaration is based on all information of<br>eter (Please are or type)<br>Vision Cluby & Company PC  | PREPARER n contained in this form and to the best     PREPARER n contained in this form and to the best of my belief it is tru which the preparer has knowledge  |   |
| GC<br>Date Signed:<br>Courterings of perjury, I declare that I have ex-<br>muted and the information<br>the city/town officials, this declaration is based on all information of<br>eter (Please are or type)<br>Vision Cluby & Company PC  | PREPARER<br>n contained in this form and to the best<br>preparer has knowledge.)<br>Synthese   | e, correct and complete (If propered by a person other<br>WKay & Company PL   |
| Contension of the information of the information of the first of the information of the i  | PREPARER<br>n contained in this form and to the best<br>PREPARER<br>n contained in this form and to the best of my belief it is tru<br>which the preparer has knowledge.)<br>Significant<br>Significant<br>Significant<br>Significant<br>Significant<br>Significant<br>Significant<br>Significant<br>Significant<br>Significant<br>Significant<br>Significant<br>Significant<br>Significant<br>Significant<br>Significant<br>Significant<br>Significant<br>Significant<br>Significant<br>Significant<br>Significant<br>Significant<br>Significant<br>Significant<br>Significant<br>Significant<br>Significant<br>Significant<br>Significant<br>Significant<br>Significant<br>Significant<br>Significant<br>Significant<br>Significant<br>Significant<br>Significant<br>Significant<br>Significant<br>Significant<br>Significant<br>Significant<br>Significant<br>Significant<br>Significant<br>Significant<br>Significant<br>Significant<br>Significant<br>Significant<br>Significant<br>Significant<br>Significant<br>Significant<br>Significant<br>Significant<br>Significant<br>Significant<br>Significant<br>Significant<br>Significant<br>Significant<br>Significant<br>Significant<br>Significant<br>Significant<br>Significant<br>Significant<br>Significant<br>Significant<br>Significant<br>Significant<br>Significant<br>Significant<br>Significant<br>Significant<br>Significant<br>Significant<br>Significant<br>Significant<br>Significant<br>Significant<br>Significant<br>Significant<br>Significant<br>Significant<br>Significant<br>Significant<br>Significant<br>Significant<br>Significant<br>Significant<br>Significant<br>Significant<br>Significant<br>Significant<br>Significant<br>Significant<br>Significant<br>Significant<br>Significant<br>Significant<br>Significant<br>Significant<br>Significant<br>Significant<br>Significant<br>Significant<br>Significant<br>Significant<br>Significant<br>Significant<br>Significant<br>Significant<br>Significant<br>Significant<br>Significant<br>Significant<br>Significant<br>Significant<br>Significant<br>Significant<br>Significant<br>Significant<br>Significant<br>Significant<br>Significant<br>Significant<br>Significant<br>Significant<br>Significant<br>Significant<br>Significant<br>Significant<br>Significant<br>Significant<br>Significant<br>Significant<br>Significant<br>Significant<br>Significant<br>Significant<br>Significant<br>Significant | e, correct and complete (If propered by a person other<br>"WKay を Company PL  |
| Contension of the information of the information of the providence of the information of the providence of the information of t  | PREPARER<br>n contained in this form and to the best<br>preparer has knowledge.)<br>PREPARER<br>n contained in this form and to the best of my belief it is true<br>which the preparer has knowledge.)<br>Early the preparer has knowledge.<br>Early the preparer has knowledge.<br>Bayoffree<br>Vachum C<br>Early teaders<br>yachonchukay@yachu<br>MUNICIPAL SI<br>P.O. BOX 487, I  | e, correct and complete (If propered by a person other<br>الالاهع في 20 مد معد معرب PL<br>envices Division<br>CONCORD, NH 03302-0487                          |
| Contentioned for the content of the   | PREPARER<br>n contained in this form and to the best<br>preparer has knowledge.)<br>PREPARER<br>n contained in this form and to the best of my belief it is true<br>which the preparer has knowledge.)<br>Early the preparer has knowledge.<br>Early the preparer has knowledge.<br>Bayoffree<br>Vachum C<br>Early teaders<br>yachonchukay@yachu<br>MUNICIPAL SI<br>P.O. BOX 487, I  | e, correct and complete (If propered by a person other<br>WKay & Company PL<br>and ukay com<br>ERVICES DIVISION   |
| Ar panallies of payury. I declare that I have examined the information of the city/form officials, this declaration is based on all information of the city/form officials, this declaration is based on all information of the city/form officials, this declaration is based on all information of the city/form officials, this declaration is based on all information of the city/form officials, this declaration is based on all information of the city/form officials, this declaration is based on all information of the city/form officials, this declaration is based on all information of the city/form officials, this declaration is based on all information of the city/form officials, this declaration is based on all information of the city/form officials, this declaration of the city/form officials, the city/form officials, this declaration of the city/form officials, the city/form o  | PREPARER<br>n contained in this form and to the best<br>preparer has knowledge.)<br>PREPARER<br>n contained in this form and to the best of my belief it is true<br>which the preparer has knowledge.)<br>Early the preparer has knowledge.<br>Early the preparer has knowledge.<br>Bayothere<br>Vachum C<br>Early teaderse<br>yachonchukay@wacht<br>MUNICIPAL SI<br>P.O. BOX 487, I   | e, correct and complete (If propered by a person other<br>الالاهلي في 20 مد معد مدي 192-<br><u>المرافقة con</u><br>ERVICES DIVISION<br>CONCORD, NH 03302-0487 |
| Ar penallies of perjury, 1 declare that I have examined the information of the city/fown officials, this declared in all information of the city/fown officials, this declared in all information of the city/fown officials, this declared in all information of the city/fown officials, this declared in all information of the city/fown officials, this declared in all information of the city/fown officials, this declared in all information of the city/fown officials, this declared in all information of the city/fown officials, this declared in all information of the city/fown officials, this declared in all information of the city/fown officials, this declared in all information of the city/fown officials, this declared in the base of the city/fown officials, this declared in the base of the city/fown officials, this declared in the base of the city/fown officials, the declared o  | PREPARER<br>n contained in this form and to the best<br>preparer has knowledge.)<br>PREPARER<br>n contained in this form and to the best of my belief it is true<br>which the preparer has knowledge.)<br>Early the preparer has knowledge.<br>Early the preparer has knowledge.<br>Bayothere<br>Vachum C<br>Early teaderse<br>yachonchukay@wacht<br>MUNICIPAL SI<br>P.O. BOX 487, I   | e, correct and complete (If propered by a person other<br>الالاهع في 20 مد معد معلي 192-<br>and they com<br>ERVICES DIVISION<br>CONCORD, NH 03302-0487        |

See accompanying independent accountant's compilation report

|           |  | Reporting Year =                      | 2011                                      | OP FY Reporting Year = |
|-----------|--|---------------------------------------|---|------------------------|
| 1         | 2  | 3                                     | 4   | 5                      |
| Acct. #   | EXPENDITURE                                  | Voted<br>Appropriations<br>Final MS-2 | Other<br>Authorizations*<br>Explain Below | Actual<br>Expenditures |
| GENERA    | _ GOVERNMENT TOTAL =<br>show detail below    |                                       |   |                        |
| 4130-4139 | Executive                                    | 75,110                                |   | 72.977                 |
| 4140-4149 | Election,Reg.& Vital Statistics              | 78,985                                |   | 70,844                 |
| 4150-4151 | Financial Administration                     | 108,444                               |   | 107,522                |
| 4152      | Property Assessment                          | 87,498                                |   | 100,396                |
| 4153      | Legal Expense                                | 40,326                                |   | 38,379                 |
| 4155-4159 | Parsonnel Administration                     | 363,315                               |   | 344,628                |
| 4191-4193 | Planning & Zoning                            | 1,104                                 |   | 1,803                  |
| 4194      | General Government Buildings                 | 84,208                                | 1   | 69,054                 |
| 4195      | Cemeteries                                   | 24,480                                |   | 21,686                 |
| 4195      | Insurance                                    | 29,896                                |   | 34,682                 |
| 4197      | Advertising & Regional Assoc.                |                                       |   |                        |
| 4199      | Other General Government                     | 35,568                                |   | 39,237                 |
| PU        | BLIC SAFETY TOTAL =<br>show detail below     | 115-11-                               |   |                        |
| 4210-4214 | Police                                       | 465,944                               |   | 465,225                |
| 4215-4219 | Ambulance                                    | 55,000                                |   | 55,000                 |
| 4220-4229 | Fire   | 105,486                               | 6,540                                     | 112,269                |
| 4240-4249 | Building Inspection                          | 11,625                                |   | 11,512                 |
| 4290-4298 | Emergency Management                         | 51,612                                |   | 51,330                 |
| 4299      | Other (Inci, Communications)                 | 124,582                               |   | 117,705                |
| AIRPORT   | AVIATION CENTER TOTAL =<br>show detail below | all market and                        |   |                        |
| 4301-4309 | Airport Operations                           |                                       |   |                        |
| HIGHW     | AYS & STREETS TOTAL = show detail below      |                                       |   |                        |
| 4311      | Administration                               | 52,680                                |   | 50,884                 |
| 4312      | Highways & Streets                           | 774,360                               | 72,553                                    | 793,877                |
| 4313      | Bridges                                      | 1                                     |   |                        |
| 4316      | Street Lighting                              | 10,000                                |   | 13,182                 |
| 4319      | Other  |                                       |   |                        |
| S         | ANITATION TOTAL =<br>show detail below       |                                       |   |                        |
| 4321      | Administration                               |                                       |   |                        |
| 4323      | Solid Waste Collection                       | 44,822                                |   | 46,728                 |
| 4324      | Solid Waste Disposal                         | 113,652                               |   | 141,367                |
| 4325      | Solid Waste Facility Clean-up                |                                       |   |                        |
| 4326-4329 | Sewage Coll, & Disposal & Other              | 94,643                                |   | 70,051                 |
|           | Page Sub-Totals                              | 2,853,339                             | 79,093                                    | 2,830,340              |

### MS-5 Financial Report of the Budget - Town/City of Canaan

|         | Explanation for "Other Authorizations" (Column 4)  |
|---------|--|
| Acct. # | (Examples: Emergency expenditure; non-lapsing appropriations; grants; agents on capital reserve or trust, transfers) |
| 4220    | \$6,540 - Funds accepted under RSA 31:95b  |
| 4312    | \$72,553 - Funds accepted under RSA 31:95b   |
|         |  |
|         |  |
|         |  |
|         |  |
| -       |  |
|         |  |
|         |  |

See accompanying independent accountant's compilation report

| -                   | 1  | Reporting Year =   | 2011                                      | OP FY Reporting Year = |
|---------------------|--|--|---|------------------------|
| 1                   | 2  | 3  | 4   | 5                      |
| Acct. #             | EXPENDITURE                                | Voted<br>Appropriations<br>Final MS-2  | Other<br>Authorizations*<br>Explain Below | Actual<br>Expenditures |
| WATER               | DISTRIBUTION & TREATMENT =                 | Contraction of the person of the   |   |                        |
|                     | show detail below                          |  |   | and the state          |
| 4331                | Administration                             |  |   |                        |
| 4332                | Water Services                             |  |   |                        |
| 4335-4339           | Water Treatment, Conserv.& Other           | 82,182   |   | 59,223                 |
|                     | ELECTRIC =<br>show detail below            | and the second second  |   | 1. 1. 1. 1. 1.         |
| 4351-4352           | Admin. and Generation                      |  |   |                        |
| 4353                | Purchase Costs                             |  |   |                        |
| 4354                | Electric Equipment Maintenance             |  |   |                        |
| 4359                | Other Electric Costs                       |  |   |                        |
| The state           | HEALTH =<br>show detail below              | and the second |   |                        |
| 4411                | Administration                             | 1,055  |   | 1,190                  |
| 4414                | Pest Control                               |  |   |                        |
| 4415-4419           | Health Agencies & Hosp. & Other            |  | 38,763                                    | 39,123                 |
|                     | WELFARE =<br>show detail below             | a la successione de la   |   | Sense Land             |
| 4441-4442           | Administration & Direct Assist.            | 6,099  |   | 6,054                  |
| 4444                | Intergovernmental Welfare Pymts            | E STATISTICS IN A STATISTICS   |   |                        |
| 4445-4449           | Vendor Payments & Other                    | 57,500   |   | 45,185                 |
| C                   | ULTURE & RECREATION =<br>show detail below | A SECOND   | and a day of                              |                        |
| 4520-4529           | Parks & Recreation                         | 11,904   |   | 6,521                  |
| 4550-4559           | Library                                    | 116,543  |   | 116,543                |
| 4583                | Patriotic Purposes                         | 1  |   |                        |
| 4589                | Other Culture & Recreation                 | 1,000  |   | 1,000                  |
|                     | CONSERVATION =<br>show detail below        |  |   |                        |
| 4611-4612           | Admin.& Purch, of Nat, Resources           | 1  |   |                        |
| 4619                | Other Conservation                         |  |   |                        |
| 4631-4632           | Redevelopment and Housing                  |  |   |                        |
| 4651-4659           | Economic Development                       | The second second second second  | CONTRACTOR OF THE OWNER                   |                        |
| 1 - 4<br>- 4<br>- 4 | DEBT SERVICE =<br>show detail below        |  |   |                        |
| 4711                | Princ - Long Term Bonds & Notes            | 30,000   |   | 30,000                 |
| 4721                | Interest-Long Term Bonds & Notes           | 5,194  |   | 5,781                  |
| 4723                | Int. on Tax Anticipation Notes             | 6,001  |   |                        |
| 4790-4799           | Other Dabt Service                         |  |   |                        |

Explanation for "Other Authorizations" (Column 4) (Examples: Emergency expenditure; non-lapsing appropriations; grants; agents on capital reserve or trust, transfers) Acct. # \$38,763 - Budgetary transfer from account 4919 44415

See accompanying independent accountent's compilation report

| 1              | 2  | 3                                     | 4  | 5                        |
|----------------|--|---------------------------------------|--|--------------------------|
| Acct.#         | EXPENDITURE                                | Voted<br>Appropriations<br>Final MS-2 | Other<br>Authorizations*<br>Explain Below  | Actual<br>Expenditures   |
|                | CAPITAL OUTLAY<br>show detail below        |                                       |  |                          |
| 4901           | Land                                       |                                       |  |                          |
| 4902           | Mechinery, Vehicles & Equipment            | 392,001                               |  | 472,65                   |
| 4903           | Buildings                                  |                                       |  |                          |
| 4909           | Improvements Other Than Bldgs.             | 1                                     | 1,090  | 5,26                     |
| OP             | ERATING TRANSFERS OUT<br>show detail below |                                       |  |                          |
| 4912           | To Special Revenue Fund                    |                                       |  |                          |
| 4913           | To Capital Projects Fund                   |                                       |  |                          |
| 4914           | To Enterprise Fund                         |                                       |  |                          |
|                | - Sewer                                    |                                       | and the second s |                          |
|                | - Water                                    |                                       | 11 - LA  |                          |
|                | - Electric                                 |                                       |  |                          |
|                | - Airport                                  |                                       |  |                          |
| 4915           | To Capital Reserve Fund                    | 130,000                               |  | 130,00                   |
| 4916           | To Expend Trust Fund - not #4917           |                                       |  |                          |
| 4917           | To Health Maint. Trust Funds               |                                       | · · · · · · · · · · · · · · · · · · ·  |                          |
| 4918           | To Nonexpendable Trust Funds               |                                       |  |                          |
| 4919           | To Fiduciary Funds                         | 38,763                                | (38,763)   |                          |
|                | Page Sub-Totals                            | 560,705                               | (37.067)   | 607,91                   |
|                | Total Local Expenditure Sub-Totals         | 3,731,584                             | 60,789   | 5,748,87                 |
| PAYMEN         | TS TO OTHER GOVERNMENTS                    |                                       |  |                          |
| 4931           | Taxes Assessed for County                  | 530,759                               |  | 530,75                   |
| 4932           | Taxes Assessed for Village Dist.           |                                       |  |                          |
| 4933           | Taxes Assessed for Local Educ.             | 4,125,371                             |  | 4,125,37                 |
| 4934           | Taxes Assessed for State Educ.             | 612,835                               |  | 812,83                   |
| 4939           | Payments to Other Governments              |                                       |  |                          |
| ess Proprietar | y Funds or Capital Project Funds           | (176,825)                             |  | (129.27                  |
| TO             | TAL GENERAL FUND                           | 上的"空间的",这些"警察"。                       | ar here and the state of the   | the same the part of the |

### MS-5 Financial Report of the Budget - Town/City of Canaan

|         | Explanation for "Other Authorizations" (Column 4)  |
|---------|--|
| Acct. # | (Examples: Emergency expenditure; non-lapsing appropriations; grants; agents on capital reserve or trust, transfers) |
| 4909    | \$1,698 - Funds accepted under RBA 31:95b  |
| 4919    | (\$38,783) - Budgetary transfer to account 4415  |
|         |  |
| -       |  |

See accompanying independent accountant's compilation report

|   |   |    | п    |      |
|---|---|----|------|------|
|   | - | -  | . 1  |      |
| м | s | -5 | - 1  |      |
|   | M | MS | MS.F | MS.5 |

### Financial Report of the Budget - Town/City of

Canaan

| MS-5        | Financial Report of the Budget - Town     | - Honey of                              |                                       |   |
|-------------|---|---|---------------------------------------|---|
|             |   | -                                       | 2011                                  | Reporting Year                          |
|             | 2   | 3                                       | n/a<br>4                              | Op FY Reporting Ye                      |
|             |   | Estimated Revenues                      | A Set Second of                       |   |
| Acct. #     | SOURCE OF REVENUE                         | Used to Set Tax Rate                    | Actual Revenues                       | -                                       |
| 100         | TAXES                                     |   |                                       | 1                                       |
| 3110        | Property Taxes (commanent less overlay)   | 7,393,761                               | 7,409,594                             |   |
| 3120        | Land Use Change Taxes - General Fund      | 25,000                                  | 27,942                                |   |
| 3121        | Land Use Change Taxes - Conservation Fund |   |                                       |   |
| 3160        | Resident Taxos                            |   |                                       |   |
| 3185        | Timber Taxes                              | 12,000                                  | 11,810                                |   |
| 3188        | Payment in Lieu of Taxes                  | 1,495                                   | 1,722                                 |   |
| 3167        | Excavation Tax (\$.02 cents per cu yd)    |   |                                       |   |
| 3189        | Other Taxes                               |   | · · · · · · · · · · · · · · · · · · · | ( ) ( ) ( ) ( ) ( ) ( ) ( ) ( ) ( ) ( ) |
| 3190        | Interest & Penalities on Delinquent Taxes | 90,000                                  | 94,598                                |   |
|             | Inventory Panalitics                      |   |                                       |   |
| 1.000       | LICENSES, PERMITS & FEES                  |   |                                       |   |
| 3210        | Business Licenses & Pennits               | 1,000                                   | 1,155                                 |   |
| 3220        | Motor Vahide Permit Fees                  | 490,000                                 | 550,645                               |   |
| 3230        | Building Permits                          | 4,000                                   | 5,4D4                                 | Sec. 1                                  |
| 3290        | Other Licenses, Permits & Feas            | 7,000                                   | 7,000                                 | 1.1                                     |
| 3311-3319   | From Federal Government                   |   |                                       |   |
| 2011-0010   | FROM STATE                                | 1000                                    | 1                                     |   |
| 3351        | Shared Revenues                           |   |                                       |   |
| 3352        | Meals & Rooms Tax Distribution            | 174,602                                 | 174,602                               | 1.000                                   |
|             |   | 155,887                                 | 155,687                               | 1.1                                     |
| 3353        | Highway Block Grant                       |   |                                       |   |
| 3354        | Water Pollution Grant                     | 11,722                                  | 17,259                                | 2                                       |
| 3355        | Housing & Community Development           |   | 255                                   |   |
| 3356        | State & Foderal Forest Land Rolmbursoment | 265                                     | 255                                   |   |
| 3357        | Flood Control Reimbursement               |   | 111.012                               |   |
| 3359        | Other (Including Railroad Tax)            |   | 80,789                                | 1.1.1                                   |
| 3379        | From Other Governments                    | We do not have been a series of the     | 53,910                                |   |
| 115000      | CHARGES FOR SERVICES                      | 10.000000000000000000000000000000000000 | (have                                 |   |
| 3401-3408   | Income from Departments                   | 104,000                                 | 44,318                                |   |
| 3409        | Other Charges                             | Ja                                      |                                       |   |
|             | MISCELLANEOUS REVENUES                    |   |                                       |   |
| 3501        | Sale of Municipal Property                | 4,000                                   | 4,250                                 |   |
| 3502        | Interest on Investments                   | 5,000                                   | 8,001                                 |   |
| 503-3509    | Other                                     | 22,000                                  | 19,272                                |   |
| 1           | INTERFUND OPERATING TRANSFERS IN          |   |                                       |   |
| 3912        | From Special Revenue Funds                |   |                                       |   |
| 3913        | From Capital Projects Funds               |   |                                       |   |
| 3914        | From Enterprise Funds                     |   |                                       |   |
|             | Sewar - (Offsei)                          | 94,645                                  | 93,171                                |   |
|             | Water - (Offset)                          | 62,182                                  | 56,938                                |   |
|             | Electric - (Offsei)                       |   | · · · · · · · · · · · · · · · · · · · |   |
|             | Airport - (Offset)                        | · · · · · · · · · · · · · · · · · · ·   |                                       |   |
| 3915        | From Capital Reserve Funds                | 355,000                                 | 343,781                               |   |
| 3916        | From Trust & Fiduciary Funds              |   | 17.716                                |   |
| 3917        | Transfers from Conservation Fund          |   |                                       |   |
| 1.10        | OTHER FINANCING SOURCES                   |   |                                       |   |
| 3934        | Proceeds from Long Term Bonds & Notes     |   |                                       |   |
| Proprietary | Funds or Capital Project Funds            | (176,825)                               | (152,109)                             |   |
| TOT         | AL GENERAL FUND REVENUE                   | 8,856,724                               | 9.031.883                             |   |

See accompanying independent accountant's compilation report 5

| General Fund Balance Sheet for Town/City of           |           | Canaan<br>mal Reporting Year = 1      | 2011               |
|---|-----------|---------------------------------------|--------------------|
| A. ASSETS   | Acct.#    | Beginning of Year                     | End of year        |
| Current assets  | (a)       | (b)                                   | (c)                |
| a. Cash and equivalents                               | 1010      | 2.794.271                             | 3,202,114          |
| b Investments   | 1030      | 8,165                                 | 8,170              |
| c Restricted Assets                                   |           |                                       |                    |
| d. Taxes receivable                                   | 1080      | 492,799                               | 497,321            |
| . Tax liens receivable                                | 1110      | 254,039                               | 246,743            |
| Accounts receivable                                   | 1150      |                                       |                    |
| p. Due from other governments                         | 1260      | 11,099                                | 15,732             |
| . Due from other funds                                | 1310      | 101,094                               | 87,957             |
| Other current assets                                  | 1400      | 4,314                                 | 4,579              |
| . Tax deeded property (subject to resale)             | 1670      | 21,678                                | 21,678             |
| TOTAL ASSETS  |           | 3,687,459                             | 4,084,294          |
| B. LIABILITIES AND FUND EQUITY<br>Current liabilities | Acct. #   | Beginning of Year<br>(b)              | End of year<br>(C) |
| . Warrants and accounts payable                       | 2020      | 105,711                               | 83,838             |
| . Compensated absences payable                        | 2030      | 41,306                                | 19,430             |
| . Contracts payable                                   | 2050      |                                       |                    |
| . Due to other governments                            | 2070      |                                       |                    |
| Due to school districts                               | 2075      | 2,282,505                             | 2,765,899          |
| Due to other funds                                    | 2080      | 9,899                                 | 20,994             |
| . Deferred revenue                                    | 2220      | 4,668                                 | 3,727              |
| Notes payable - Current                               | 2230      |                                       |                    |
| Bonds payable - Current                               | 2250      |                                       |                    |
| Other payables  | 2270      | 462                                   | 4,201              |
| TOTAL CURRENT LIABILITIES                             | 100       | 2,444,571                             | 2,898,089          |
| Fund equity*  | 1. 1873 P | ····································· | ne                 |
| Nonspendable Fund Balance                             | 2440      | 25,992                                | 26,257             |
| Restricted Fund Balance                               | 2450      |                                       |                    |
| Committed Fund Balance                                | 2460      |                                       | See Stores         |
| Assigned Fund Balance                                 | 2490      | 193,988                               | 176,649            |
| Unassigned Fund Balance                               | 2530      | 1,022,908                             | 983,299            |
| TOTAL FUND EQUITY                                     | 1120      | 1,242,888                             | 1,186,205          |
| 3. TOTAL LIABILITIES AND FUND EQUITY                  | Arra 22   | 3,687,459                             | 4,084,294          |

See accompanying independent accountant's compliation report

ũ

| MS-5          | RECONCILIATION (to assist in balance sheet preparation)  | 1    |           |           | -      |
|---------------|--|------|-----------|-----------|--------|
| A. GENER      | AL FUND BALANCE SHEET RECONCILATION  | . He |           |           | 1      |
|               | Total Revenues From Page 5   |      | 9,031,883 |           |        |
|               | Less Expenditures From Page 4  |      | 9,088,566 | 2.1       |        |
| _             | Increase (decrease)  | -    | (56,683)  |           |        |
|               | Ending Fund Equity From Balance Sheet  |      | 1,186,205 |           | 1<br>  |
|               | Less Beginning Fund Equity From Balance Sheet  |      | 1,242,888 |           |        |
|               | Increase (decrease)  | 1    | (56,683)  |           |        |
| B. RECON      | CILIATION OF SCHOOL DISTRICT LIABILITY ACCT, #2075   |      | 1         | Amount    | at v   |
| 1. School     | district liability at beg. of year (From balance sheet Acct # 2075, column b)                          |      |           | 2,282,505 | -      |
| 2. ADD: S     | chool district assessment for current year   | -    |           | 4,938,206 |        |
| 3. TOTAL      | LIABILITY WITHIN CURRENT YEAR (Sum of lines 1 and 2)   |      |           | 7,220,711 |        |
| 4. SUBTR      | ACT: Payments made to school district  |      | <         | 4,454,812 | >      |
|               | (To balance sheel Accl # 2075, column c)   |      |           | 2,765,899 |        |
| RECON         | DILIATION OF TAX ANTICIPATION NOTES  |      | 11 1 100  | Amount    | and an |
| 1. Short-terr | m (TANS) debt at beginning of year   | 5    |           | .0.       |        |
| 2. ADD: Net   | w issues during current year   |      |           | None      |        |
| 3. SUBTRA     | CT: Issues relired during current year   | <    |           | None      | >      |
| 4. Short-lerr | n (TANS) debt outstanding at and of year (Lines 1 + 2 - 3). (To balance sheet in Accl # 2230, column o | -)   |           | -0-       |        |
|               |  |      |           |           |        |
|               |  | -    |           |           | -      |
|               |  |      |           | -         |        |
|               |  | -    |           |           |        |
| _             |  | -    |           |           | _      |
|               |  | -1   |           |           |        |
|               |  | -    |           |           | -      |
|               |  | -    |           |           |        |
|               |  | +    |           |           |        |
|               |  | -    |           |           |        |
|               |  |      |           |           |        |
|               |  | 4    |           |           |        |
|               |  | 1    | 4         |           |        |
|               |  |      |           |           |        |
|               |  | -    |           |           |        |
|               |  | 1    | -         |           |        |

5 Financial Report of the Budget

| AMORTIZATION OF LONG-TERM DEBT (including proprietary and capital project funds) | ONG-TERM DEBT ( | including proprie | tary and capital project | ect funds)          |               |               |             | 18 a. C.     |           |
|--|-----------------|-------------------|--------------------------|---------------------|---------------|---------------|-------------|--------------|-----------|
|  |                 |                   |                          |                     |               | Bonds ais     | Bonds       | Bonds        | Bonds ofs |
|  | Original        |                   | Annual                   | Interest            | Date of final | at beginning  | issued this | retired this | at end of |
| Description  | opigation       | Purpose           | installment              | ate                 | payment       | cf year       | year        | year         | year      |
| (a)  | (4)             | (e)               | (4)                      | (e)                 | E             | (8)           | 44          | a)           | 5         |
| 1991 Sewer Bond  | S 950,000 Sewer | Sewer             | 15,000                   | 15,000 6,5 - 6,875% | July 2011     | S 15,000      |             | \$ 15,000    | 5         |
| 1995 Sewer Bond  | 315,000 Serwer  | Server            | 15,000                   | 15,000 5.25-58.525% | August 2015   | 75,000        |             | 15,000       | 60,000    |
| TOTAL  | s 1,265,000     |                   |                          |                     |               | s 000.09<br>s |             | -   5 30,000 | s 60,000  |
|  |                 |                   |                          |                     |               |               |             |              |           |

See accompanying independent accountant's compliation report

|                           | NE  | W HAMPSHIRE DE         | PARTMENT OF REVENUE ADMINISTRAT  | ION                          | 2013                    |
|---------------------------|---|------------------------|--|------------------------------|-------------------------|
| FORM                      |   | SUMMARY                | INVENTORY OF VALUATION   | Original Date                |                         |
| MS - 1                    |   | FO                     | RM MS-1 FOR 2012   | Copy                         |                         |
|                           |   |                        | unicipal Services Division   | (check box if copy)          |                         |
|                           |   |                        | icord, NH 03302-0487 Phone (603) 230-5950  | Revision Date:               |                         |
|                           |   | E-mail Ad              | Idress: equalization@rev.state.nh.us   |                              |                         |
| CITY/TOWN OF              | CANAAN  | IN                     | GRAFTON  |                              | COUNTY                  |
|                           |   |                        | CERTIFICATION  |                              |                         |
|                           |   |                        | 2  |                              |                         |
| This is to                | certify that the information provid   | led in this report was | s taken from the official records and is correct   | t to the best of our kno     | wledge and belief.      |
|                           |   |                        | Rev 1707.03(d)(7)  |                              |                         |
| DOINT                     | NAMES OF CITY/TOWN OFFIC  |                        |  |                              |                         |
|                           | 71.5-0  |                        | SIGNATURES OF CITY/T   | OWN OFFICIALS" (S            | sign in ink)            |
| Robert Reagan             | Cober Treat   | GAN                    | Rober Dea  | gan                          |                         |
| Marcia Littlefield        | Marcialittletiel  | 1                      | Manua VHUL   | ell                          |                         |
| Scott Borthwick           | 2   |                        | SOUT POLTHW PLAC   | a                            |                         |
|                           | 10  |                        |  |                              |                         |
|                           |   |                        |  |                              |                         |
|                           |   |                        |  |                              |                         |
|                           |   |                        |  |                              |                         |
|                           |   |                        | the second secon |                              |                         |
| *Under pe                 | inalties of perjury, I declare that I h   | ave examined the info  | ormation contained in this form and to the best  | of my belief it is true, co- | rrect and complete.     |
| Date Signed               |   |                        | Check one: 0   | Soverning Body x             | 1                       |
|                           | The second second   |                        |  | Assessors                    | í                       |
| City/Town Telephone       | # 603-523-4501 x5   |                        |  |                              |                         |
|                           |   |                        | Due date: S  | September 1, 2012            |                         |
|                           |   |                        |  |                              |                         |
| Com                       |   |                        | name of the city/town officials, the date on v   |                              | signed,                 |
|                           | and have the majo   | nty of the members     | of the board of selectmen/assessing officials  | sign in inic                 |                         |
| NOTE: The values and      | e Administration may require upo<br>I figures provided represent the d<br>plicable pages and refer to the ins   | detailed values that a | are used in the city/towns tax assessments a   | nd sworn to uphold uni       | der Oath per RSA 75:7.  |
| THIS FORM MUST BE         | RECEIVED BY THE DRA NO L  | ATER THAN SEPT         | EMBER 1ST.   |                              |                         |
| Allage Districts - page   | es 8-9 must be completed for E  | ACH village district   | t within the municipality  |                              |                         |
|                           |   |                        | ct within the municipanty.   |                              |                         |
| RETURN THIS SIGNE         | ED AND COMPLETED INVEN  | TORY FORM TO:          |  |                              |                         |
|                           |   |                        |  |                              |                         |
|                           |   |                        | RTMENT OF REVENUE ADMINISTRATION   | 4                            |                         |
|                           |   | PO BOX 4               | L SERVICES DIVISION  |                              |                         |
|                           |   |                        | 57<br>D. NH 03302-0487   |                              |                         |
|                           | and a start of the  |                        |  |                              | Second in some some     |
|                           |   |                        | he best of my belief it is true, correct and com   | iplete. (If prepared by a    | a person other than the |
| aty/town onicials, this d | leclaration is based on all informa   | ation of which the pr  | eparer has knowledge.)   |                              |                         |
| Preparer:                 | Michael Samson  | 10017                  | E-Mail .   | Address: lownadmin@          | canaannh.org            |
|                           |   | (Print/type)           |  |                              |                         |
|                           | 1   | 1                      | 1  |                              |                         |
| FOR DRA USE ONLY          | Regular office hours:   | 8:00am - 4:0           | 0pm  |                              |                         |
|                           |   |                        |  |                              |                         |
|                           |   |                        |  |                              |                         |
|                           | See instructions on page 1  | 10, as needed.         |  |                              |                         |
|                           | and the second se | CONCUMPERSON           |  |                              |                         |
|                           |   |                        |  |                              |                         |
|                           |   |                        |  |                              |                         |
|                           | (Form by Aviter Associates)   |                        |  |                              | MS-1<br>Rev. 7/2011     |
|                           | (Form by Avrair Association)  |                        | - 9 m  |                              | Hev. //2011             |
|                           |   |                        |  |                              |                         |
|                           |   |                        |  |                              |                         |

| LAND Lines 1 A, B, C, D, E, F & G Lis<br>- include wells, septic & paving<br>Lines 2 A, B, C, D & E List all bu  | t all improved and unimproved land   | NUMBER<br>OF<br>ACRES                 | 2012<br>ASSESSED VALUATION<br>BY CITY/TOWN         |
|--|--|---------------------------------------|--|
| 1 VALUE OF LAND ONLY - Exclude Amount Li:<br>A Current Use (At Current Use Va  | sted in Lines 3A, 3B and 4   | 25,696.22                             | 1,845,247  |
|  | sment (At Current Use Values) RSA 79-B   | 0.00                                  | 0  |
| C Discretionary Easement RSA 79  |  | 0.00                                  | 0  |
| D Discretionary Preservation Ease  | ement RSA 79-D   | 0.00                                  | 0  |
| E Taxation of Farm Structures & L  | and Under Farm Structures RSA 79-F   | 0.00                                  | 0  |
| F Residential Land (Improved and   | Unimproved Land)   | 5,801.52                              | 111,144,350  |
| G Commercial/Industrial Land (Do   | Not include Utility Land)  | 517.86                                | 7,089,800  |
| H Total of Taxable Land (Sum of L  | ines 1A, 1B, 1C, 1D, 1E, 1F and 1G)  | 32,015.60                             | 120,079,397  |
| I Tax Exempt & Non-Taxable Lan   | ld   | 1,032.78                              | 2,839,300  |
| 2 VALUE OF BUILDINGS ONLY - Exclude Amo<br>A Residential   | unts Listed on Lines 3A and 3B<br>(* Minus Charitable/Religious/Educational Exempti  | ons of \$22.479.082 *)                | 143,238,618  |
| B Manufactured Housing as define   |  | ····· ··· ··· · · · · · · · · · · · · | 14,606,400   |
| C Commercial/Industrial (DO NOT  | Include Utility Buildings)   |                                       | 37,253,500   |
| D Discretionary Preservation Ease  | ement RSA 79-D Number of Structures  | 0                                     | 0  |
| E Taxation of Farm Structures & L  | and Under Farm Structures RSA 79-F # of Structures   | 0                                     | 0  |
| F Total of Taxable Buildings (Su   | m of lines 2A, 2B, 2C, 2D and 2E)  |                                       | 195,098,518  |
| G Tax Exempt & Non-Taxable Buil  | ldings (* Plus Charitable/Religious/Educ   | ational Exemptions *)                 | 36,403,582   |
| 3 UTILITIES (see RSA 83-F:1 V for complete de<br>A Utilities (Real estate/buildings/st<br>descriptions/pipelines etc.)   | finition)<br>ructures/machinery/dynamos/apparatus/poles/wires/fixtures of all kinds ar   | d                                     | 7,941,300  |
| B Other Utilities (Total of Section E  | 3 From Utility Summary)  |                                       | 0  |
| 4 MATURE WOOD and TIMBER RSA 79:5  |  |                                       | 0  |
| 5 VALUATION BEFORE EXEMPTIONS (Total of<br>This figure represents the gross sum of all ta  |  |                                       | 323,119,215  |
| 6 Certain Disabled Veterans RSA 72:36-a<br>(Paraplegic & Double Amputees Owning Spa  | Total # granted<br>ecially Adapted Homesteads with V.A. Assistance)  | 0                                     | 0  |
|  |  |                                       |  |
| 7 Improvements to Assist the Deaf RSA 72:38-   | b V Total # granted  | 0                                     | 0  |
|  | lities RSA 72:37-a Total # granted   | 0                                     | 0  |
| 8 Improvements to Assist Persons with Disabi   | Ilities RSA 72:37-a Total # granted<br>RSA 72:23 IV Total # granted  |                                       |  |
| 8 Improvements to Assist Persons with Disabil<br>9 School Dining/Dormitory/Kitchen Exemption<br>(Standard Exemption Up To \$150,000 maxir  | Itites RSA 72:37-a Total # granted<br>RSA 72:23 IV Total # granted<br>num for each) Total # oranted  | 0                                     | 0<br>150,000                                       |
| 8 Improvements to Assist Persons with Disabi<br>9 School Dining/Dormitory/Kitchen Exemption<br>(Standard Exemption Up To \$150,000 maxir<br>10 Water and Air Pollution Control Exemptions  | Iitles RSA 72:37-a     Total # granted       RSA 72:23 IV     Total # granted       num for each)     Total # granted       s RSA 72:12-a     Total # granted  | 0                                     | 0<br>150,000                                       |
| Improvements to Assist Persons with Disabil     School Dining/Dormitory/Kitchen Exemption     (Standard Exemption Up To \$150,000 maxir     Water and Air Pollution Control Exemptions     MODIFIED ASSESSED VALUATION OF ALL  | Ittelse RSA 72:37-a     Total # granted       RSA 72:32 IV     Total # granted       num for each)     Total # granted       s RSA 72:12-a     Total # granted       .PROPERTIES (Line 5 minus Lines 6, 7, 8, 9, and 10)     Ial equalized value for your municipality.  | 0 1 0                                 | 0 150,000 0  |
| Improvements to Assist Persons with Disabi     School Dining/Dormitory/Kitchen Exemption     (Standard Exemption Up To \$150,000 maxin     Water and Air Pollution Control Exemptions     MODIFIED ASSESSED VALUATION OF ALL     This figure will be used for calculating the tor     IB Ind Exemption RSA 72:37 | Iitles RSA 72:37-a     Total # granted       RSA 72:23 IV     Total # granted       num for each)     Total # granted       s RSA 72:12-a     Total # granted  | 0 1 0                                 | 0<br>150,000<br>0<br>322,969,215                   |
| 10 Water and Air Pollution Control Exemptions<br>11 MODIFIED ASSESSED VALUATION OF ALL<br>This figure will be used for calculating the tof<br>12 Blind Exemption RSA 72:37<br>13 Elderly Exemption RSA 72:39 a & b   | Itities RSA 72:37-a     Total # granted       RSA 72:23 IV     Total # granted       num for each)     Total # granted       s RSA 72:12-a     Total # granted       .PROPERTIES (Line 5 minus Lines 6, 7, 8, 9, and 10)     Ial equalized value for your municipality.       Total # granted     Amount granted per exemption       Total # granted     Total # granted | 0<br>1<br>0<br>0<br>0<br>37<br>0      | 0<br>150,000<br>0<br>322,969,215<br>0              |
| Improvements to Assist Persons with Disabi     School Dining/Dormitory/Kitchen Exemption     (Standard Exemption Up To \$150,000 maxin     Water and Air Pollution Control Exemptions     MODIFIED ASSESSED VALUATION OF ALL     This figure will be used for calculating the tor     IB Ind Exemption RSA 72:37 | Ittes RSA 72:37-a     Total # granted       RSA 72:23 IV     Total # granted       num for each)     Total # granted       s RSA 72:12-a     Total # granted       .PROPERTIES (Line 5 minus Lines 6, 7, 8, 9, and 10)     tal equalized value for your municipality.       Total # granted     Total # granted  | 0<br>1<br>0<br>0<br>0<br>37<br>0      | 0<br>150,000<br>0<br>322,969,215<br>0<br>1,022,400 |

### NEW HAMPSHIRE DEPARTMENT OF REVENUE ADMINISTRATION SUMMARY INVENTORY OF VALUATION FORM MS-1 FOR 2012

FORM

MS - 1

### FORM

### NEW HAMPSHIRE DEPARTMENT OF REVENUE ADMINISTRATION SUMMARY INVENTORY OF VALUATION FORM MS-1 FOR 2012

MS - 1

| Total # granted | 0   | 0   |
|-----------------|---|---|
| Total # granted | 4   | 200   |
| Total # granted | 0   | 0   |
| Total # granted | 0   | 0   |
|                 |   | 1,112,600   |
|                 |   | 321,856,615   |
|                 |   | 7,941,300   |
| ( IS            |   | 313,915,315   |
|                 | Total # granted<br>Total # granted<br>Total # granted | Total # granted     4       Total # granted     4       Total # granted     0       Total # granted     0 |

Additional notes (example: update, reval, changes to exemptions, mapping, increases to value, decreases to value, etc.)

### NEW HAMPSHIRE DEPARTMENT OF REVENUE ADMINISTRATION SUMMARY INVENTORY OF VALUATION FORM MS-1 FOR 2012

| In the individual company/legal entity the valuation of operating plants employed in the production, distribution and transmission of electricity, gas ipeline, water and petroleum products. Include ONLY the names of the companies listed on the instruction Sheets. (See instructions page 11)  NO APPRAISES AND ESTABLISHES THE UTILITY VALUE IN YOUR MUNCIPALITY  Sensory  YES   |  |             |
|--|--|-------------|
| jedine, water and petroleum products. Include ONL the names of the companies listed on the Instruction Sheets. (See instructions page 11)  HO APPRAISES AND ESTABLISHES THE UTILITY VALUE IN YOUR MUNICIPALITY? Sansoucy DOES YOUR MUNICIPALITY USE THE DRA UTILITY VALUES? YES_DO YOU EQUALIZE IT BY THE RATIO? (please check appropriate box, if applicable) YES_NO_ ZO12 (Attach additional sheet if needed.) (See Instruction page 11) VALUATION ALIST ELECTRIC COMPANIES: (Attach additional sheet if needed.) (See Instruction page 11) VALUATION NATIONAL GRID 4.645.50 7.941.30 4.645.50 7.941.30 4.645.50 7.941.30 4.645.50 7.941.30 4.645.50 7.941.30 4.645.50 7.941.30 5.662 5.7941.60 5.   | UTILITY SUMMARY: ELECTRIC, HYDROELECTRIC, RENEWABLE-MISC., NUCLEAR, GAS/PIPELINE, WATER & SEWER  |             |
| Why ApPRAISES AND ESTABLISHES THE UTILITY VALUE IN YOUR MUNICIPALITY?     Sansoucy       DOES YOUR MUNICIPALITY USE THE DRA UTILITY VALUES?     YES     NO     X       PYES, DO YOU EQUALIZE IT BY THE RATIO? (please check appropriate box, if applicable)     YES     NO     X       CETION A: LIST ELECTRIC COMPANIES:     2012     VALUATION     4,645,54       INTONAL GRID     4,645,54     4,645,54       NEW HAMPSHIRE ELECTRIC COOP.     3,295,84       INTOTAL OF ALL ELECTRIC COMPANIES LISTED IN THIS SECTION:     7,941,30       INTOTAL OF ALL ELECTRIC COMPANIES LISTED IN THIS SECTION:     7,941,30       INTOTAL OF ALL GAS COMPANIES LISTED:     Interface       INTOTAL OF ALL GAS COMPANIES LISTED:     WATER & SEWER COMPANIES       INTOTAL OF ALL GAS COMPANIES LISTED:     INTHE SECTION:       INTOTAL OF ALL GAS COMPANIES LISTED:     INTHIS SECTION:       INTOTAL OF ALL WATER & SEWER COMPANIES LISTED:     INTHIS       INTOTAL OF ALL WATER & SEWER COMPANIES LISTED:     INTHIS       INTOTAL VALUATION OF ALL A UTILITY COMPANIES (Sum of Lines A1, A2 AND A3).     INTHIS   | List by individual company/legal entity the valuation of operating plants employed in the production, distribution and transmission of elect | ricity, gas |
| ODES YOUR MUNICIPALITY USE THE DRA UTILITY VALUES?       YES       NO       X         YES, DO YOU EQUALIZE IT BY THE RATIO? (please check appropriate box, if applicable)       YES       NO       X         YES, DO YOU EQUALIZE IT BY THE RATIO? (please check appropriate box, if applicable)       YES       NO       X         YES, DO YOU EQUALIZE IT BY THE RATIO? (please check appropriate box, if applicable)       YES       NO       X         YES       NO       X       YES       NO       X         (Attach additional sheet if needed.)       (See instruction page 11)       YALUATION       4,645,50         NEW HAMPSHIRE ELECTRIC COOP.       3,295,80       X       X         1       YALUATION       4,645,50       X       X         1       YALUATION       4,645,50       X       X       X         NEW HAMPSHIRE ELECTRIC COOP.       3,295,80       X       X       X       X       X       X         1       YALUATION       YALUATION       X       X       X       X       X       X       X       X       X       X       X       X       NO       X       X       X       X       X       X       X       X       X       X       X       X       X       <  | pipeline, water and petroleum products. Include ONLY the names of the companies listed on the Instruction Sheets. (See instructions pa       | age 11)     |
| ODES YOUR MUNICIPALITY USE THE DRA UTILITY VALUES?       YES       NO       X         YES, DO YOU EQUALIZE IT BY THE RATIO? (please check appropriate box, if applicable)       YES       NO       X         YES, DO YOU EQUALIZE IT BY THE RATIO? (please check appropriate box, if applicable)       YES       NO       X         YES, DO YOU EQUALIZE IT BY THE RATIO? (please check appropriate box, if applicable)       YES       NO       X         YES       NO       X       YES       NO       X         (Attach additional sheet if needed.)       (See instruction page 11)       YALUATION       4,645,50         NEW HAMPSHIRE ELECTRIC COOP.       3,295,80       X       X         1       YALUATION       4,645,50       X       X         1       YALUATION       4,645,50       X       X       X         NEW HAMPSHIRE ELECTRIC COOP.       3,295,80       X       X       X       X       X       X         1       YALUATION       YALUATION       X       X       X       X       X       X       X       X       X       X       X       X       NO       X       X       X       X       X       X       X       X       X       X       X       X       X       <  |  | ansoucy     |
| YES, DO YOU EQUALIZE IT BY THE RATIO? (please check appropriate box, if applicable)       YES       NO         ECTION A: LIST ELECTRIC COMPANES:<br>(Attach additional sheet if needed.) (See instruction page 11)       YALUATION         NATIONAL GRID       4,645,57         NEW HAMPSHIRE ELECTRIC COOP.       3,295,80         Image: Structure of the initial control of companies)       7,941,30         Image: Structure of the initial control of companies)       Image: Structure of the initial control of companies)         Image: Structure of the initial control of companies)       Image: Structure of the initial control of companies)         Image: Structure of the initial control of companies)       Image: Structure of the initial control of companies)         Image: Structure of the initial control of companies)       Image: Structure of the initial control of companies)         Image: Structure of the initial control of companies)       Image: Structure of the initial control of companies)         Image: Structure of the initial control of companies)       Image: Structure of the initial control of companies)         Image: Structure of the initial control of companies)       Image: Structure of the initial control of companies)         Image: Structure of the initial control of companies)       Image: Structure of the initial control of companies)         Image: Structure of the initined contref of companies)       Image: Structur  |  |             |
| ECTION A: LIST ELECTRIC COMPANIES:<br>(Attach additional sheet if needed.) (See instruction page 11)  2012 VALUATION NATIONAL GRID  4,645,50  4,645,50  2,255,80  2,255, |  |             |
| (Attach additional sheet if needed.)     (See Instruction page 11)     VALUATION       NATIONAL GRID     4,645,50       NEW HAMPSHIRE ELECTRIC COOP.     3,295,80       Image: Comparison of the compar  |  |             |
| NATIONAL GRID 4,645,50 NEW HAMPSHIRE ELECTRIC COOP. 3,295,80 NEW HAMPSHIRE ELECTRIC COOP. 3,295,80 NEW HAMPSHIRE ELECTRIC COOP. 7,941,30 (See instructions page 11 for the names of the limited number of companies) CAS COMPANIES CAS COMPANIES LISTED IN THIS SECTION: (See instructions page 11 for the names of the limited number of companies) CAS COMPANIES CAS COMPANIES CAS COMPANIES LISTED: (See instructions page 11 for the names of the limited number of companies) CAS COMPANIES CAS COMPANIES CAS COMPANIES LISTED: (See instructions page 11 for the names of the limited number of companies) CAS COMPANIES CAS COMPANIES CAS COMPANIES LISTED: (See instructions page 11 for the names of the limited number of companies) CAS COMPANIES CAS COMPANIES CAS COMPANIES LISTED: (See instructions page 11 for the names of the limited number of companies) CAS COMPANIES CAS COMPANIES CAS COMPANIES LISTED: (See instructions page 11 for the names of the limited number of companies) CAS COMPANIES CAS COMPANIES CAS COMPANIES CAS COMPANIES LISTED: (See instructions page 11 for the names of the limited number of companies) CAS COMPANIES CAS CAMPANIES CAS CAMPANI   |  |             |
| A TOTAL OF ALL ELECTRIC COMPANIES LISTED IN THIS SECTION:<br>7,941,30<br>(See instructions page 11 for the names of the limited number of companies)<br>GAS COMPANIES<br>2 TOTAL OF ALL GAS COMPANIES LISTED:<br>(See instructions page 11 for the names of the limited number of companies)<br>WATER & SEWER COMPANIES<br>3 TOTAL OF ALL WATER & SEWER COMPANIES LISTED:<br>(See instructions page 11 for the names of the limited number of companies)<br>3 TOTAL OF ALL WATER & SEWER COMPANIES LISTED:<br>(See instructions page 11 for the names of the limited number of companies)<br>3 TOTAL OF ALL WATER & SEWER COMPANIES LISTED:<br>(See instructions page 11 for the names of the limited number of companies)<br>3 TOTAL OF ALL WATER & SEWER COMPANIES LISTED:<br>(See instructions page 11 for the names of the limited number of companies)<br>3 TOTAL OF ALL WATER & SEWER COMPANIES (Sum of Lines A1, A2 AND A3).<br>7,941,30  | NATIONAL GRID  | 4,645,5     |
| A TOTAL OF ALL ELECTRIC COMPANIES LISTED IN THIS SECTION:<br>7,941,30<br>(See instructions page 11 for the names of the limited number of companies)<br>GAS COMPANIES<br>2 TOTAL OF ALL GAS COMPANIES LISTED:<br>(See instructions page 11 for the names of the limited number of companies)<br>WATER & SEWER COMPANIES<br>3 TOTAL OF ALL WATER & SEWER COMPANIES LISTED:<br>(See instructions page 11 for the names of the limited number of companies)<br>3 TOTAL OF ALL WATER & SEWER COMPANIES LISTED:<br>(See instructions page 11 for the names of the limited number of companies)<br>3 TOTAL OF ALL WATER & SEWER COMPANIES LISTED:<br>(See instructions page 11 for the names of the limited number of companies)<br>3 TOTAL OF ALL WATER & SEWER COMPANIES LISTED:<br>(See instructions page 11 for the names of the limited number of companies)<br>3 TOTAL OF ALL WATER & SEWER COMPANIES (Sum of Lines A1, A2 AND A3).<br>7,941,30  |  | 2 205 9     |
| (See instructions page 11 for the names of the limited number of companies)  GAS COMPANIES  22 TOTAL OF ALL GAS COMPANIES LISTED: (See instructions page 11 for the names of the limited number of companies)  WATER & SEWER COMPANIES  33 TOTAL OF ALL WATER & SEWER COMPANIES LISTED: (See instructions page 11 for the names of the limited number of companies)  33 TOTAL OF ALL WATER & SEWER COMPANIES LISTED: (See instructions page 11 for the names of the limited number of companies)  33 TOTAL OF ALL WATER & SEWER COMPANIES LISTED: (See instructions page 11 for the names of the limited number of companies)  33 TOTAL OF ALL WATER & SEWER COMPANIES (Sum of Lines A1, A2 AND A3).  7,941,3()  | NEW HAWR ONICE ELECTRIC COOL.  | 3,293,0     |
| (See instructions page 11 for the names of the limited number of companies)  GAS COMPANIES  22 TOTAL OF ALL GAS COMPANIES LISTED: (See instructions page 11 for the names of the limited number of companies)  WATER & SEWER COMPANIES  33 TOTAL OF ALL WATER & SEWER COMPANIES LISTED: (See instructions page 11 for the names of the limited number of companies)  33 TOTAL OF ALL WATER & SEWER COMPANIES LISTED: (See instructions page 11 for the names of the limited number of companies)  33 TOTAL OF ALL WATER & SEWER COMPANIES LISTED: (See instructions page 11 for the names of the limited number of companies)  33 TOTAL OF ALL WATER & SEWER COMPANIES (Sum of Lines A1, A2 AND A3).  7,941,3()  |  |             |
| (See instructions page 11 for the names of the limited number of companies)  GAS COMPANIES  22 TOTAL OF ALL GAS COMPANIES LISTED: (See instructions page 11 for the names of the limited number of companies)  WATER & SEWER COMPANIES  33 TOTAL OF ALL WATER & SEWER COMPANIES LISTED: (See instructions page 11 for the names of the limited number of companies)  33 TOTAL OF ALL WATER & SEWER COMPANIES LISTED: (See instructions page 11 for the names of the limited number of companies)  33 TOTAL OF ALL WATER & SEWER COMPANIES LISTED: (See instructions page 11 for the names of the limited number of companies)  33 TOTAL OF ALL WATER & SEWER COMPANIES (Sum of Lines A1, A2 AND A3).  7,941,3()  |  |             |
| (See instructions page 11 for the names of the limited number of companies)  GAS COMPANIES  22 TOTAL OF ALL GAS COMPANIES LISTED: (See instructions page 11 for the names of the limited number of companies)  WATER & SEWER COMPANIES  33 TOTAL OF ALL WATER & SEWER COMPANIES LISTED: (See instructions page 11 for the names of the limited number of companies)  33 TOTAL OF ALL WATER & SEWER COMPANIES LISTED: (See instructions page 11 for the names of the limited number of companies)  33 TOTAL OF ALL WATER & SEWER COMPANIES LISTED: (See instructions page 11 for the names of the limited number of companies)  33 TOTAL OF ALL WATER & SEWER COMPANIES (Sum of Lines A1, A2 AND A3).  7,941,3()  |  |             |
| (See instructions page 11 for the names of the limited number of companies)  GAS COMPANIES  22 TOTAL OF ALL GAS COMPANIES LISTED: (See instructions page 11 for the names of the limited number of companies)  WATER & SEWER COMPANIES  33 TOTAL OF ALL WATER & SEWER COMPANIES LISTED: (See instructions page 11 for the names of the limited number of companies)  33 TOTAL OF ALL WATER & SEWER COMPANIES LISTED: (See instructions page 11 for the names of the limited number of companies)  33 TOTAL OF ALL WATER & SEWER COMPANIES LISTED: (See instructions page 11 for the names of the limited number of companies)  33 TOTAL OF ALL WATER & SEWER COMPANIES (Sum of Lines A1, A2 AND A3).  7,941,3()  |  |             |
| (See instructions page 11 for the names of the limited number of companies)  GAS COMPANIES  22 TOTAL OF ALL GAS COMPANIES LISTED: (See instructions page 11 for the names of the limited number of companies)  WATER & SEWER COMPANIES  33 TOTAL OF ALL WATER & SEWER COMPANIES LISTED: (See instructions page 11 for the names of the limited number of companies)  33 TOTAL OF ALL WATER & SEWER COMPANIES LISTED: (See instructions page 11 for the names of the limited number of companies)  33 TOTAL OF ALL WATER & SEWER COMPANIES LISTED: (See instructions page 11 for the names of the limited number of companies)  33 TOTAL OF ALL WATER & SEWER COMPANIES (Sum of Lines A1, A2 AND A3).  7,941,3()  |  |             |
| (See instructions page 11 for the names of the limited number of companies)  GAS COMPANIES  22 TOTAL OF ALL GAS COMPANIES LISTED: (See instructions page 11 for the names of the limited number of companies)  WATER & SEWER COMPANIES  33 TOTAL OF ALL WATER & SEWER COMPANIES LISTED: (See instructions page 11 for the names of the limited number of companies)  33 TOTAL OF ALL WATER & SEWER COMPANIES LISTED: (See instructions page 11 for the names of the limited number of companies)  33 TOTAL OF ALL WATER & SEWER COMPANIES LISTED: (See instructions page 11 for the names of the limited number of companies)  33 TOTAL OF ALL WATER & SEWER COMPANIES (Sum of Lines A1, A2 AND A3).  7,941,3()  |  |             |
| (See instructions page 11 for the names of the limited number of companies)  GAS COMPANIES  CAS COMPANIES  CAS COMPANIES  CAS COMPANIES LISTED: (See instructions page 11 for the names of the limited number of companies)  WATER & SEWER COMPANIES  CAS COMPANIES CAS COMPANIES CAS COMPANIES CAS COMPANIES CAS COMPANIES CAS COMPANIES CAS COMPANIES CAS COMPANIES CAS COMPANIES CAS COMPANIES CAS COMPANIES CAS COMPANIES CAS COMPANIES CAS COMPANIES CAS COMPANIES CAS COMPANIES CAS COMPANIES CA   | A1 TOTAL OF ALL ELECTRIC COMPANIES LISTED IN THIS SECTION:   | 7 941 3     |
| GAS COMPANIES  GAS COMPANIES  Com   | (See instructions have 11 for the names of the limited number of companies)  | 1,041,0     |
| 2 TOTAL OF ALL GAS COMPANIES LISTED:<br>(See instructions page 11 for the names of the limited number of companies)<br>WATER & SEWER COMPANIES<br>3 TOTAL OF ALL WATER & SEWER COMPANIES LISTED:<br>(See instructions page 11 for the names of the limited number of companies)<br>SRAND TOTAL VALUATION OF ALL & UTILITY COMPANIES (Sum of Lines A1, A2 AND A3).<br>7.941.3(  |  |             |
| (See instructions page 11 for the names of the limited number of companies) WATER & SEWER COMPANIES  33 TOTAL OF ALL WATER & SEWER COMPANIES LISTED: (See instructions page 11 for the names of the limited number of companies) SRAND TOTAL VALUATION OF ALL A UTILITY COMPANIES (Sum of Lines A1, A2 AND A3). 7,941,3(   | GAS COMPANIES  |             |
| (See instructions page 11 for the names of the limited number of companies) WATER & SEWER COMPANIES  33 TOTAL OF ALL WATER & SEWER COMPANIES LISTED: (See instructions page 11 for the names of the limited number of companies) SRAND TOTAL VALUATION OF ALL A UTILITY COMPANIES (Sum of Lines A1, A2 AND A3). 7,941,3(   |  |             |
| (See instructions page 11 for the names of the limited number of companies) WATER & SEWER COMPANIES  33 TOTAL OF ALL WATER & SEWER COMPANIES LISTED: (See instructions page 11 for the names of the limited number of companies) SRAND TOTAL VALUATION OF ALL A UTILITY COMPANIES (Sum of Lines A1, A2 AND A3). 7,941,3(   |  |             |
| (See instructions page 11 for the names of the limited number of companies) WATER & SEWER COMPANIES  33 TOTAL OF ALL WATER & SEWER COMPANIES LISTED: (See instructions page 11 for the names of the limited number of companies) SRAND TOTAL VALUATION OF ALL A UTILITY COMPANIES (Sum of Lines A1, A2 AND A3). 7,941,3(   |  |             |
| (See instructions page 11 for the names of the limited number of companies) WATER & SEWER COMPANIES  33 TOTAL OF ALL WATER & SEWER COMPANIES LISTED: (See instructions page 11 for the names of the limited number of companies) SRAND TOTAL VALUATION OF ALL A UTILITY COMPANIES (Sum of Lines A1, A2 AND A3). 7,941,3(   |  |             |
| WATER & SEWER COMPANIES  A3 TOTAL OF ALL WATER & SEWER COMPANIES LISTED: (See instructions page 11 for the names of the limited number of companies)  SRAND TOTAL VALUATION OF ALL A UTILITY COMPANIES (Sum of Lines A1, A2 AND A3).  7.941.3(   |  |             |
| 3 TOTAL OF ALL WATER & SEWER COMPANIES LISTED:<br>(See instructions page 11 for the names of the limited number of companies)<br>SRAND TOTAL VALUATION OF ALL A UTILITY COMPANIES (Sum of Lines A1, A2 AND A3).<br>7,941.3(  |  |             |
| (See instructions page 11 for the names of the limited number of companies)  RAND TOTAL VALUATION OF ALL A UTILITY COMPANIES (Sum of Lines A1, A2 AND A3).  7.941.3  | WATER & SEWER COMPANIES  |             |
| (See instructions page 11 for the names of the limited number of companies)  RAND TOTAL VALUATION OF ALL A UTILITY COMPANIES (Sum of Lines A1, A2 AND A3).  7.941.3  |  |             |
| (See instructions page 11 for the names of the limited number of companies)  RAND TOTAL VALUATION OF ALL A UTILITY COMPANIES (Sum of Lines A1, A2 AND A3).  7.941.3  |  |             |
| (See instructions page 11 for the names of the limited number of companies)  RAND TOTAL VALUATION OF ALL A UTILITY COMPANIES (Sum of Lines A1, A2 AND A3).  7.941.3  |  |             |
| (See instructions page 11 for the names of the limited number of companies)  RAND TOTAL VALUATION OF ALL A UTILITY COMPANIES (Sum of Lines A1, A2 AND A3).  7.941.3  | A3 TOTAL OF ALL WATER & SEWER COMPANIES LISTED:  |             |
|  |  |             |
|  | GRAND TOTAL VALUATION OF ALL A UTILITY COMPANIES (Sum of Lines A1, A2 AND A3).   | 7.044.0     |
|  | This grand total of all sections must agree with the total listed on page 2, line 3A.  | 7,941,3     |
| ECTION B: LIST OTHER UTILITY COMPANIES (Exclude telephone companies): 2012   | SECTION B: LIST OTHER UTILITY COMPANIES (Exclude telephone companies):   | 2012        |
| (Attach additional sheet if needed.) VALUATION   | (Attach additional sheet if needed.)   | VALUATION   |
|  |  |             |
|  |  |             |
|  |  |             |
|  |  |             |
| OTAL OF ALL OTHER COMPANIES LISTED IN THIS SECTION B:  | TOTAL OF ALL OTHER COMPANIES LISTED IN THIS SECTION B:   |             |
|  | Total must agree with total on Page 2, Line 3B.  |             |

FORM

### NEW HAMPSHIRE DEPARTMENT OF REVENUE ADMINISTRATION SUMMARY INVENTORY OF VALUATION FORM MS-1 FOR 2012

| TAX CREDITS   | LIMITS | *NUMBER OF<br>INDIVIDUALS | ESTIMATED TAX CREDITS |
|---|--------|---------------------------|-----------------------|
| RSA 72:28 Veterans' Tax Credit / Optional Veterans' Tax Credit<br>\$50 Standard Credit<br>\$51 up to \$500 upon adoption by city or town  | 200    | 169                       | 33,800                |
| RSA 72:29-a Surviving Spouse         "The surviving spouse of any person who was killed or died while on active duty in the armed forces of the United States"         \$700 Standard Credit         \$701 up to \$2,000 upon adoption by city or town  | 700    | 0                         | 0                     |
| RSA 72:35 Tax Credit for Service-Connected Total Disability<br>"Any person who has been honorably discharged from the military<br>service of the United States and who has total and permanent service-<br>connected disability, or who is a double amputee or paraplegic because<br>of service-connected injury"<br>\$700 Standard Credit<br>\$701 up to \$2,000 upon adoption by city or town | 1,400  | 13                        | 18,200                |
| TOTAL NUMBER AND AMOUNT  If both husband and/or wife qualify for the credit they count as 2.  If someone is wife qualify for the credit they count as 2.  If someone is wife qualifies, count as 1, not one-half.   |        | 182                       | 52,000                |

| DISABLED EXEMPTION REPORT - RSA 72:37-b |            |                      |        |  |
|---|------------|----------------------|--------|--|
| INCOME LIMITS: SIN                      | GLE 13,400 | ASSET LIMITS: SINGLE | 35,000 |  |
| MAR                                     | 20,400     | MARRIED              | 35,000 |  |

| DEAF EXEMPTION REPORT - RSA 72:38-b |   |                      |   |  |  |  |
|-------------------------------------|---|----------------------|---|--|--|--|
| INCOME LIMITS: SINGLE               | 0 | ASSET LIMITS: SINGLE | 0 |  |  |  |
| MARRIED                             | 0 | MARRIED              | 0 |  |  |  |

|   | ELDERLY EXEMPTION REPORT - RSA 72:39-a |          |        |   |                                     |         |           |
|---|--|----------|--------|---|-------------------------------------|---------|-----------|
| NUMBER OF FIRST TIME FILERS<br><u>GRANTED</u> ELDERLY EXEMPTION<br>FOR <b>CURRENT YEAR PER AGE CATEGORY TOTAL NUMBER</b> OF INDIVIDUALS GRANTED AN ELDERL'<br>THE CURRENT YEAR & TOTAL AMOUNT OF EXEMPT |  |          |        |   |                                     |         |           |
| AGE # AMOUNT PER INDIVIDUAL   |  | AGE      | #      | MAXIMUM<br>ALLOWABLE<br>EXEMPTION<br>AMOUNT | TOTAL ACTUAL<br>EXEMPTION<br>AMOUNT |         |           |
| 65 - 74   | 0                                      |          | 21,000 | 65 - 74                                     | 15                                  | 315,000 | 315,000   |
| 75 - 79   | 1                                      | 1 28,000 |        | 75 - 79                                     | 8                                   | 224,000 | 224,000   |
| 80 +  | 0+ 0 35,000                            |          | 80 +   | 14  | 490,000                             | 483,400 |           |
|   |  |          |        | TOTAL                                       | 37                                  |         | 1,022,400 |
| INCOME LIMITS:  |  | SINGLE   | 18,000 | ASSET LIMIT:                                |                                     | SINGLE  | 35,000    |
|   |  | MARRIED  | 28,000 |   |                                     | MARRIED | 35,000    |

|          |     | COMMU | INITY REVITALIZA | TION TAX RELIEF INCENT | TIVE - RSA 79-E |   |  |
|----------|-----|-------|------------------|------------------------|-----------------|---|--|
| ADOPTED: | YES |       | NO               | x                      | NUMBER ADOPTED  | 0 |  |

NEW HAMPSHIRE DEPARTMENT OF REVENUE ADMINISTRATION SUMMARY INVENTORY OF VALUATION FORM MS-1 FOR 2012

CURRENT USE REPORT - RSA 79-A

|   | TOTAL NUMBER<br>ACRES RECEIVING<br>CURRENT USE | ASSESSED<br>VALUATION | OTHER CURRENT USE STATISTICS                        | TOTAL NUMBER OF<br>ACRES |
|---|--|-----------------------|---|--------------------------|
| FARM LAND                                     | 1,669.27                                       | 475,118               | RECEIVING 20% RECREATION ADJUSTMENT                 | 7,755.87                 |
| FOREST LAND                                   | 15,026.59                                      | 1,066,953             | REMOVED FROM CURRENT USE DURING<br>CURRENT TAX YEAR | 5.91                     |
| FOREST LAND WITH<br>DOCUMENTED<br>STEWARDSHIP | 7,252.15                                       | 273,086               |   |                          |
| UNPRODUCTIVE<br>LAND                          | 422.00   | 7,510                 |   | TOTAL NUMBER             |
| WET LAND                                      | 1,326.21                                       | 22,580                | TOTAL NUMBER OF OWNERS IN CURRENT USE               | 405                      |
| TOTAL<br>(must match page 2)                  | 25,696.22                                      | 1,845,247             | TOTAL NUMBER OF PARCELS IN CURRENT USE              | 713                      |

| LAND USE CHANGE TAX         |            |      |        |               |        |  |
|-----------------------------|------------|------|--------|---------------|--------|--|
| GROSS MONIES RECE           | 39,632     |      |        |               |        |  |
|                             |            |      |        |               |        |  |
| CONSERVATION<br>ALLOCATION: | PERCENTAGE | 50 % | AND/OR | DOLLAR AMOUNT | 5,000  |  |
| MONIES TO CONSERV           | 5,000      |      |        |               |        |  |
| MONIES TO GENERAL           | FUND       |      |        |               | 34,632 |  |

|   | C   | ONSERVATION RESTRIC   | TION ASSESSMENT REPORT - RSA 79-B                       |                          |
|---|---|-----------------------|---|--------------------------|
|   | TOTAL NUMBER<br>ACRES RECEIVING<br>CONSERVATION                         | ASSESSED<br>VALUATION | OTHER CONSERVATION RESTRICTION<br>ASSESSMENT STATISTICS | TOTAL NUMBER OF<br>ACRES |
| FARM LAND                                     | 0.00  | 0                     | RECEIVING 20% RECREATION ADJUSTMENT                     | 0.00                     |
| FOREST LAND                                   | AND 0.00 0 REMOVED FROM CONSERVATION RESTRICTION<br>DURING CURRENT YEAR |                       | 0.00  |                          |
| FOREST LAND WITH<br>DOCUMENTED<br>STEWARDSHIP | 0.00  | 0                     |   |                          |
| UNPRODUCTIVE<br>LAND                          | 0.00  | 0                     |   | TOTAL NUMBER             |
| WET LAND                                      | 0.00  | 0                     | TOTAL NUMBER OF OWNERS IN CONSERVATION<br>RESTRICTION   | 0                        |
| TOTAL   | 0.00  | 0                     | TOTAL NUMBER OF PARCELS IN CONSERVATION<br>RESTRICTION  | 0                        |

| TOTAL NUMBER OF ACRES IN<br>DISCRETIONARY EASEMENTS<br>DISCRETIONARY EASEMENTS<br>DISCRETIONARY EASEMENTS<br>DISCRETIONARY EASEMENTS<br>DISCRETIONARY EASEMENTS<br>DISCRETIONARY EASEMENTS<br>(i.e.: Golf Course, Ball Park, Race Track, etc.) |                    | DISCRETIONARY EASEMENTS - RSA | 79-C               |
|--|--------------------|-------------------------------|--------------------|
|  |                    |                               | EASEMENTS GRANTED: |
| 0.00 0   | 0.00               | 0                             |                    |
| ASSESSED VALUATION   | ASSESSED VALUATION |                               |                    |
| 0  | 0                  |                               |                    |

| TAXATION OF FA          |                               | OF FARM STRUCTURES       | STRUCTURES - RSA 79-F      |                               |
|-------------------------|-------------------------------|--------------------------|----------------------------|-------------------------------|
| TOTAL NUMBER<br>GRANTED | TOTAL NUMBER OF<br>STRUCTURES | TOTAL NUMBER OF<br>ACRES | ASSESSED<br>VALUATION LAND | ASSESSED VALUATION STRUCTURES |
| 0                       | 0                             | 0.00                     | 0                          | 0                             |

FORM

MS - 1

MS-1 Rev. 7/2010

2012

FORM

### NEW HAMPSHIRE DEPARTMENT OF REVENUE ADMINISTRATION SUMMARY INVENTORY OF VALUATION FORM MS-1 FOR 2012

| DISCRE  |                     | SERVATION EASEMEN |                  |  |     |
|---|---------------------|-------------------|------------------|--|-----|
| TOTAL NUMBER OF STRUCTURES IN<br>DISCRETIONARY PRESERVATION<br>EASEMENTS  | ESCRIPTION OF DISCR |                   | )                | NTED:                                  |     |
| 0   |                     |                   |                  |  |     |
| TOTAL NUMBER OF ACRES   |                     |                   |                  |  |     |
| 0.00  |                     |                   |                  |  |     |
| ASSESSED VALUATION  |                     |                   |                  |  |     |
| 0 L/Q   |                     |                   |                  |  |     |
| 0 <sub>B/O</sub>  |                     |                   |                  |  |     |
| TOTAL NUMBER OF OWNERS  |                     |                   |                  |  |     |
| 0   |                     |                   |                  |  |     |
|   |                     |                   |                  |  |     |
|   |                     |                   |                  |  |     |
|   |                     |                   |                  |  |     |
| TAX INCREMENT FINANCING DISTRICTS   |                     |                   |                  |  |     |
| RSA 162-K   | ->                  |                   |                  |  |     |
| (See Tax Increment Finance Dist Tab for instructions  | 5)                  |                   |                  |  |     |
| Date of Adoption/Modification   |                     |                   |                  |  |     |
| A Original assessed value   |                     |                   |                  |  |     |
| B + Unretained captured assessed value  |                     |                   |                  |  |     |
| C = Amounts used on page 2 (for tax rate purposes)  |                     |                   |                  |  |     |
| D + Retained captured assessed value (* be sure to manually add this figure when running your warrant)            |                     |                   |                  |  |     |
| E Current assessed value  |                     |                   |                  |  |     |
| LIST REVENUES RECEIVED FROM<br>PAYMENTS IN LIEU OF TAX<br>Amounts listed below should not be included in assessed |                     | MUNICIPALITY      | LIST             | SOURCE(S) OF PAYMI<br>In Lieu of Taxes | ENT |
| Amounts listed below should not be included in assessed<br>valuation column on page 2.                            |                     |                   |                  |  |     |
| State & Federal Forest Land, Recreation, and/or Flood Control   |                     |                   | Number of Acres  |  |     |
| Land from MS-4, acct. 3356 & 3357.  |                     | 321               | 0.00             |  |     |
| White Mountain National Forest, Only acct. 3186.  |                     | 0                 | 0.00             |  |     |
| Other from MS-4, acct. 3186   |                     | 1,722             | ENFIELD, TOWN OF | =                                      |     |
| Other from MS-4, acct. 3186   |                     | 0                 |                  |  |     |
| Other from MS-4, acct. 3186   |                     | 0                 |                  |  |     |
| Other from MS-4, acct. 3186   |                     | 0                 |                  |  |     |
| Other from MS-4, acct. 3186   |                     | 0                 |                  |  |     |
| Other from MS-4, acct. 3186   |                     | 0                 |                  |  |     |
| Other from MS-4, acct. 3186   |                     | 0                 |                  |  |     |
| Other from MS-4, acct. 3186   |                     | 0                 |                  |  |     |
| TOTALS of account 3186 (Exclude WMNF)   |                     | \$ 1,722          |                  |  |     |
|   |                     |                   |                  |  |     |

\* RSA 362-A:6, was reinstated, effective 4/1/2006. This statute allows municipalities to enter into payment in lieu of tax agreements with smale scale power facilities. However, these new PILOT agreements are <u>also</u> taxable under RSA 83-F.

Questions regarding these laws please consult with the DRA Utility Tax Appraiser at (603) 230-5950.

### Canaan Town Clerk/ Tax Collector 2012 Annual Report

Office of the Town Clerk/Tax Collector 1169 US Route 4, PO Box 38 Canaan, NH 03741 vmcalister@canaannh.org

2012 was a very busy election year: Presidential Primary January 10, Town Election March 13, State Primary September 11, and the General Election on November 6. There were 1,859 ballots cast for the General Election in November which is a fantastic turnout for the Town of Canaan. I would love to see that turnout for the Town election that will be held on March 12, 2013. We have a great group of Canaan Residents that help with the elections, and I would like to thank them all for their generous donation of time and effort. Without them the elections would not run as smoothly as they do.

We received grant money from the Moose Plate Grant program through the New Hampshire State Library. The money will be used to restore the original charter for the library and to restore and digitize the original Town Charter Book which will be available to the public on the Canaan website. These are important pieces of Canaan History and it will be great to have them available for everyone to enjoy. Our thanks go out to the folks who purchased the Moose Plates.

We are processing more vehicle registrations through our website. If you have a chance, please check out the Canaan website at www.canaannh.org. On the left side of the website you will see that you are able to pay taxes, register vehicles, register dogs, and request certified copies of vital records.

I would like to thank Ann Labrie for being such a great Deputy Town Clerk/Tax Collector. It is hard to believe that we have been working here together for 8 years. It is a pleasure to work in our home town and see the community spirit that is alive and well.

Respectfully Submitted, Vicky J. McAlister

### Report of the Town Clerk FEES RECEIVED Year Ending December 31, 1012

| VEHICLE REGISTRATIONS5579 TOTAL | \$556,929.64        |
|---------------------------------|---------------------|
| TITLES AND MISC. FEES           | \$2,719.50          |
| MUNICIPAL AGENT FEES            | \$16,194.00         |
| DOG LICENSE FEES                | \$5,539.00          |
| DOG FINES                       | \$191.50            |
| VITAL RECORD FEES               | \$1,335.00          |
| MARRIAGE LICENSE FEES           | \$1,305.00          |
| UCC FILING FEES                 | \$1,245.00          |
| INTERWARE FEES                  | \$544.20            |
| POSTAGE E-REG                   | \$178.00            |
| TOTAL RECEIPTS                  | <u>\$586,180.84</u> |
| REMITTANCE TO TREASURER         | <u>\$586,180.84</u> |

Vicky J. McAlister Town Clerk/Tax Collector

### TAX COLLECTOR'S REPORT

For the Municipality of

CANAAN

\_\_\_\_\_

Year Ending 12/31/2012

FOR DRA USE ONLY

### DEBITS

| UNCOLLECTED TAXES AT           | THE   | LEVY FOR YEAR PRIOR LEVIES |               |          |          |
|--------------------------------|-------|----------------------------|---------------|----------|----------|
| BEGINNING OF THE YEAR*         |       | 2012                       | 2011          | 2009+    |          |
| Property Taxes                 | #3110 | xxxxxx                     | \$ 492,963.82 | \$ 0.00  | \$ 0.00  |
| Resident Taxes                 | #3180 | xxxxxx                     | \$ 0.00       | \$ 0.00  | \$ 0.00  |
| Land Use Change Taxes          | #3120 | xxxxxx                     | \$ 3,629.88   | \$ 0.00  | \$ 0.00  |
| Timber Yield Taxes             | #3185 | xxxxxx                     | \$ 565.37     | \$ 0.00  | \$ 0.00  |
| Excavation Tax @ \$.02/yd      | #3187 | xxxxxx                     | \$ 162.10     | \$ 0.00  | \$ 0.00  |
| Utility Charges                | #3189 | xxxxxx                     | \$ 780.50     | \$ 32.06 | \$ 40.00 |
| Betterment Taxes               |       | xxxxxx                     | \$ 0.00       | \$ 0.00  | \$ 0.00  |
| Prior Years' Credits Balance** |       | (\$1,912.47)               |               |          |          |
| This Year's New Credits        |       | (\$15,348.24)              |               |          |          |

### TAXES COMMITTED THIS FISCAL YEAR

Property Taxes #3110 \$ 7,635,251.00 \$ 0.00 #3180 \$ 0.00 \$ 0.00 Resident Taxes Land Use Change Taxes #3120 \$ 8,731.30 \$ 0.00 #3185 **Timber Yield Taxes** \$ 16,279.40 \$ 0.00 #3187 Excavation Tax @ \$.02/yd \$ 215.54 \$ 0.00 #3189 \$ 109.554.66 \$ 25,227.25 Utility Charges \$ 0.00 \$ 0.00 Betterment Taxes

### OVERPAYMENT REFUNDS

| Property Taxes            | #3110 |                 |               |          |          |
|---------------------------|-------|-----------------|---------------|----------|----------|
| Resident Taxes            | #3180 |                 |               |          |          |
| Land Use Change           | #3120 |                 |               |          |          |
| Yield Taxes               | #3185 |                 |               |          |          |
| Excavation Tax @ \$.02/yd | #3187 |                 |               |          |          |
| Credits Refunded          |       | \$ 8,090.11     | \$ 0.00       | \$ 0.00  | \$ 0.00  |
| Interest - Late Tax       | #3190 | \$ 3,677.68     | \$ 33,058.43  | \$ 0.00  | \$ 0.00  |
| Resident Tax Penalty      | #3190 | \$ 0.00         | \$ 0.00       | \$ 0.00  | \$ 0.00  |
| TOTAL DEBITS              |       | \$ 7,764,538.98 | \$ 556,387.35 | \$ 32.06 | \$ 40.00 |

\*This amount should be the same as the last year's ending balance. If not, please explain.

\*\*Enter as a negative. This is the amount of this year's taxes pre-paid last year as authorized by RSA 80:52-a.

\*\*The amount is already included in the warrant and therefore in line #3110 as a positive amount for this year's levy.

NH DEPARTMENT OF REVENUE ADMINISTRATION MUNICIPAL SERVICES DIVISION P.O. BOX 487, CONCORD, NH 03302-0487 (603)271-3397

Page 1 of 3

### MS-61

### TAX COLLECTOR'S REPORT

For the Municipality of

CANAAN

Year Ending 12/31/2012

|                                     | LEVY FOR YEAR   | EVY FOR YEAR PRIOR LEVIES |          |         |
|-------------------------------------|-----------------|---------------------------|----------|---------|
| REMITTED TO TREASURER               | 2012            | 2011                      | 2010     | 2009+   |
| Property Taxes                      | \$ 7,075,137.42 | \$ 260,596.93             | \$ 0.00  | \$ 0.00 |
| Resident Taxes                      | \$ 0.00         | \$ 0.00                   | \$ 0.00  | \$ 0.00 |
| Land Use Change Taxes               | \$ 3,396.40     | \$ 3,629.88               | \$ 0.00  | \$ 0.00 |
| Timber Yield Taxes                  | \$ 16,181.65    | \$ 565.37                 | \$ 0.00  | \$ 0.00 |
| Interest & Penalties                | \$ 3,677.68     | \$ 33,058.43              | \$ 0.00  | \$ 0.00 |
| Excavation Tax @ \$.02/yd           | \$ 34.34        | \$ 0.00                   | \$ 0.00  | \$ 0.00 |
| Utility Charges                     | \$ 107,548.28   | \$ 24,946.75              | \$ 12.06 | \$ 0.00 |
| Converted To Liens (Principal only) | \$ 0.00         | \$ 207,603.49             | \$ 0.00  | \$ 0.00 |
| Betterment Taxes                    | \$ 0.00         | \$ 0.00                   | \$ 0.00  | \$ 0.00 |
| Discounts Allowed                   | \$ 0.00         | \$ 0.00                   | \$ 0.00  | \$ 0.00 |
| Prior Year Overpayments Assigned    | (\$1,912.47)    |                           | •        | •       |

### ABATEMENTS MADE

| Property Taxes            | \$ 5,609.00 | \$ 14,364.00 | \$ 0.00 | \$ 0.00 |
|---------------------------|-------------|--------------|---------|---------|
| Resident Taxes            | \$ 0.00     | \$ 0.00      | \$ 0.00 | \$ 0.00 |
| Land Use Change Taxes     | \$ 0.00     | \$ 0.00      | \$ 0.00 | \$ 0.00 |
| Timber Yield Taxes        | \$ 0.00     | \$ 0.00      | \$ 0.00 | \$ 0.00 |
| Excavation Tax @ \$.02/yd | \$ 0.00     | \$ 0.00      | \$ 0.00 | \$ 0.00 |
| Utility Charges           | \$ 571.10   | \$ 141.00    | \$ 0.00 | \$ 0.00 |
| Betterment Taxes          | \$ 0.00     | \$ 0.00      | \$ 0.00 | \$ 0.00 |
|                           |             |              |         |         |
| CURRENT LEVY DEEDED       | \$ 4,858.00 | \$ 6,838.50  | \$ 0.00 | \$ 0.00 |

### UNCOLLECTED TAXES -- END OF YEAR #1080

| Property Taxes               | \$ 549,985.58   | \$ 4,462.00   | \$ 0.00  | \$ 0.00  |
|------------------------------|-----------------|---------------|----------|----------|
| Resident Taxes               | \$ 0.00         | \$ 0.00       | \$ 0.00  | \$ 0.00  |
| Land Use Change Taxes        | \$ 5,334.90     | \$ 0.00       | \$ 0.00  | \$ 0.00  |
| Timber Yield Taxes           | \$ 97.75        | \$ 0.00       | \$ 0.00  | \$ 0.00  |
| Excavation Tax @ \$.02/yd    | \$ 181.20       | \$ 0.00       | \$ 0.00  | \$ 0.00  |
| Utility Charges              | \$ 1,096.28     | \$ 181.00     | \$ 20.00 | \$ 40.00 |
| Betterment Taxes             | \$ 0.00         | \$ 0.00       | \$ 0.00  | \$ 0.00  |
|                              |                 |               |          |          |
| Property Tax Credit Balance* | (\$7,258.13)    | xxxxxx        | xxxxxx   | xxxxxx   |
| TOTAL CREDITS                | \$ 7,764,538.98 | \$ 556,387.35 | \$ 32.06 | \$ 40.00 |
|                              |                 |               |          |          |

\*Enter as a negative. This is the amount of taxes pre-paid for next year as authorized by RSA 80:52-a.

(Be sure to indicate a positive amount in the Property Taxes actually remitted to the treasurer.)

### TAX COLLECTOR'S REPORT

| For the Municipality of             | CANAAN  | Year E        | nding <u>12/31/201</u> | 2             |
|-------------------------------------|---------|---------------|------------------------|---------------|
| DEBITS                              |         |               |                        |               |
| UNREDEEMED & EXECUTED               |         |               | PRIOR LEVIES           |               |
| LIENS                               | 2012    | 2011          | 2010                   | 2009+         |
| Unredeemed Liens Beginning of FY    |         | \$ 0.00       | \$ 170,725.28          | \$ 138,017.92 |
| Liens Executed During FY            | \$ 0.00 | \$ 227,917.82 | \$ 0.00                | \$ 0.00       |
| Unredeemed Elderly Liens Beg. of FY |         | \$ 0.00       | \$ 14,166.00           | \$ 99,981.69  |
| Elderly Liens Executed During FY    | \$ 0.00 | \$ 13,542.00  | \$ 0.00                | \$ 0.00       |
| Interest & Costs Collected          | \$ 0.00 | \$ 2,574.23   | \$ 9,515.17            | \$ 30,195.03  |
|                                     |         |               |                        |               |
|                                     |         |               |                        |               |
| TOTAL LIEN DEBITS                   | \$ 0.00 | \$ 244,034.05 | \$ 194,406.45          | \$ 268,194.64 |

### CREDITS

| REMITTED TO TREASURER              |                              |         | PRIOR LEVIES  |               |               |  |
|------------------------------------|------------------------------|---------|---------------|---------------|---------------|--|
|                                    |                              | 2012    | 2011          | 2010          | 2009+         |  |
| Redemptions                        |                              | \$ 0.00 | \$ 36,270.26  | \$ 39,472.46  | \$ 85,552.64  |  |
| Interest & Costs Collected #3190   |                              | \$ 0.00 | \$ 2,574.23   | \$ 9,515.17   | \$ 30,195.03  |  |
| Abatements of Unredeemed Liens     |                              | \$ 0.00 | \$ 573.47     | \$ 505.74     | \$ 504.67     |  |
| Liens Deeded to Municipality       | Liens Deeded to Municipality |         | \$ 5,938.47   | \$ 14,002.87  | \$ 18,000.43  |  |
|                                    |                              |         |               |               |               |  |
| Unredeemed Liens End of FY         | #1110                        | \$ 0.00 | \$ 185,135.62 | \$ 116,744.21 | \$ 33,960.18  |  |
| Unredeemed Elderly Liens End of FY |                              | \$ 0.00 | \$ 13,542.00  | \$ 14,166.00  | \$ 99,981.69  |  |
| TOTAL LIEN CREDITS                 |                              | \$ 0.00 | \$ 244,034.05 | \$ 194,406.45 | \$ 268,194.64 |  |

Does your muncipality commit taxes on a semi-annual basis (RSA 76:15-a) ?

Under penalties of perjury, I declare that I have examined the information contained in this form and to the best of my belief it is true, correct and complete.

TAX COLLECTOR'S SIGNATURE

Vicky J McAlister

DATE \_\_\_\_\_

MS-61

DEPARTMENT OF REVENUE ADMINIS' ATION Municipal Services Division 2012 Tax Rate Calculation

6 11/7/12

TRC#

134

| TOWN/CITY: CANAAN  |                    |               |                      |                     |
|--|--------------------|---------------|----------------------|---------------------|
| Gross Appropriations                                       | 3,522,925          | No Audit      | Received - RSA 4     | 1:31-d              |
| Less: Revenues   | 1,598,016          |               |                      |                     |
|  | 0                  |               |                      |                     |
| Add: Overlay (RSA 76:6)                                    | 34,754             |               |                      |                     |
| War Service Credits  | 52,000             |               |                      |                     |
| Net Town Appropriation                                     |                    | 2,011,663     |                      |                     |
| Special Adjustment   |                    | 0             |                      |                     |
| Approved Town/City Tax Effort                              |                    |               | 2,011,663            | TOWN RATE           |
| Approved Townyeldy Tax Ellore                              |                    |               |                      | 6.25                |
|  | CHOOL PORTION      |               |                      |                     |
| Net Local School Budget:<br>Gross Approp Revenue           | 0                  | 0             |                      |                     |
| Regional School Apportionment                              | · · · · ·          | 7,216,201     |                      |                     |
| Less: Education Grant                                      |                    | (2,127,112)   |                      |                     |
| Education Tax (from below)                                 |                    | (846,454)     |                      | LOCAL               |
| Approved School(s) Tax Effort                              |                    | (010/101)     | 4,242,635            | SCHOOL RATE         |
|  |                    |               |                      | 13.18               |
|  | EDUCATION TAX      |               |                      |                     |
| Equalized Valuation(no utilities) x                        | EDUCATION TAX      | \$2.390       |                      | STATE               |
| 354,164,972  |                    |               | 846,454              | SCHOOL RATE         |
| Divide by Local Assessed Valuation (no utilities)          |                    |               |                      | 2.70                |
| 313,915,315  |                    |               |                      |                     |
|  |                    |               |                      |                     |
|  |                    |               |                      |                     |
|  | COUNTY PORTION     |               |                      |                     |
| Due to County  |                    | 563,742       |                      |                     |
|  |                    | 0             |                      |                     |
| Approved County Tax Effort                                 |                    |               | 563,742              | COUNTY RATE         |
|  |                    |               |                      | 1.75                |
| Talat Departs Taylor Assocrad                              |                    |               | 7,664,494            | TOTAL RATE<br>23.88 |
| Total Property Taxes Assessed<br>Less: War Service Credits |                    |               | (52,000)             | 25.00               |
| Add: Village District Commitment(s)                        |                    |               | (52,000)             |                     |
| Total Property Tax Commitment                              | 7,612,494          |               |                      |                     |
|  | Section of the Sec |               |                      |                     |
|  | PROOF OF RATE      |               | 4                    |                     |
| Local Assessed Valuation                                   |                    | Tax Rate      | Assessment           |                     |
| Education Tax (no utilities)                               | 313,915,315        | 2.70<br>21.18 | 846,454<br>6,818,040 |                     |
| All Other Taxes  | 321,856,615        | 21.18         | 7,664,494            |                     |
|  |                    |               | 7,004,494            |                     |

TRC#

### The Tax Rate in 2013

The Town portion of the tax rate would not increase in 2013 in spite of the budget being 3% higher.

Actual revenues in 2012 exceeded the need in 2013 and create a surplus of about \$60,000 going into 2014.

The State, County and School Rates are based on appropriations determined by other organizations.

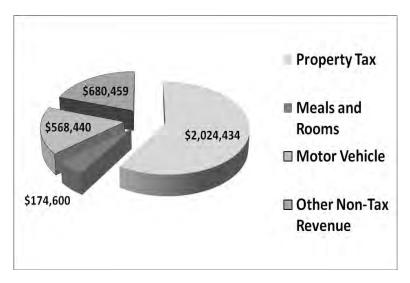
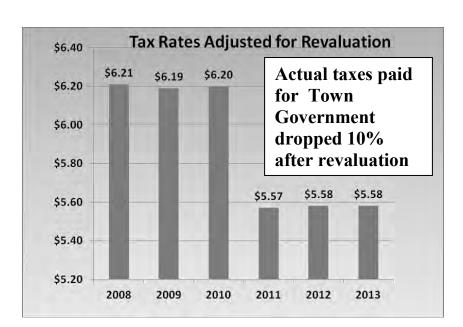
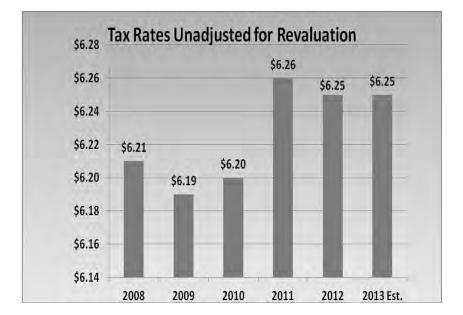


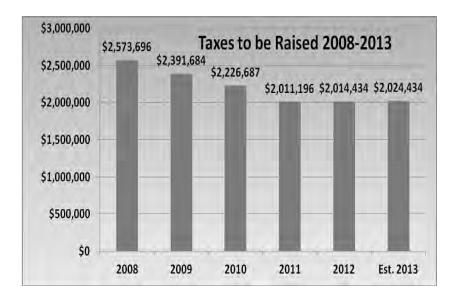
Figure 1 Town Revenue off-setting Town Expense in 2013

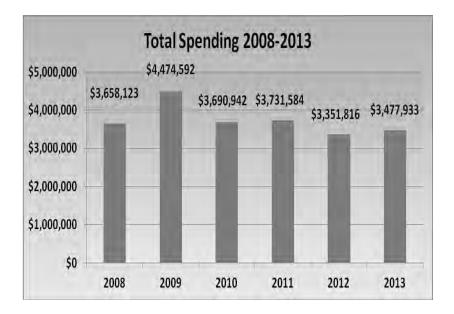




### Note that 2013 is anticipated

### Note that 2013 is anticipated







# **Town Warrant**

# **Town Warrant** Canaan, New Hampshire 2013

Grafton S.S. Town of Canaan To the inhabitants of the Town of Canaan, New Hampshire, who are qualified to vote in Town affairs.

# First Session:

The first session of the Annual Town Meeting will be held on Saturday, February 2, 2013 at 1:00 P.M. at the Canaan Elementary School. The first session will consist of explanation, discussion and debate on each of the following warrant articles, and also allow voters who are present to adopt amendments to warrant articles, except articles whose wording is prescribed by law.

# Second Session:

The second session of the Annual Town Meeting is to elect Town Officers by official ballot and to vote on all warrant articles as they may have been amended at the first session. This meeting will be held on Tuesday, March 12, 2013 at the Canaan Fire Station, 62 NH Route 118. The polls for voting by official ballot will open at 8:00 A.M. and will close at 7:00 P.M.

# Article 1

To vote by non-partisan ballot for the following Town Officers:

| POSITION                       | <u>TERM</u> |
|--------------------------------|-------------|
| One Selectman                  | 3 Years     |
| One Trustee of the Trust Funds | 3 Years     |
| One Cemetery Trustee           | 3 Years     |
| Two Planning Board Members     | 3 Years     |
| Two Library Trustees           | 3 Years     |
| One Library Trustee            | 2 Years     |
| Three Budget Committee Members | 3 Years     |

# Article 2

Shall the Town of Canaan vote to raise and appropriate as an operating budget, **not including appropriations by special warrant articles and other appropriations voted separately except as indicated**, the amounts set forth on the budget posted with the warrant or as amended by vote of the first session, for the purposes set forth therein, totaling the sum of Three Million Eighty Eight Thousand Five Hundred Twenty One Dollars (\$3,088,521.00).

Should this article be defeated, the default budget shall be Three Million Thirty Three Thousand Seven Hundred and Sixty Eight Dollars (\$3,033,768.00), which is the same as last year, with certain adjustment required by previous action of the Town of Canaan or by law: or the governing body may hold one special meeting in accordance with RSA 40:13, X and XVI, to take up the issue of a revised operating budget only.

The Board of Selectmen Yes 3 No 0 Recommends this article

The Budget Committee Yes 8 No 2 Recommends this article

# Article 3

To see if the Town will vote to raise and appropriate the sum of One Hundred Seventy One Thousand One Hundred Nine Dollars (\$171,109.00) for Water and Sewer Operations for the Town of Canaan with \$83,532.00 to be raised and appropriated for Water and \$87,577.00 to be raised and appropriated for Sewer. These funds are raised by user fees and are not funded by property taxes.

The Board of Selectmen Yes 3 No 0 **Recommends** this article The Budget Committee Yes 9 No 1 **Recommends** this article

# Article 4

To see if the Town will vote to raise and appropriate the total Hundred of One Sixty Five Thousand dollars sum (\$165,000.00) for the purchase of a dump truck to replace the 2001 Freightliner; and further, of this total, to authorize the withdrawal of up to One Hundred Sixty Five Thousand Dollars (\$165,000.00) from the Highway Equipment Capital Reserve Fund, and with no amount to be raised by taxation. Any trade in value or proceeds from the sale of the old truck is to be applied to the purchase price or returned to the Highway Equipment Capital Reserve Fund.

The Board of Selectmen Yes 3 No 0 **Recommends** this article The Budget Committee Yes 10 No 0 **Recommends** this article

# Article 5

To see if the Town will vote to raise and appropriate the sum of Ten Thousand Dollars (\$10,000.00) to be added to the previously established Revaluation Capital Reserve Fund and name the Governing Body (the Board of Selectmen) as Agents to Expend. This sum to come from the Unreserved Fund Balance as of December 31, 2012 (surplus) and will require that no additional amount be raised from taxation.

The Board of Selectmen Yes 3 No 0 **Recommends** this article The Budget Committee Yes 10 No 0 **Recommends** this article

# Article 6

To see if the Town will vote to raise and appropriate the sum of Forty Thousand Dollars (\$40,000.00) to be added to the previously established Fire Truck Capital Reserve Fund with the Legislative Body (the Voters) as Agents to Expend. This sum to come from the Unreserved Fund Balance as of December 31, 2012 (surplus) and will require that no additional amount be raised from taxation.

The Board of Selectmen Yes 3 No 0 **Recommends** this article The Budget Committee Yes 10 No 0 **Recommends** this article

# Article 7

To see if the Town will vote to raise and appropriate the sum of Ninety Thousand Dollars (\$90,000.00) to be added to the previously established Capital Reserve Fund for Highway Equipment with the Legislative Body (the Voters) as Agents to Expend. This sum to come from the Unreserved Fund Balance as of December 31, 2012 (surplus) and will require that no additional amount be raised from taxation.

The Board of Selectmen Yes 3 No 0 **Recommends** this article The Budget Committee Yes 10 No 0 **Recommends** this article

# Article 8

To see if the Town will vote to raise and appropriate the sum of Twenty Four Thousand Dollars (\$24,000.00) to be deposited in a new Capital Reserve Fund for Police Cruisers with the Legislative Body (the Voters) as Agents to Expend. This sum to come from the Unreserved Fund Balance as of December 31, 2012 (surplus) and will require that no additional amount be raised from taxation.

The Board of Selectmen Yes 3 No 0 **Recommends** this article The Budget Committee Yes 10 No 0 **Recommends** this article

# Article 9

To see if the voters will vote to require that the annual budget and all special warrant articles having a tax impact, as determined by the governing body (Selectmen) shall contain a notation stating the estimated impact of this article. The determination of the estimated tax impact shall be subject to approval by the governing body (Selectmen).

The Board of Selectmen Yes 3 No 0 Recommends this article

# Article 10 – Petitioned Article

Will the voters raise and appropriate the sum of Two Thousand Nine Hundred Thirty Two Dollars (\$2,932.00) to support Mascoma Valley Health Initiative services to Canaan residents in 2013. Services include the Indian River Youth 2 Youth after school program, community substance abuse prevention, school based oral health programs and public health program development.

Board of Selectmen Yes 1 No 2 **Does Not Recommend** this article Budget Committee Yes 4 No 6 **Does Not Recommend** this article

# Article 11 – Petitioned Article

Shall the voters raise and appropriate Ten Thousand Dollars (\$10,000.00) to Grafton County Senior Citizens Council, Inc. for services to Canaan residents in 2013. These services include congregate meals, home delivered meals, the town food pantry, transportation, outreach support, Service Link support and more. In 2012, Grafton Senior Citizens Council, Inc. provided services for 242 Canaan residents and Service Link provided services for 103 Residents. The cost of providing these services was \$152,431.26.

The Board of Selectmen Yes 2 No 1 **Recommends** this article The Budget Committee Yes 5 No 5 **Does Not Recommend** this article

# Article 12 – Petitioned Article

Shall the voters in the Town of Canaan vote to raise and appropriate the sum of Eight Thousand Five Hundred and Thirty Dollars (\$8,530.00) to be allocated to Advance Transit, Inc. to help support public transportation services in the Town of Canaan in 2013. In 2012, 9,830 passenger trips boarded Advanced Transit in Canaan. Advance Transit provided services to the Town of Canaan at a cost of \$104,000.

The Board of Selectmen Yes 2 No 1 **Recommends** this article The Budget Committee Yes 4 No 6 **Does Not Recommend** this article

# Article 13 – Petitioned Article

Shall the Town of Canaan vote to raise and appropriate the sum of Nine Thousand Seven Hundred Dollars (\$9,700.00) to help support the home health, maternal and child health, and hospice care provided in patients' homes and in community settings by the Visiting Nurse Association & Hospice of VT and NH..

The Board of Selectmen Yes 2 No 1 **Recommends** this article The Budget Committee Yes 5 No 5 **Does Not Recommend** this article

# Article 14 – Petitioned Article

To see if the Town will vote to raise and appropriate Two Thousand One Hundred and Fifty Dollars (\$2,150.00) for the support of West Central Behavioral Health which provided 123 Canaan residents with \$20,045 in charitable mental health care and \$8,917 in discounts for mental health care in fiscal year 2012 – from July 1, 2011 thru June 30, 2012. As a state designated nonprofit community mental health center, West Central Behavioral Health provides research based mental health services for many of the most vulnerable people in our region, including residents of Canaan.

Board of Selectmen Yes 1 No 2 **Does Not Recommend** this article Budget Committee Yes 3 No 7 **Does Not Recommend** this article

## **Article 15 – Petitioned Article**

Shall the voters raise and appropriate the sum of Two Thousand One Hundred Dollars (\$2,100.00) to help support the crisis intervention and support services and community outreach and violence prevention programs at WISE (Women's Information Service) located in Lebanon, NH and serving the Town of Canaan as well as twelve additional towns in the Upper Valley of Vermont and New Hampshire.

Board of Selectmen Yes 1 No 2 **Does Not Recommend** this article Budget Committee Yes 5 No 5 **Does Not Recommend** this article

## Article 16

To transact any other business that may be legally brought before this Town Meeting.

We certify that the warrant was posted on January 28, 2013 and attest this is a true copy as amended at the deliberative session on February 2, 2013.

Robert Reagan, Chairma

/S/ Scott Borthwick

lefield Marcia Littlefield IS/

# Warrant Explanatory Notes

## Article 1.

Paper ballot on Town Meeting Day for elected officials.

## Article 2.

Approval of general government funding.

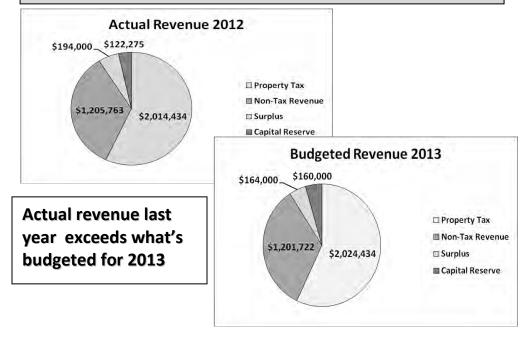
This article represents an increase of \$98,000 in the amount budgeted over 2012. The default budget would be \$50,000 less than this budget.

<u>Nearly all of this increased expense is to be paid for by non-property tax</u> <u>funds. We are sure of this revenue because we have collected at least that</u> <u>amount in the past two years.</u>

Meals & Rooms increased \$13,600 over 2012 budget - Motor Vehicles increased \$32,000

Other Non-tax revenue increased \$50,132 from more people paying fees (not higher fees) and fees from other governments

Property Taxes increase \$9,285 due to <u>new construction</u> of homes and buildings <u>not higher rates</u>



The increase expense in this budget is related to mandatory increases from the state retirement system (\$15,000), insurance (\$20,000), and dispatch (\$3,000). Expanded highway service for paved roads increases \$30,000 and reconstructed dirt roads increase \$22,000. Other increased costs include replacement equipment (\$20,000), assessing (\$5,000), Tools (\$5,000), and waste hauling (\$3,000). Payroll costs went up about \$26,000 or 2.5%. A third of this amount was because of replacement of existing employees or change in responsibilities. The balance was a 1.7% cost of living adjustment.

# Department heads cut operational costs that offset \$59,000 of the increases.

### Article 3.

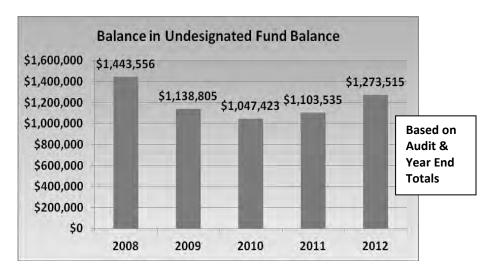
Approval of water and sewer funding. This is the same amount raised last year.

### Article 4.

Allows the Selectmen to take up to \$165,000 from monies set aside over several years to purchase a replacement for the town's 2001 6 wheel Freightliner dump truck and plow. The truck has been evaluated by the Town's mechanic and Freightliner and needs substantial repair over the next year or so including a new compressor, flywheel housing, surge tank, oil cooler, exhaust stack, air dryer, electronics, plow wing, dump body and rear end housing. These repairs will cost in excess of \$70,000. No new taxes will be raised or used.

### Undesignated Fund Balance (surplus).

Several articles used \$194,000 from surplus funds (undesignated fund balance) at the end of last year. The balance before the withdrawal was \$1,297,535 per audit. That balance increased during 2012 by \$169,980. The increase comes from unexpected revenue and by appropriated money that is not spent. The total available in the <u>undesignated fund balance is approximately \$1,273,515</u>. The following articles ask to use the increase in this fund over last year to fund capital costs or extraordinary one-time cost. The Town is required to maintain a surplus that averages about \$1 million. All expenditures from this balance must be approved by the voters. The primary use of the surplus is to fund capital reserves for the replacement of equipment. You can see the replacement plans and costs in the Capital Improvement Program report in the Town Department Reports section of this report.



## Article 5.

All properties must be revalued every five years under state law. The cost of this work is more expensive than the normal annual budget and requires an additional \$50,000 in that fifth year. This Article will fund \$10,000 of that sum every year over the next five year period to be placed in a capital reserve account. The money will not come from new taxes but will come from prior year surplus (undesignated fund balance).

## Articles 6 & 7.

These two Articles <u>fund the capital reserve funds by \$130,000</u> that build up the accounts used to buy fire and highway equipment. A typical highway truck costs about \$160,000 and a typical fire engine costs about \$320,000. The money will not come from new taxes but will come from prior year surplus (undesignated fund balance).

## Article 8.

This article would create a capital reserve account for the replacement of police cruisers and <u>put \$24,000 into it</u>. During the past several years, we have bought the cruisers from surplus (undesignated fund balance). That changes this year. We have created a schedule for replacement the cruisers that is based on the type of service the car has and averages 7 years rather than 5 years. <u>The use of a capital reserve account allows us to save about \$6,000 a year by</u> funding all of the cruisers over a longer time frame. <u>No new cruiser will be</u> <u>purchased this year</u>. The money will not come from new taxes but will come from prior year surplus (undesignated fund balance).

### Article 9.

The New Hampshire legislature passed a law this year that allows the Selectmen to add a statement to each money item to be voted on that states what the tax impact will be if the voters approve the Warrant Article. This option needs a favorable vote of the voters. It would let people know what the tax impact of a "Yes" vote would be.

## Articles 10 through 16.

These are petitioned requests for taxpayer support for community organizations.

MS-7

# BUDGET OF A TOWN WITH A MUNICIPAL BUDGET COMMITTEE

OF: Canaan

> BUDGET FORM FOR A TOWN WHICH HAS ADOPTED THE PROVISIONS OF RSA 32:14 THROUGH 32:24

Appropriations and Estimates of Revenue for the Ensuing Year January 1, \_2013\_to December 31, \_2013\_

or Fiscal Year From

### IMPORTANT:

to

Please read RSA 32:5 applicable to all municipalities.

1 Use this form to list the operating budget and all special and individual warrant articles in the appropriate recommended and not recommended area. All proposed appropriations must be on this form.

2. Hold at least one public hearing on this budget.

3. When completed, a copy of the budget must be posted with the warrant. Another copy must be placed on file with the town clerk, and a copy sent to the Department of Revenue Administration at the address below within 20 days after the meeting.

This form was posted with the warrant on (Date): BUDGET COMMITTEE Please sign in ink. that I have examined the information contained in this form and to THIS BUDGET SHALL BE POSTED WITH THE TOWN WARRANT



NH DEPARTMENT OF REVENUE ADMINISTRATION MUNICIPAL SERVICES DIVISION P.O. BOX 487, CONCORD, NH 03302-0487 (603)230-5090

> MS-7 Rev. 05/12

FY 2013

MS-7 Budget - Town of Canaan

MS-7 Rev. 10/10

0

83

| MS-7      | Budget - Town ofCanaan                    |                           |  | FY_2013_                             | I   |   |  |   |
|-----------|---|---------------------------|--|--------------------------------------|---|---|--|---|
| 1         | 2   | 3                         | 4  | 5                                    | 9   | 7   | 8  | 6   |
| ACCT.#    | PURPOSE OF APPROPRIATIONS<br>(RSA 33:3.V) | OP Bud.<br>Warr.<br>Art.# | Appropriations<br>Prior Year As<br>Approved by DRA | Actual<br>Expenditures<br>Prior Year | SELECTMEN'S A<br>Ensuing F<br>(Recommended) | SELECTMEN'S APPROPRIATIONS<br>Ensuing Fiscal Year<br>Recommended) (Not Recommended) | BUDGET COMM.<br>Ensuing<br>(Recommended) | BUDGET COMM. APPROPRIATIONS<br>Ensuing Fiscal Year<br>(Recommended) |
|           | HIGHWAYS & STREETS (cont.)                |                           |  |                                      |   |   |  |   |
| 4316      | Street Lighting                           |                           | \$ 11,000  | \$ 13,479                            | \$ 11,000                                   |   | \$ 11,000                                |   |
| 4319      | Other                                     |                           |  |                                      |   |   |  |   |
|           | SANITATION                                |                           |  |                                      |   |   |  |   |
| 4321      | Administration                            |                           |  |                                      |   |   |  |   |
| 4323      | Solid Waste Collection                    |                           | \$ 46,381  | \$ 55,840                            | \$ 52,980                                   |   | \$ 52,980                                |   |
| 4324      | Solid Waste Disposal                      |                           | \$ 102,301   | \$ 111,394                           | \$ 104,301                                  |   | \$ 104,301                               |   |
| 4325      | Solid Waste Clean-up                      |                           |  |                                      |   |   |  |   |
| 26-4329   | 4326-4329 Sewage Coll. & Disposal & Other |                           |  |                                      |   |   |  |   |
| N         | WATER DISTRIBUTION & TREATMENT            | NT                        |  |                                      |   |   |  |   |
| 4331      | Administration                            |                           |  |                                      |   |   |  |   |
| 4332      | Water Services                            |                           |  |                                      |   |   |  |   |
| 4335-4339 | Water Treatment, Conserv.& Other          |                           |  |                                      |   |   |  |   |
|           | ELECTRIC                                  |                           |  |                                      |   |   |  |   |
| 4351-4352 | Admin. and Generation                     |                           |  |                                      |   |   |  |   |
| 4353      | Purchase Costs                            |                           |  |                                      |   |   |  |   |
| 4354      | Electric Equipment Maintenance            |                           |  |                                      |   |   |  |   |
| 4359      | Other Electric Costs                      |                           |  |                                      |   |   |  |   |
|           | HEALTH/WELFARE                            |                           |  |                                      |   |   |  |   |
| 4411      | Administration                            |                           | \$ 1,072   | \$ 2,071                             | \$ 1,333                                    |   | \$ 1,333                                 |   |
| 4414      | Pest Control                              |                           |  |                                      |   |   |  |   |
| 4415-4419 | Health Agencies & Hosp. & Other           |                           |  |                                      |   |   |  |   |
| 41-4442   | 4441-4442 Administration & Direct Assist. |                           | \$ 6,282   | \$ 6,281                             | \$ 6,390                                    |   | \$ 6,390                                 |   |
| 4444      | Intergovernmental Welfare Payemnts        |                           |  |                                      |   |   |  |   |
| 45-4449   | 4445-4449 Vendor Payments & Other         |                           | \$ 51,500  | \$ 46,720                            | \$ 47,500                                   |   | \$ 47,500                                |   |
|           |   |                           |  |                                      |   |   |  |   |

84

С

|                         | 6 | SAPROPRIATIONS<br>scal Year<br>(Not Recommended)  |                      |                    |            |                    |                            |              |                                  |                    |   |                           |                      |              |                               |                                  |                                |                    |                |      |                                 |           |                                |                                |                         |                          |                    |         |         | MS-7 |
|-------------------------|---|---|----------------------|--------------------|------------|--------------------|----------------------------|--------------|----------------------------------|--------------------|---|---------------------------|----------------------|--------------|-------------------------------|----------------------------------|--------------------------------|--------------------|----------------|------|---------------------------------|-----------|--------------------------------|--------------------------------|-------------------------|--------------------------|--------------------|---------|---------|------|
|                         | 8 | BUDGET COMMITTEE'S APPROPRIATIONS<br>Ensuing Fiscal Year<br>(Recommended) (Not Recommended) |                      | \$ 10,654          | \$ 125,091 | \$ 1               | \$ 1,000                   |              | \$ 1                             |                    |   |                           |                      |              | \$ 15,000                     | \$ 2,525                         | \$ 1                           |                    |                |      | \$ 1                            |           | \$ 1                           |                                |                         |                          |                    |         |         |      |
|                         | 7 | PROPRIATIONS<br>scal Year<br>(Not Recommended)  |                      |                    |            |                    |                            |              |                                  |                    | - |                           |                      |              |                               |                                  |                                |                    |                |      |                                 |           |                                |                                |                         |                          |                    |         |         |      |
|                         | 6 | SELECTMEN'S APPROPRIATIONS<br>Ensuing Fiscal Year<br>(Recommended) (Not Recommen            |                      | \$ 10,654          | \$ 125,091 | \$ 1               | \$ 1,000                   |              | \$ 1                             |                    |   |                           |                      |              | \$ 15,000                     | \$ 2,525                         | \$ 1                           |                    |                |      | \$ 1                            |           | \$ 1                           |                                |                         |                          |                    |         |         |      |
| FY_2013                 | 5 | Actual<br>Expenditures<br>Prior Year  |                      | 10,034             | 121,564    |                    | 1,000                      |              |                                  |                    |   |                           |                      |              | 15,000                        | 3,338                            |                                |                    |                |      | 31,579                          |           | 5,587                          |                                |                         |                          |                    |         |         | 4    |
|                         | 4 | Appropriations<br>Prior Year As<br>Approved by DRA  |                      | 10,654 \$          | 121,564 \$ | 1 \$               | 1,000 \$                   |              | 1 \$                             |                    |   |                           |                      |              | 15,000 \$                     | 3,400 \$                         | 1                              |                    |                |      | 1 \$                            |           | 1 \$                           |                                |                         |                          |                    |         |         |      |
|                         | 3 | OP Bud.<br>Warr.<br>Art.# /   |                      | \$                 | \$         | \$                 | \$                         |              | \$                               |                    |   |                           |                      |              | \$                            | \$                               | \$                             |                    |                |      | \$                              |           | \$                             |                                |                         |                          |                    |         |         |      |
| Budget - Town ofCanaan_ | 2 | PURPOSE OF APPROPRIATIONS<br>(RSA 32:3,V)   | CULTURE & RECREATION | Parks & Recreation | Library    | Patriotic Purposes | Other Culture & Recreation | CONSERVATION | Admin.& Purch. of Nat. Resources | Other Conservation |   | Redevelopment and Housing | Economic Development | DEBT SERVICE | Princ Long Term Bonds & Notes | Interest-Long Term Bonds & Notes | Int. on Tax Anticipation Notes | Other Debt Service | CAPITAL OUTLAY | Land | Machinery, Vehicles & Equipment | Buildings | Improvements Other Than Bldgs. | <b>OPERATING TRANSFERS OUT</b> | To Special Revenue Fund | To Capital Projects Fund | To Enterprise Fund | - Sewer | - Water |      |
| MS-7                    | 1 | ACCT.#  |                      | 4520-4529          | 4550-4559  | 4583               | 4589                       |              | 4611-4612                        | 4619               |   | 4631-4632                 | 4651-4659            |              | 4711                          | 4721                             | 4723                           | 4790-4799          |                | 4901 | 4902                            | 4903      | 4909                           |                                | 4912                    | 4913                     | 4914               |         |         |      |

| MS-7   | Budget - Town ofCanaan          | Canaan               |                        | FY_2013    |               |   |                  |                                   |
|--------|---------------------------------|----------------------|------------------------|------------|---------------|---|------------------|-----------------------------------|
| -      | 2                               | З                    | 4                      | 5          | 9             | 7   | 8                | 6                                 |
|        |                                 | OP Bud<br>TIONS Warr | OP Bud. Appropriations | Actual     | SELECTMEN'S A | SELECTMEN'S APPROPRIATIONS<br>Ensuing Eiscal Vaar                         | BUDGET COMMITTEE | BUDGET COMMITTEE'S APPROPRIATIONS |
| ACCT.# |                                 | Art.#                | Art.# Approved by DRA  | Prior Year | (Recommended) | Ensuring Flocar Tool<br>(Recommended) (Not Recommended) (Not Recommended) | (Recommended)    | (Not Recommended                  |
|        | OPERATING TRANSFERS OUT (cont.) | S OUT (cont.)        |                        |            |               |   |                  |                                   |
|        | - Electric                      |                      |                        |            |               |   |                  |                                   |
|        | - Airport                       |                      |                        |            |               |   |                  |                                   |
| 4918   | To Nonexpendable Trust Funds    |                      |                        |            |               |   |                  |                                   |

3,088,521

ŝ

3,088,521

2,968,714 \$

2,990,693 \$

ω

**OPERATING BUDGET TOTAL** 

4919 To Fiduciary Funds

MS-7 Rev. 10/10

MS-7 Budget - Town of Canaan

FY 2013

\*\*SPECIAL WARRANT ARTICLES\*\*

Special warrant articles are defined in RSA 32.3,VI, as appropriations: 1) in petitioned warrant articles; 2) appropriations raised by bonds or notes; 3) appropriations to or from a separate fund created pursuant to law, such as capital reserve funds or trusts funds; or 4) an appropriation designated on the warrant as a special article or as a nonlapsing or nontransferable article.

| -      | 2                              | . r            | ,     | 4              | 5            |      | 6               | 7                          | 8                                 | 6                   |       |
|--------|--------------------------------|----------------|-------|----------------|--------------|------|-----------------|----------------------------|-----------------------------------|---------------------|-------|
|        |                                |                | App   | Appropriations | Actual       |      | SELECTMEN'S     | SELECTMEN'S APPROPRIATIONS | BUDGET COMMITTEE'S APPROPRIATIONS | E'S APPROPRIATIC    | SNG   |
| ACCT # | PURPOSE OF APPROPRIATIONS      | Warr.<br>Art # | Annre | Prior Year As  | Expenditures |      | Ensuing         | Ensuing Fiscal Year        | Ensuing F                         | Ensuing Fiscal Year | (hod) |
|        |                                |                | 100   | the ferman     |              | ŀ    | (populationovi) | (population of the state   | (manual lineary)                  |                     | (non  |
| 4915   | To Capital Reserve Fund        | 9,10,11        | ŝ     | 130,000        |              | ∽    | 164,000         |                            | \$ 164,000                        |                     |       |
| 4916   | To Exp.Tr.Fund                 |                |       |                |              |      |                 |                            |                                   |                     |       |
| 4917   | To Health Maint. Trust Funds   |                |       |                |              |      |                 |                            |                                   |                     |       |
|        | To Water & sewer               | 3              | \$    | 171,109        | - \$         | \$   | 171,109         |                            | \$ 171,109                        |                     |       |
|        | Advance Transit                | 7              | \$    | 8,360          | \$ 8,360     | \$ 0 | 8,530           |                            |                                   | \$ 8,               | 8,530 |
|        | Grafton County Senior Citizens | 16             | \$    | 10,000         | \$ 10,000    | \$ 0 | 10,000          |                            |                                   | \$ 10,              | 0,000 |
|        | WISE                           | 15             | \$    | 2,100          | \$ 2,100     | 0    |                 |                            |                                   | \$ 2,               | 2,100 |
|        | VNA & Hospice of VT & NH       | 18             | \$    | 9,700          | \$ 9,700     | \$ 0 | 9,700           |                            |                                   | \$ 9,               | 9,700 |
|        | West Central Behavioral Health | 19             | \$    | 2,150          | \$ 2,150     | 0    |                 |                            |                                   | \$ 2,               | 2,150 |
|        | Mascoma Valley Health          | 20             | \$    | 2,932          | \$ 2,932     | 2    |                 |                            |                                   | \$ 2,               | 2,932 |
|        | Tri-Cap                        | 21             | \$    | 5,606          | \$ 5,606     | 6    |                 |                            |                                   | \$ 5,               | 5,606 |
| S      | SPECIAL ARTICLES RECOMMENDED   | )ED            | \$    | 341,957        |              | \$   | 363,339         |                            | \$ 335,109                        |                     |       |
|        |                                |                |       |                |              |      |                 |                            |                                   |                     |       |

\*\*INDIVIDUAL WARRANT ARTICLES\*\*

"Individual" warrant articles are not necessarily the same as "special warrant articles". An example of an individual warrant article might be negotiated cost items for labor agreements, leases or items of a one time nature you wish to address individually.

| PURPOSE OF<br>ACCT.# (RS |                                 |       |                                 |      | ,                      | s                      | -   | ,                          |  |
|--------------------------|---------------------------------|-------|---------------------------------|------|------------------------|------------------------|---|----------------------------|--|
| Fire Equipm              | PURPOSE OF APPROPRIATIONS       | Warr. | Appropriations<br>Prior Year As |      | Actual<br>Expenditures | SELECTMEN'S<br>Ensuing | SELECTMEN'S APPROPRIATIONS<br>Ensuing Fiscal Year | BUDGET COMMITTE<br>Ensuing | BUDGET COMMITTEE'S APPROPRIATIONS<br>Ensuing Fiscal Year |
| Fire Equipmen            | (RSA 32:3,V)                    | Art.# | Approved by DRA                 |      | Prior Year             | (Recommended)          | (Recommended) (Not Recommended)                   | (Recommended)              | (Recommended) (Not Recommended)                          |
| in the set of            | nt                              | 4     | \$ 15,000                       | \$ ( | 15,000                 |                        |   |                            |  |
| Highway Equipment        | pment                           | 5     | \$ 107,275 \$                   | \$ 2 | 107,275 \$             | \$ 165,000             |   | \$ 165,000                 |  |
| Police Equipment         | nent                            | 10    | \$ 24,000 \$                    | \$   | 24,000                 |                        |   |                            |  |
| NH Electric Cc           | NH Electric Coop Legal Expense  | 8     | \$ 40,000                       | \$   | 11,149                 |                        |   |                            |  |
|                          |                                 |       |                                 |      |                        |                        |   |                            |  |
|                          |                                 |       |                                 |      |                        |                        |   |                            |  |
|                          |                                 |       |                                 |      |                        |                        |   |                            |  |
| INDIVIDUAL ART           | INDIVIDUAL ARTICLES RECOMMENDED | ED    | \$ 186,275                      | 10   |                        | \$ 165,000             |   | \$ 165,000                 |  |

| MS-7      | Budget - Town ofCanaan_                   |                |    | FY                         |    | 2013                                 |    |                                       |
|-----------|---|----------------|----|----------------------------|----|--------------------------------------|----|---------------------------------------|
| 1         | 2   | 3              |    | 4                          |    | 5                                    |    | 6                                     |
| ACCT.#    | SOURCE OF REVENUE                         | Warr.<br>Art.# |    | ual Revenues<br>Prior Year |    | Selectmen's<br>Estimated<br>Revenues |    | Budget<br>committee's<br>st. Revenues |
|           | TAXES                                     |                |    |                            |    |                                      |    |                                       |
| 3120      | Land Use Change Taxes - General Fund      |                | \$ | 7,026                      | \$ | 7,000                                | \$ | 7,000                                 |
| 3180      | Resident Taxes                            |                |    |                            |    |                                      |    |                                       |
| 3185      | Yield Taxes                               |                | \$ | 18,047                     | \$ | 15,000                               | \$ | 15,000                                |
| 3186      | Payment in Lieu of Taxes                  |                | \$ | 3,000                      | \$ | 1,722                                | \$ | 1,722                                 |
| 3189      | Other Taxes                               |                |    |                            |    |                                      |    | · · · · · ·                           |
| 3190      | Interest & Penalties on Delinquent Taxes  |                | \$ | 78,950                     | \$ | 92,000                               | \$ | 92,000                                |
|           | Inventory Penalties                       |                |    |                            |    |                                      |    |                                       |
| 3187      | Excavation Tax (\$.02 cents per cu yd)    |                | \$ | 34                         |    |                                      |    |                                       |
|           | LICENSES, PERMITS & FEES                  | -              |    |                            |    |                                      |    |                                       |
| 3210      | Business Licenses & Permits               |                | \$ | 1,245                      | \$ | 1,200                                | \$ | 1,200                                 |
| 3220      | Motor Vehicle Permit Fees                 |                | \$ | 575,786                    | \$ | 568,440                              | \$ | 568,440                               |
| 3230      | Building Permits                          |                | \$ | 6,363                      | \$ | 6,000                                | \$ | 6,000                                 |
| 3290      | Other Licenses, Permits & Fees            |                | \$ | 9,150                      | \$ | 7,620                                | \$ | 7,620                                 |
| 3311-3319 | FROM FEDERAL GOVERNMENT                   |                | \$ | 1,696                      |    |                                      |    |                                       |
|           | FROM STATE                                | T              | 1  |                            |    |                                      |    |                                       |
| 3351      | Shared Revenues                           |                |    |                            |    |                                      |    |                                       |
| 3352      | Meals & Rooms Tax Distribution            |                | \$ | 173,978                    | \$ | 174,600                              | \$ | 174,600                               |
| 3353      | Highway Block Grant                       |                | \$ | 138,345                    | \$ | 155,000                              | \$ | 155,000                               |
| 3354      | Water Pollution Grant                     |                | \$ | 11,094                     |    |                                      |    |                                       |
| 3355      | Housing & Community Development           |                |    |                            |    |                                      |    |                                       |
| 3356      | State & Federal Forest Land Reimbursement |                | \$ | 234                        | \$ | 250                                  | \$ | 250                                   |
| 3357      | Flood Control Reimbursement               |                |    |                            |    |                                      |    |                                       |
| 3359      | Other (Including Railroad Tax)            |                |    |                            |    |                                      |    |                                       |
| 3379      | FROM OTHER GOVERNMENTS                    |                | \$ | 61,035                     | \$ | 66,500                               | \$ | 66,500                                |
|           | CHARGES FOR SERVICES                      | -              | -  |                            |    |                                      |    |                                       |
| 3401-3406 | Income from Departments                   |                | \$ | 60,848                     | \$ | 47,700                               | \$ | 47,700                                |
| 3409      | Other Charges                             |                |    |                            |    |                                      |    |                                       |
|           | MISCELLANEOUS REVENUES                    | 1              | 1  |                            |    |                                      |    |                                       |
| 3501      | Sale of Municipal Property                |                | \$ | 3,500                      | \$ | 4,000                                | \$ | 4,000                                 |
| 3502      | Interest on Investments                   |                | \$ | 3,214                      | \$ | 7,000                                | \$ | 7,000                                 |
| 3503-3509 | Other                                     |                | \$ | 18,565                     | \$ | 29,250                               | \$ | 29,250                                |
|           | INTERFUND OPERATING TRANSFERS I           | N              | 1  |                            | 1  |                                      | _  |                                       |
| 3912      | From Special Revenue Funds                |                |    |                            |    |                                      |    |                                       |
| 3913      | From Capital Projects Funds               |                |    |                            |    |                                      |    |                                       |

7

| MS-7   | Budget - Town ofCanaan                 |                | <br>F                          | Y2 | 013                                  |  |
|--------|--|----------------|--------------------------------|----|--------------------------------------|--|
| 1      | 2                                      | 3              | 4                              |    | 5                                    | 6                                      |
| ACCT.# | SOURCE OF REVENUE                      | Warr.<br>Art.# | <br>ual Revenues<br>Prior Year |    | Selectmen's<br>Estimated<br>Revenues | Budget<br>Committee's<br>Est. Revenues |
|        | INTERFUND OPERATING TRANSFERS IN (co   | ont.)          |                                |    |                                      |  |
| 3914   | From Enterprise Funds                  |                |                                |    |                                      |  |
|        | Sewer - (Offset)                       |                | \$<br>87,577                   | \$ | 87,577                               | \$<br>87,577                           |
|        | Water - (Offset)                       |                | \$<br>83,532                   | \$ | 83,532                               | \$<br>83,532                           |
|        | Electric - (Offset)                    |                |                                |    |                                      |  |
|        | Airport - (Offset)                     |                |                                |    |                                      |  |
| 3915   | From Capital Reserve Funds             |                | \$<br>122,275                  | \$ | 165,000                              | \$<br>165,000                          |
| 3916   | From Trust & Fiduciary Funds           |                |                                |    |                                      |  |
| 3917   | Transfers from Conservation Funds      |                |                                |    |                                      |  |
|        | OTHER FINANCING SOURCES                |                |                                |    |                                      |  |
| 3934   | Proc. from Long Term Bonds & Notes     |                |                                |    |                                      |  |
|        | Amounts Voted From Fund Balance        |                |                                |    |                                      |  |
|        | Estimated Fund Balance to Reduce Taxes |                | \$<br>194,000                  | \$ | 164,000                              | \$<br>164,000                          |
| L I    | OTAL ESTIMATED REVENUE & CREDI         | тs             | \$<br>1,659,493                | \$ | 1,683,391                            | \$<br>1,683,391                        |

### \*\*BUDGET SUMMARY\*\*

|   | PRIOR YEAR      | REC | SELECTMEN'S<br>OMMENDED BUDGET | DGET COMMITTEE'S<br>OMMENDED BUDGET |
|---|-----------------|-----|--------------------------------|-------------------------------------|
| Operating Budget Appropriations Recommended (from pg. 5)  | \$<br>2,990,683 | \$  | 3,088,521                      | \$<br>3,088,521                     |
| Special Warrant Articles Recommended (from pg. 6)         | \$<br>341,957   | \$  | 363,339                        | \$<br>335,109                       |
| Individual Warrant Articles Recommended (from pg. 6)      | \$<br>186,275   | \$  | 165,000                        | \$<br>165,000                       |
| TOTAL Appropriations Recommended                          | \$<br>3,518,915 | \$  | 3,616,860                      | \$<br>3,588,630                     |
| Less: Amount of Estimated Revenues & Credits (from above) | \$<br>1,659,493 | \$  | 1,683,391                      | \$<br>1,683,391                     |
| Estimated Amount of Taxes to be Raised                    | \$<br>1,859,422 | \$  | 1,933,469                      | \$<br>1,905,239                     |

Maximum Allowable Increase to Budget Committee's Recommended Budget per RSA 32:18: \$408,210 \$3,928,215 (See Supplemental Schedule With 10% Calculation)

89

## **BUDGET COMMITTEE SUPPLEMENTAL SCHEDULE**

(For Calculating 10% Maximum Allowable Increase) (RSA 32:18, 32:19, & 32:21)

Use VERSION #1 if budget does not contain Collective Bargaining Cost Items; RSA 32:21 Water Costs; or RSA 32:18-a Bond Override

LOCAL GOVERNMENTAL UNIT: Canaan \_\_\_\_\_ FISCAL YEAR END\_2013\_\_

|  | RECOMMENDED<br>AMOUNT |
|--|-----------------------|
| 1. Total <b>RECOMMENDED</b> by Budget Committee (See<br>Posted Budget MS-7, 27, or 37) | \$3,588,630           |
| LESS EXCLUSIONS:   | \$15,000              |
| 2. Principal: Long-Term Bonds & Notes  |                       |
| 3. Interest: Long-Term Bonds & Notes   | \$2,525               |
| 4. Capital Outlays Funded From Long-Term Bonds &Notes per RSA 33:8 & 33:7-b.           |                       |
| 5. Mandatory Assessments   |                       |
| 6. Total exclusions (Sum of rows 2 - 5)  | < \$17,525 >          |
| 7. Amount recommended less recommended<br>Exclusion amounts (line 1 less line 6)       | \$3,571,105           |
| 8. Line 7 times 10%  | \$357,110             |
| 9. Maximum Allowable Appropriations (lines 1 + 8)                                      | \$3,928,215           |

Line 8 is the maximum allowable increase to budget committee's recommended budget.

Attach a copy of this completed supplemental schedule to the back of the budget form.

DEFAULT BUDGET OF THE TOWN

OF: Canaan, New Hampshire

10

For the Ensuing Year January 1, \_\_2013\_to December 31, \_2013\_

or Fiscal Year From \_\_\_\_

RSA 40:13, IX (b) "Default budget" as used in this subdivision means the amount of the same appropriations as contained in the operating budget authorized for the previous year, reduced and increased, as the case may be, by debt service, contracts, and other obligations previously incurred or mandated by law, and reduced by onetime expenditures contained in the operating budget. For the purposes of this paragraph, one-time expenditures shall be appropriations not likely to recur in the succeeding budget, as determined by the governing body, unless the provisions of RSA 40:14-b are adopted, of the local political subdivision.

1. Use this form to list the default budget calculation in the appropriate columns.

2. Post this form or any amended version with proposed operating budget (MS-6 or MS-7) and the warrant.

3. Per RSA 40:13, XI, (a), the default budget shall be disclosed at the first budget hearing.

### GOVERNING BODY (SELECTMEN)

### or

### Budget Committee if RSA 40:14-b is adopted

declare that I have examined the information contained in this form and to the best of my belief it is true, correct and complete.

NH DEPARTMENT OF REVENUE ADMINISTRATION MUNICIPAL SERVICES DIVISION P.O. BOX 487, CONCORD, NH 03302-0487 (603)230-5090

> MS.DT Rev. 12/11

MS-DT

| Default Budge | et - | Town | of |  |
|---------------|------|------|----|--|
|---------------|------|------|----|--|

|           | Default Budget - Town of                  |   |         |                           |        |                                   | _ FY    |                |            |
|-----------|---|---|---------|---------------------------|--------|-----------------------------------|---------|----------------|------------|
| 1         | 2   | 3   |         | 4                         |        | 5                                 |         | 6              |            |
| Acct. #   | PURPOSE OF APPROPRIATIONS<br>(RSA 32:3,V) | Prior Year<br>Adopted<br>Operating Budget |         | Reductions &<br>Increases |        | Minus<br>1-Time<br>Appropriations |         | DEFAULT BUDGET |            |
|           | GENERAL GOVERNMENT                        |   |         |                           |        | -                                 |         |                |            |
| 4130-4139 | Executive                                 | \$  | 72,441  |                           |        |                                   |         | \$             | 72,441     |
| 4140-4149 | Election, Reg. & Vital Statistics         | \$  | 86,896  | \$                        | 497    | \$                                | (4,450) | \$             | 82,943     |
| 4150-4151 | Financial Administration                  | \$  | 84,256  |                           |        |                                   |         | \$             | 84,256     |
| 4152      | Revaluation of Property                   | \$  | 93,601  | \$                        | 456    |                                   |         | \$             | 94,057     |
| 4153      | Legal Expense                             | \$  | 36,119  |                           |        |                                   |         | \$             | 36,119     |
| 4155-4159 | Personnel Administration                  | \$  | 378,323 | \$                        | 20,885 |                                   |         | \$             | 399,208    |
| 4191-4193 | Planning & Zoning                         | \$  | 1,104   |                           |        |                                   |         | \$             | 1,104      |
| 4194      | General Government Buildings              | \$  | 71,824  | \$                        | 247    |                                   |         | \$             | 72,071     |
| 4195      | Cemeteries                                | \$  | 31,268  |                           |        |                                   |         | \$             | 31,268     |
| 4196      | Insurance                                 | \$  | 31,284  | \$                        | 6,022  |                                   |         | \$             | 37,306     |
| 4197      | Advertising & Regional Assoc.             |   |         |                           |        |                                   |         | \$             | -          |
| 4199      | Other General Government                  | \$  | 74,673  |                           |        |                                   |         | \$             | 74,673     |
|           | PUBLIC SAFETY                             |   |         |                           |        |                                   |         |                |            |
| 4210-4214 | Police                                    | \$  | 506,075 | \$                        | 15,609 |                                   |         | \$             | 521,684    |
| 4215-4219 | Ambulance                                 | \$  | 55,000  |                           |        |                                   |         | \$             | 55,000     |
| 4220-4229 | Fire                                      | \$  | 104,704 |                           |        |                                   |         | \$             | 104,704    |
| 4240-4249 | Building Inspection                       | \$  | 11,972  |                           |        |                                   |         | \$             | 11,972     |
| 4290-4298 | Emergency Management                      | \$  | 54,202  |                           |        |                                   |         | \$             | 54,202     |
| 4299      | Other (Incl. Communications)              |   |         |                           |        |                                   |         | \$             | -          |
|           | AIRPORT/AVIATION CENTER                   |   |         | _                         |        | -                                 |         | 1              |            |
| 4301-4309 | Airport Operations                        |   |         |                           |        |                                   |         | \$             | -          |
|           | HIGHWAYS & STREETS                        |   |         | _                         |        |                                   |         |                |            |
| 4311      | Administration                            | \$  | 52,989  | \$                        | 524    |                                   |         | \$             | 53,513     |
| 4312      | Highways & Streets                        | \$  | 755,099 | \$                        | 3,620  |                                   |         | \$             | 758,719    |
| 4313      | Bridges                                   | \$  | 1       |                           |        |                                   |         | \$             | 1          |
| 4316      | Street Lighting                           | \$  | 11,000  |                           |        |                                   |         | \$             | 11,000     |
| 4319      | Other                                     | \$  | 118,703 | \$                        | 540    |                                   |         | \$             | 119,243    |
|           | SANITATION                                |   |         | <u> </u>                  |        |                                   |         |                |            |
| 4321      | Administration                            |   |         |                           |        |                                   |         | \$             | -          |
| 4323      | Solid Waste Collection                    |   |         |                           |        |                                   |         | \$             | -          |
| 4324      | Solid Waste Disposal                      | \$  | 148,682 |                           |        |                                   |         | \$             | 148,682    |
| 4325      | Solid Waste Clean-up                      |   |         |                           |        |                                   |         | \$             | -          |
| 4326-4329 | Sewage Coll. & Disposal & Other           |   |         |                           |        |                                   |         | \$             | -<br>MS-DT |

2

|           | Default Budget - Town of                     |          |   |                           | _ FY                              |         |            |
|-----------|--|----------|---|---------------------------|-----------------------------------|---------|------------|
| 1         | 2  |          | 3                                       | 4                         | 5                                 |         | 6          |
| Acct. #   | PURPOSE OF APPROPRIATIONS<br>(RSA 32:3,V)    |          | Prior Year<br>Adopted<br>erating Budget | Reductions &<br>Increases | Minus<br>1-Time<br>Appropriations | DEFA    | ULT BUDGET |
|           | WATER DISTRIBUTION & TREATMENT               | -        |   | 1                         |                                   | 1       |            |
| 4331      | Administration                               |          |   |                           |                                   | \$      | -          |
| 4332      | Water Services                               |          |   |                           |                                   | \$      | -          |
| 4335-4339 | Water Treatment, Conserv.& Other<br>ELECTRIC | \$       | 3,800                                   |                           |                                   | \$      | 3,800      |
| 4054 4050 | 1  | 1        |   | [                         | 1                                 | \$      |            |
| 4351-4352 | Admin. and Generation                        | -        |   |                           |                                   | چ<br>\$ |            |
| 4353      | Purchase Costs                               |          |   |                           |                                   | ۰<br>ج  | -          |
| 4354      | Electric Equipment Maintenance               |          |   |                           |                                   | -       | -          |
| 4359      | Other Electric Costs<br>HEALTH               | <u> </u> |   |                           | I                                 | \$      | -          |
| 4411      | Administration                               | \$       | 1,072                                   | [                         | [                                 | \$      | 1,072      |
| 4414      | Pest Control                                 | Ψ        | 1,072                                   |                           |                                   | \$      | 1,072      |
|           | Health Agencies & Hosp. & Other              |          |   |                           |                                   | \$      | -          |
| 4415-4419 | WELFARE                                      | <u> </u> |   |                           |                                   | Ψ       | -          |
| 4441-4442 | Administration & Direct Assist.              | \$       | 5,835                                   |                           |                                   | \$      | 5.835      |
| 4444      | Intergovernmental Welfare Pymnts             | <u> </u> | ,                                       |                           |                                   | \$      | -          |
| 4445-4449 | Vendor Payments & Other                      | \$       | 51,947                                  |                           |                                   | \$      | 51,947     |
|           | CULTURE & RECREATION                         | 1 *      | - 1-                                    | <u>.</u>                  | <u>J</u>                          |         | - /-       |
| 4520-4529 | Parks & Recreation                           | \$       | 6,854                                   |                           |                                   | \$      | 6,854      |
| 4550-4559 | Library                                      | \$       | 121,564                                 |                           |                                   | \$      | 121,564    |
| 4583      | Patriotic Purposes                           | \$       | 1                                       |                           |                                   | \$      | 1          |
| 4589      | Other Culture & Recreation                   | \$       | 1,000                                   |                           |                                   | \$      | 1,000      |
|           | CONSERVATION                                 |          |   | -                         |                                   |         |            |
| 4611-4612 | Admin.& Purch. of Nat. Resources             |          |   |                           |                                   | \$      | -          |
| 4619      | Other Conservation                           | \$       | 1                                       |                           |                                   | \$      | 1          |
| 4631-4632 | <b>REDEVELOPMENT &amp; HOUSING</b>           |          |   |                           |                                   | \$      | -          |
| 4651-4659 | ECONOMIC DEVELOPMENT                         |          |   |                           |                                   | \$      | -          |
|           | DEBT SERVICE                                 |          |   |                           | -                                 |         |            |
| 4711      | Princ Long Term Bonds & Notes                | \$       | 15,000                                  |                           | ļ                                 | \$      | 15,000     |
| 4721      | Interest-Long Term Bonds & Notes             | \$       | 3,400                                   | \$ (875)                  |                                   | \$      | 2,525      |
| 4723      | Int. on Tax Anticipation Notes               | \$       | 1                                       |                           |                                   | \$      | 1          |
| 4790-4799 | Other Debt Service                           |          |   |                           |                                   | \$      | -          |

MS-DT Rev. 10/10

|         | Default Budget - Town of                  |   |                           | FY                                |                |  |
|---------|---|---|---------------------------|-----------------------------------|----------------|--|
| 1       | 2   | 3   | 4                         | 5                                 | 6              |  |
| Acct. # | PURPOSE OF APPROPRIATIONS<br>(RSA 32:3,V) | Prior Year<br>Adopted<br>Operating Budget | Reductions &<br>Increases | Minus<br>1-Time<br>Appropriations | DEFAULT BUDGET |  |
|         | CAPITAL OUTLAY                            |   |                           |                                   |                |  |
| 4901    | Land                                      |   |                           |                                   | \$-            |  |
| 4902    | Machinery, Vehicles & Equipment           | \$ 1                                      |                           |                                   | \$ 1           |  |
| 4903    | Buildings                                 |   |                           |                                   | \$-            |  |
| 4909    | Improvements Other Than Bldgs.            | \$ 1                                      |                           |                                   | \$ 1           |  |
|         | OPERATING TRANSFERS OUT                   |   |                           |                                   | -              |  |
| 4912    | To Special Revenue Fund                   |   |                           |                                   | \$-            |  |
| 4913    | To Capital Projects Fund                  |   |                           |                                   | \$-            |  |
| 4914    | To Enterprise Fund                        |   |                           |                                   | \$-            |  |
|         | Sewer-                                    |   |                           |                                   | \$-            |  |
|         | Water-                                    |   |                           |                                   | \$-            |  |
|         | Electric-                                 |   |                           |                                   | \$-            |  |
|         | Airport-                                  |   |                           |                                   | \$-            |  |
| 4917    | To Health Maint. Trust Funds              |   |                           |                                   | \$-            |  |
| 4918    | To Nonexpendable Trust Funds              |   |                           |                                   | \$-            |  |
| 4919    | To Fiduciary Funds                        |   |                           |                                   | \$-            |  |
|         | TOTAL                                     | \$ 2,990,693                              | \$ 47,525                 | \$ (4,450)                        | \$ 3,033,768   |  |

### Please use the box below to explain increases or reductions in columns 4 & 5.

| Acct # | Explanation for Increases         | Acct # | Explanation for Reductions        |
|--------|-----------------------------------|--------|-----------------------------------|
| 4140   | State Retirement                  | 4140   | No general election in 2013       |
| 4152   | State Retirement                  | 4721   | Reduced pricipal reduces interest |
| 4155   | Contracted health benefits        |        |                                   |
| 4194   | State Retirement                  |        |                                   |
| 4196   | Contracted Property and Liability |        |                                   |
| 4210   | State Retirement                  |        |                                   |
| 4311   | State Retirement                  |        |                                   |
| 4312   | State Retirement                  |        |                                   |
| 4319   | State Retirement                  |        |                                   |
| 4210   | Contracted wage increase          |        |                                   |



# Town of Canaan

Town Clerk/Tax Collector PO Box 38 1169 US Route 4 Canaan, New Hampshire 03741

Phone: (603) 523-7106, ext 2 FAX: (603) 523-4526 E-mail: vmcalister@canaannh.org

# MINUTES of Town Meeting

# **Deliberative Session**

# February 4, 2012

and

# Day of Voting

# MARCH 13, 2012

# Town of Canaan, NH

# REPORT OF TOWN MEETING DELIBERATIVE SESSION

The Deliberative Session of the Annual Town Meeting was called to order by Moderator Pro Tempore Ben Yamashita at the Canaan Elementary School on Saturday, February 4, 2012, at 1:00 pm. After the Pledge of Allegiance, the Moderator read the rules: 1) no smoking on the premises; 2) only legally registered voters from Canaan may exercise their voting rights; 3) a person must be recognized by the chair prior to speaking and then should direct all comments through the Moderator; 4) all discussion must be related to the article on the floor; 5) there can only be one amendment at a time on the floor; 6) amendments must be in writing; 7) negative motions will not be accepted; 8) the right to speak as well as the right to be heard will be respected; and 9) five or more signatures will be required for a petition for a paper ballot on any article. Ben asked permission for Mike Samson, Town Administrator and Bernie Waugh, Town Attorney to speak.

## Article 2

Shall the Town of Canaan vote to raise and appropriate as an operating budget, not including appropriations by special warrant articles and other appropriations voted separately except as indicated, the amounts set forth on the budget posted with the warrant or as amended by vote of the first session, for the purposes set forth therein, totaling the sum of Two Million Nine Hundred Ninety Thousand Six Hundred Ninety Three Dollars (\$2,990,693.00).

Should this article be defeated, the default budget shall be Two Million Nine Hundred and Ninety Nine Thousand Two Hundred and Thirty Seven Dollars (\$2,999,237.00), which is the same as last year, with certain adjustment required by previous action of the Town of Canaan or by law: or the governing body may hold one special meeting in accordance with RSA 40:13, X and XVI, to take up the issue of a revised operating budget only.

The Board of Selectmen recommends this article 3-0 The Budget Committee recommends this article 8-2

A motion to accept Article 2 was made by Milton Wilson, second by Brenda Souza. Milton asked that people use the microphone to speak to help the hearing impaired. No further

## discussion so the Moderator declared that Article 2 be placed on the ballot as written.

# Article 3

To see if the Town will vote to raise and appropriate the sum of One Hundred Seventy One Thousand One Hundred Nine Dollars (\$171,109.00) for Water and Sewer Operations for the Town of Canaan. These funds are raised by user fees and are not funded by property taxes.

The Board of Selectmen recommends this article 3-0 The Budget Committee recommends this article 8-0

A motion to accept Article 3 was made by Milton Wilson, second by Audrey Armstrong. Milton Wilson asked when the rate increase for water/sewer will take effect. Mike Samson explained that the new rates will begin with the first billing in 2012. Our financial reserves are depleted leaving us with little money for emergencies, so we need to build that back up. The users will be rewarded for conserving water, and the large users will be penalized. After work was completed in 2011 at the sewer plant there was a 36% increase in capacity, adding 75 residential units to the system. No further discussion so the Moderator declared that Article 3 be placed on the ballot as written.

# Article 4

To see if the Town will vote to raise and appropriate a sum not to exceed Fifteen Thousand Dollars (\$15,000.00) to purchase a used crew cab truck and cap to replace the 2003 Ford Explorer used as a command and quick response vehicle and authorize the withdrawal of up to Fifteen Thousand Dollars (\$15,000.00) from the Fire Truck Capital Reserve Fund created for that purpose. The use of the Capital Reserve will require that no additional amount be raised from taxation.

The Board of Selectmen recommends this article 3-0 The Budget Committee recommends this article 8-0 A motion to accept Article 4 was made by Bill Bellion, second by Karen Ricard. Bill Bellion spoke about the advantages to replacing this vehicle. Bill said the vehicle was not a Ford Explorer that they were replacing. Eleanor Davis made a motion to take out the word Explorer, and leave it as 2003 Ford, second by Bill Bellion. Voted and the ayes have it. No further discussion, so the Moderator declared that Article 4 be place on the ballot as amended.

## Article 5

To see if the Town will vote to raise and appropriate the total sum of One Hundred Eleven Thousand, Two Hundred Seventyfive dollars (\$111,275.00) for the purchase of two items of equipment: a Backhoe Loader with 4WD, buckets, a thumb and multiple function hydraulics to replace the 2004 JCB Backhoe, and a 25 ton equipment trailer to replace the 1989 20 ton Eager Beaver Trailer; and further, of this total, to authorize the withdrawal of up to One Hundred Seven Thousand, Two Hundred Seventy-five Dollars (\$107,275.00) from the Highway Equipment Capital Reserve Fund, with the remaining Four Thousand Dollars (\$4,000.00) to come from the sale of the older Trailer, and with no amount to be raised by taxation.

The Board of Selectmen recommends this article 3-0 The Budget Committee recommends this article 8-0

## A motion to accept Article 5 was made by Robert Scott, second by Karen Ricard. No discussion, so the Moderator declared that Article 5 be placed on the ballot as written.

## Article 6

To see if the Town will vote to discontinue the position of elected Road Agent and to designate the position of appointed Road Agent as Highway Supervisor. If this article passes, then under state law (RSA 669:17-b) the existing elective position will remain in effect until Town Meeting of 2013, at which time the Selectmen will appoint a duly qualified Highway Department Supervisor.

The Board of Selectmen recommends this article 3-0

A motion to accept Article 6 was made by Marcia Wilson, second by Sam Frank. Milton Wilson said that he would like to see the Road Agent remain an elected position. He said that it was nothing personal, and that Bob Scott is doing a fine job. Bob Reagan explained that the highway department is a large department with 100 miles of roads and they need to plan more than 3 years ahead to be effective. No further discussion so the Moderator declared that Article 6 be placed on the ballot as written.

## Article 7

To see if the Town will vote to raise and appropriate the sum of Ten Thousand Dollars (\$10,000.00) to be added to the previously established Revaluation Capital Reserve Fund and name the Governing Body (the Board of Selectmen) as Agents to Expend. This sum to come from the Unreserved Fund Balance as of December 31, 2011 (surplus) and will require that no additional amount be raised from taxation.

The Board of Selectmen recommends this article 3-0 The Budget Committee recommends this article 8-0

A motion to accept Article 7 was made by Vicky McAlister, second by Marcia Wilson. No discussion, so the Moderator declared that Article 7 be placed on the ballot as written.

# Article 8

To see if the Town will vote to raise and appropriate the sum of Forty Thousand Dollars (\$40,000.00) to be added to the previously established Fire Truck Capital Reserve Fund with the Legislative Body (the Voters) as Agents to Expend. This sum to come from the Unreserved Fund Balance as of December 31, 2011 (surplus) and will require that no additional amount be raised from taxation.

The Board of Selectmen recommends this article 3-0 The Budget Committee recommends this article 8-0

A motion to accept Article 8 was made by Bill Bellion, second by George Lazarus. Bill Bellion reinforced how important it is to continue the process to build up funds for future big ticket items such as a fire truck. No further discussion so the Moderator declared that Article 8 be placed on the ballot as written.

## Article 9

To see if the Town will vote to raise and appropriate the sum of Eighty Thousand Dollars (\$80,000.00) to be added to the previously established Capital Reserve Fund for Highway Equipment with the Legislative Body (the Voters) as Agents to Expend. This sum to come from the Unreserved Fund Balance as of December 31, 2011 (surplus) and will require that no additional amount be raised from taxation.

The Board of Selectmen recommends this article 3-0 The Budget Committee recommends this article 8-0

A motion to accept Article 9 was made by Bob Scott, second by Bob Goerke. No discussion, so the Moderator declared that Article 9 be placed on the ballot as written.

## Article 10

To see if the Town will vote to raise and appropriate the sum of Twenty Four Thousand Dollars (\$24,000.00) to purchase a Ford Taurus AWD police cruiser to replace the 2006 Crown Victoria and to be used as a patrol vehicle. Twenty Four Thousand Dollars of this amount to come from the Unreserved Fund Balance as of December 31, 2011 (surplus) and will require that no additional amount be raised from taxation.

The Board of Selectmen recommends this article 3-0 The Budget Committee recommends this article 8-0

A motion to accept Article 10 was made by Sam Frank, second by George Lazarus. Sam Frank spoke in favor of this article. Mike Samson explained that there is a replacement structure set up for the cruisers. Shirley Packard asked how much money is in the unreserved fund balance? Mike Samson explained that after the voting, if all articles pass, the fund would be left with just over one million dollars. No further discussion so the Moderator declared that Article 10 be placed on the ballot as written.

# Article 11

To see if the Town will vote to raise and appropriate the sum of Forty Thousand Dollars (\$40,000.00) to fund additional legal representation and consultants for the Town of Canaan on a tax assessment abatement appeal by New Hampshire Electric Cooperative. Forty Thousand Dollars of this amount to come from the Unreserved Fund Balance as of December 31, 2011 (surplus) and will require that no additional amount be raised from taxation.

The Board of Selectmen recommends this article 3-0 The Budget Committee recommends this article 8-0

A motion to accept Article 11 was made by Marcia Wilson, second by Audrey Armstrong. Milton Wilson asked for an explanation concerning this article. Mike Samson explained that NH Electric Cooperative wants to use the book value instead of fair market value for assessing property tax valuations. We will lose approximately \$50,000 a year if they are successful, and will set a precedent for future taxation. No further discussion so the Moderator declared that Article 11 be placed on the ballot as written.

# Article 12

To see if the voters will approve the cost item included in the collective bargaining agreement reached between the Town of Canaan and AFSCME Local 3657 Police Department Employees which calls for the following increases in salaries and benefits at the current staffing level:

Contract Year Estimated Increase

2012 \$8,782

2013 CPI\* increase if possible without raising property taxes

2014 CPI\* increase if possible without raising property taxes

\* Consumer Price Index – a common measure of inflation

The additional costs attributable to the increase in salaries and benefits are INCLUDED in Article 2 and no additional appropriation is required. The Board of Selectmen recommends this article 3-0 The Budget Committee recommends this article 8-0

A motion to accept Article 12 was made by Sam Frank, second by Brenda Souza. Milton Wilson asked if the bargaining is finished. Mike Samson said yes, the agreement was signed in November and the employees were extremely cooperative. No further discussion so the Moderator declared that Article 12 be placed on the ballot as written.

## Article 13

Are you in favor of the adoption of the Drinking Water Protection Ordinance as proposed by the planning board?

The Board of Selectmen recommends this article 2-1

A motion to accept Article 13 was made by John Bergeron, second by Marcia Wilson. John Bergeron gave a presentation concerning this article. There is a statement in the Ordinance that the Fire Chief may do inspections. Bill Bellion had an issue with this, and said that he would like to have been involved before the ordinance was put together. John Bergeron pointed out that it said may, not shall, so it was not mandatory that the Fire Chief do inspections. It is there in case he is needed. Milton Wilson asked about the building permit Mike Samson explained that we have a building process. inspector that does the permits and he has the requirements for drinking water protection. Craig Lawler wanted to know who on the planning board was qualified to put this ordinance together? John told him that there were public hearings in 2011 to put the ordinance together. Eleanor Davis wanted to know who voted no on the Board of Selectmen? Scott Borthwick said that he did. He believes that we have enough regulations in place. No further discussion so the Moderator declared that Article 13 be placed on the ballot as written.

## Article 14

To see if the Town will vote to accept by deed the property owned by the estate of Catherine Bates at 49 NH Route 118, Tax Map 15A-67-00 in payment of deferred taxes and further authorize the Selectmen to sell said property by public sale.

The Board of Selectmen recommends this article 3-0

A motion to accept Article 14 was made by Philip Carter, second by Audrey Armstrong. Mike Samson explained that this property will be listed and made available to the public for purchase. Eleanor Davis wanted to know what will happen to the adjacent lot that the Town of Canaan owns next to the Bates property. Mike said that there are no plans at this time for that property. No further discussion so the Moderator declared that Article 14 be placed on the ballot as written.

The Moderator asked for a 10 minute break

## Article 15 – Petitioned Article

Shall the Town appropriate the sum of Two Thousand One Hundred Dollars (\$2,100.00) to help support the crisis intervention and support services and community outreach and violence prevention programs at WISE (Women's Information Service) located in Lebanon, NH and serving the Town of Canaan as well as fourteen additional towns in the Upper Valley of Vermont and New Hampshire.

The Board of Selectmen does not recommend this article 2-1 The Budget Committee does not recommend this article 5-3

A motion to accept Article 15 was made by Charles Townsend, second by Karen Ricard. Chuck pointed out that one of the advantages of having the Regional requests as separate articles is that it lets citizens get acquainted with the functions of the individual organizations. Chuck asked that the citizens of Canaan support WISE. Karen Wolk brought forth an amendment to add "raise and" appropriate, second by Vicky McAlister. Voted and the ayes have it, so the article will be printed as follows:

Shall the Town *raise and appropriate* the sum of Two Thousand One Hundred Dollars (\$2,100.00) to help support the crisis intervention and support services and community outreach and violence prevention programs at WISE (Women's Information Service) located in Lebanon, NH and serving the Town of Canaan as well as fourteen additional towns in the Upper Valley of Vermont and New Hampshire.

# *No further discussion so the Moderator declared that Article 15 be placed on the ballot as amended.*

#### Article 16 – Petitioned Article

We request that Ten Thousand Dollars (\$10,000.00) be appropriated to Grafton County Senior Citizens Council, Inc. for services to Canaan residents in 2012. These services include congregate meals, home delivered meals, the town food pantry, transportation, adult in-home care, outreach support, Service Link support and more. In 2011, Grafton Senior Citizens Council, Inc. provided services for 252 Canaan residents and Service Link provided services for 89 Residents. The cost of providing these services was \$200,993.58.

The Board of Selectmen recommends this article 2-1 The Budget Committee does not recommend this article 5-3

A motion to accept Article 16 was made by Brenda Souza, second by Karen Ricard. Karen Wolk brought forth an amendment to add "raised and" appropriated, second by Brenda Souza. Voted and the ayes have it, so the article will be printed as follows:

We request that Ten Thousand Dollars (\$10,000.00) be *raised* and appropriated to Grafton County Senior Citizens Council, Inc. for services to Canaan residents in 2012. These services include congregate meals, home delivered meals, the town food pantry, transportation, adult in-home care, outreach support, Service Link support and more. In 2011, Grafton Senior Citizens Council, Inc. provided services for 252 Canaan residents and Service Link provided services for 89 Residents. The cost of providing these services was \$200,993.58.

Brenda Souza and Milton Wilson spoke in favor of this article. No further discussion so the Moderator declared that Article 16 be placed on the ballot as amended.

#### **Article 17 – Petitioned Article**

We request that Eight Thousand Three Hundred and Sixty Dollars (\$8,360.00) be allocated to Advance Transit, Inc. to help support public transportation services in the Town of Canaan in 2012. In 2011, 10,021 passenger trips boarded Advanced Transit in Canaan. Advance Transit provided services to the Town of Canaan at a cost of \$100,700.

The Board of Selectmen recommends this article 2-1 The Budget Committee does not recommend this article 5-3

A motion to accept Article 17 was made by Marcia Wilson, second by Charles Townsend. Karen Wolk brought forth an amendment to add "raised and appropriated" and strike allocated, second by Marcia Wilson. Voted and the ayes have it, so the article will be printed as follows:

We request that Eight Thousand Three Hundred and Sixty Dollars (\$8,360.00) be *raised and appropriated* to Advance Transit, Inc. to help support public transportation services in the Town of Canaan in 2012. In 2011, 10,021 passenger trips boarded Advanced Transit in Canaan. Advance Transit provided services to the Town of Canaan at a cost of \$100,700.

# No further discussion so the Moderator declared that Article 17 be placed on the ballot as amended.

#### Article 18 – Petitioned Article

Shall the Town appropriate the sum of Nine Thousand Seven Hundred Dollars (\$9,700.00) to help support the home health, maternal and child health, and hospice care provided in patients' homes and in community settings by the Visiting Nurse Association & Hospice of VT and NH. Last year, the VNA & Hospice of VT and NH made 1,488 homecare visits to Canaan residents.

The Board of Selectmen recommends this article 2-1 The Budget Committee does not recommend this article 5-3

A motion to accept Article 18 was made by Marcia Wilson, second by Philip Carter. Karen Wolk brought forth an

#### amendment to add "raise and" appropriate, second by Karen Ricard. Voted and the ayes have it, so the article will be printed as follows:

Shall the Town *raise and appropriate* the sum of Nine Thousand Seven Hundred Dollars (\$9,700.00) to help support the home health, maternal and child health, and hospice care provided in patients' homes and in community settings by the Visiting Nurse Association & Hospice of VT and NH. Last year, the VNA & Hospice of VT and NH made 1,488 homecare visits to Canaan residents.

Martha Pusey spoke in favor of this article. No further discussion so the Moderator declared that Article 18 be placed on the ballot as amended.

#### Article 19 – Petitioned Article

To see if the Town will vote to raise and appropriate Two Thousand One Hundred and Fifty Dollars (\$2,150.00) for the support of West Central Behavioral Health which provided 128 Canaan residents with \$16,167 in free or discounted mental health care in FY 2011 – July 1, 2010 thru June 30, 2011. As a state designated nonprofit community mental health center, West Central Behavioral Health provides high quality, research based mental health services for many of the most vulnerable people in our region, including residents of Canaan.

The Board of Selectmen recommends this article 2-1 The Budget Committee does not recommend this article 5-2 and 1 abstention

A motion to accept Article 19 was made by Marcia Wilson, second by Audrey Armstrong. Milton Wilson spoke in favor of this article. No further discussion so the Moderator declared that Article 19 be placed on the ballot as written.

#### Article 20 – Petitioned Article

Will the voters raise and appropriate the sum of Two Thousand Nine Hundred Thirty Two Dollars (\$2,932.00) to support Mascoma Valley Health Initiative services to Canaan residents in 2012. Services include the Indian River Youth 2 Youth after school program, community substance abuse prevention, school based oral health programs and public health program development. In 2011, the Mascoma Valley Health Initiative provided services to 170 students in two schools.

The Board of Selectmen does not recommend this article 2-1 The Budget Committee does not recommend this article 5-2 and 1 abstention

A motion to accept Article 20 was made by Marcia Wilson, second by Carolyn Barney. Pat Danielson serves on the Board for Mascoma Valley Health Initiative, and spoke in favor of this organization. No further discussion so the Moderator declared that Article 20 be placed on the ballot as written.

#### **Article 21 – Petitioned Article**

To see if the Town of Canaan will vote to raise and appropriate the sum of \$5,606 for the support of the Tri-County Community Action Program – Upper Valley Contact Office. This represents a flat rate of \$18.75 per 299 Canaan households we assisted with Fuel Assistance, Electric Discount and Homeless Outreach in the fiscal year of 2010-2011. The total dollars directly spent on residents of the Town of Canaan during this same period is \$204,037 or an average of \$682 per household SAVINGS to the Town of Canaan.

The Board of Selectmen recommends this article 2-1 The Budget Committee does not recommend this article 5-3

A motion to accept Article 21 was made by Marcia Wilson, second by Pat Danielson. Pat Danielson and Milton Wilson and Nelson Therriault spoke in favor of this organization. No further discussion so the Moderator declared that Article 21 be placed on the ballot as written.

#### Article 22

To transact any other business that may be legally brought before this Town Meeting. Al Posnanski, who is a member of the Transfer/Recycling Station Committee, spoke about the new changes at the transfer station and said that they will lower our costs and increase efficiency. He pointed out how important it is to recycle.

No other business transacted. The Moderator declared the meeting adjourned at 3:00 pm.

A true copy attest:

Vicky J. McAlister Canaan Town Clerk

#### **Report of the Day of Voting**

#### March 13, 2012

The Day of Voting was called to order by Moderator Dale Barney at the Canaan Fire Station on Tuesday, March 13, 2012 at 8:00 a.m. The polls were declared open for the purpose of voting by ballots for Town Officials (Article 1), Articles 2 through 21, and School District Officials and Articles. Supervisors of the Checklist Freda Washburn and Nancy Charbono-Ricard took their positions. Joseph Frazier, Martha Pusey, and Ben Yamashita were ballot clerks, and Bob Reagan was Gatekeeper. The absentee ballots were processed at 2:30 p.m. by the Moderator. The Moderator declared the polls closed at 7:00 p.m. There were 1994 voters on the checklist, with 70 new registrations on March 13, 2012. Votes cast on the day of voting were 917, with 47 absentee ballots, for a total cast of 964.

#### **Results for Articles 1 through 21 are as follows:**

<u>Article 1:</u> To vote by non-partisan ballot for the following Town Officers:

#### <u>Selectmen</u>

*For three years* Vote for not more than (1) one

| Robert Reagan | 785* |
|---------------|------|
| (Write-ins)   | 15   |

#### <u>Treasurer</u>

*For three years* Vote for not more than (1) one

| Kendra Withington | 810* |
|-------------------|------|
| (Write-ins)       | 5    |

#### Police Chief

*For three years* Vote for not more than (1) one

| Samuel W. Frank | 782* |
|-----------------|------|
| (Write-ins)     | 24   |

#### Human Services Director

*For three years* Vote for not more than (1) one

| Nelson Therriault | 799* |
|-------------------|------|
| (Write-ins)       | 5    |

#### <u>Moderator</u>

For two years Vote for not more than (1) one

Dale Barney (Write-ins)- 71\*

#### Planning Board Member

For three years Vote for not more than (2) two

| Andrew Musz   | 648* |
|---------------|------|
| John Bergeron | 674* |
| (Write-ins)   | 10   |

#### Planning Board Member

For two years Vote for not more than (1) one Barbara L. Dolyak-----736\* (Write-ins)----- 5

#### <u>Library Trustee</u>

For two years Vote for not more than (1) one

Susan A. Remacle----- 803\* (Write-ins)----- 5

#### **Library Trustee**

For three years Vote for not more than (1) one

Denise Reitsma-----785\* (Write-ins)----- 6

#### Supervisor of the Checklist

For six years Vote for not more than (1) one

Carol Bergeron----- 797\* (Write-ins)----- 4

#### Cemetery Trustee

*For three years* Vote for not more than (1) one

Philip Carter-----816\* (Write-ins)----- 6

#### **Trustees of the Trust Funds**

*For three years* Vote for not more than (1) one

Cynthia Neily------ 809\* (Write-ins)----- 3

#### **Budget Committee Members**

For three yearsVote for not more than (3) oneDenis Salvail------618\*John H. Bergeron-652\*Eleanor J. Davis-----644\*(Write-ins)------31

#### Article 2

Shall the Town of Canaan vote to raise and appropriate as an operating budget, not including appropriations by special warrant articles and other appropriations voted separately except as indicated, the amounts set forth on the budget posted with the warrant or as amended by vote of the first session, for the purposes set forth therein, totaling the sum of Two Million Nine Hundred Ninety Thousand Six Hundred Ninety Three Dollars (\$2,990,693.00).

Should this article be defeated, the default budget shall be Two Million Nine Hundred and Ninety Nine Thousand Two Hundred and Thirty Seven Dollars (\$2,999,237.00), which is the same as last year, with certain adjustment required by previous action of the Town of Canaan or by law: or the governing body may hold one special meeting in accordance with RSA 40:13, X and XVI, to take up the issue of a revised operating budget only.

The Board of Selectmen **recommends** this article 3-0 The Budget Committee **recommends** this article 8-2

#### YES: 674\* NO: 165

#### Article 3

To see if the Town will vote to raise and appropriate the sum of One Hundred Seventy One Thousand One Hundred Nine Dollars (\$171,109.00) for Water and Sewer Operations for the Town of Canaan. These funds are raised by user fees and are not funded by property taxes.

The Board of Selectmen **recommends** this article 3-0 The Budget Committee **recommends** this article 8-0

#### <u>YES: 737\*</u> NO: 168

#### Article 4

To see if the Town will vote to raise and appropriate a sum not to exceed Fifteen Thousand Dollars (\$15,000.00) to purchase a used

crew cab truck and cap to replace the 2003 Ford used as a command and quick response vehicle and authorize the withdrawal of up to Fifteen Thousand Dollars (\$15,000.00) from the Fire Truck Capital Reserve Fund created for that purpose. The use of the Capital Reserve will require that no additional amount be raised from taxation.

The Board of Selectmen **recommends** this article 3-0 The Budget Committee **recommends** this article 8-0

#### <u>YES: 671\*</u> NO: 244

#### Article 5

To see if the Town will vote to raise and appropriate the total sum of One Hundred Eleven Thousand, Two Hundred Seventy-five dollars (\$111,275.00) for the purchase of two items of equipment: a Backhoe Loader with 4WD, buckets, a thumb and multiple function hydraulics to replace the 2004 JCB Backhoe, and a 25 ton equipment trailer to replace the 1989 20 ton Eager Beaver Trailer; and further, of this total, to authorize the withdrawal of up to One Hundred Seven Thousand, Two Hundred Seventy-five Dollars (\$107,275.00) from the Highway Equipment Capital Reserve Fund, with the remaining Four Thousand Dollars (\$4,000.00) to come from the sale of the older Trailer, and with no amount to be raised by taxation.

The Board of Selectmen **recommends** this article 3-0 The Budget Committee **recommends** this article 8-0

#### <u>YES: 648\*</u> NO: 264

#### Article 6

To see if the Town will vote to discontinue the position of elected Road Agent and to designate the position of appointed Road Agent as Highway Supervisor. If this article passes, then under state law (RSA 669:17-b) the existing elective position will remain in effect until Town Meeting of 2013, at which time the Selectmen will appoint a duly qualified Highway Department Supervisor.

The Board of Selectmen **recommends** this article 3-0

#### <u>YES: 520\*</u> NO: 379

#### Article 7

To see if the Town will vote to raise and appropriate the sum of Ten Thousand Dollars (\$10,000.00) to be added to the previously established Revaluation Capital Reserve Fund and name the Governing Body (the Board of Selectmen) as Agents to Expend. This sum to come from the Unreserved Fund Balance as of December 31, 2011 (surplus) and will require that no additional amount be raised from taxation.

The Board of Selectmen **recommends** this article 3-0 The Budget Committee **recommends** this article 8-0

#### <u>YES: 638\*</u> NO: 263

#### Article 8

To see if the Town will vote to raise and appropriate the sum of Forty Thousand Dollars (\$40,000.00) to be added to the previously established Fire Truck Capital Reserve Fund with the Legislative Body (the Voters) as Agents to Expend. This sum to come from the Unreserved Fund Balance as of December 31, 2011 (surplus) and will require that no additional amount be raised from taxation.

The Board of Selectmen **recommends** this article 3-0 The Budget Committee **recommends** this article 8-0

#### <u>YES: 698\*</u> NO: 211

#### Article 9

To see if the Town will vote to raise and appropriate the sum of Eighty Thousand Dollars (\$80,000.00) to be added to the previously established Capital Reserve Fund for Highway Equipment with the Legislative Body (the Voters) as Agents to Expend. This sum to come from the Unreserved Fund Balance as of December 31, 2011 (surplus) and will require that no additional amount be raised from taxation.

The Board of Selectmen **recommends** this article 3-0 The Budget Committee **recommends** this article 8-0

#### Article 10

To see if the Town will vote to raise and appropriate the sum of Twenty Four Thousand Dollars (\$24,000.00) to purchase a Ford Taurus AWD police cruiser to replace the 2006 Crown Victoria and to be used as a patrol vehicle. Twenty Four Thousand Dollars of this amount to come from the Unreserved Fund Balance as of December 31, 2011 (surplus) and will require that no additional amount be raised from taxation.

The Board of Selectmen **recommends** this article 3-0 The Budget Committee **recommends** this article 8-0

#### Article 11

To see if the Town will vote to raise and appropriate the sum of Forty Thousand Dollars (\$40,000.00) to fund additional legal representation and consultants for the Town of Canaan on a tax assessment abatement appeal by New Hampshire Electric Cooperative. Forty Thousand Dollars of this amount to come from the Unreserved Fund Balance as of December 31, 2011 (surplus) and will require that no additional amount be raised from taxation.

The Board of Selectmen **recommends** this article 3-0 The Budget Committee **recommends** this article 8-0

#### Article 12

To see if the voters will approve the cost item included in the collective bargaining agreement reached between the Town of Canaan and AFSCME Local 3657 Police Department Employees which calls for the following increases in salaries and benefits at the current staffing level:

Contract Estimated Increase

Year

2012 \$8,782

2013 CPI\* increase if possible without raising property taxes

2014 CPI\* increase if possible without raising property taxes

\* Consumer Price Index – a common measure of inflation

The additional costs attributable to the increase in salaries and benefits are INCLUDED in Article 2 and no additional appropriation is required.

The Board of Selectmen **recommends** this article 3-0 The Budget Committee **recommends** this article 8-0

#### <u>YES: 599\*</u> NO: 338

#### Article 13

Are you in favor of the adoption of the Drinking Water Protection Ordinance as proposed by the planning board?

The Board of Selectmen recommends this article 2-1

#### <u>YES: 670\*</u> NO: 260

#### Article 14

To see if the Town will vote to accept by deed the property owned by the estate of Catherine Bates at 49 NH Route 118, Tax Map 15A-67-00 in payment of deferred taxes and further authorize the Selectmen to sell said property by public sale.

The Board of Selectmen recommends this article 3-0

#### <u>YES: 807\*</u> <u>NO: 121</u>

#### Article 15 – Petitioned Article

Shall the Town raise and appropriate the sum of Two Thousand One Hundred Dollars (\$2,100.00) to help support the crisis intervention and support services and community outreach and violence prevention programs at WISE (Women's Information Service) located in Lebanon, NH and serving the Town of Canaan as well as fourteen additional towns in the Upper Valley of Vermont and New Hampshire.

The Board of Selectmen **does not recommend** this article 2-1 The Budget Committee **does not recommend** this article 5-3

#### <u>YES: 587\*</u> NO: 356

#### Article 16 – Petitioned Article

We request that Ten Thousand Dollars (\$10,000.00) be raised and appropriated to Grafton County Senior Citizens Council, Inc. for services to Canaan residents in 2012. These services include congregate meals, home delivered meals, the town food pantry, transportation, adult in-home care, outreach support, Service Link support and more. In 2011, Grafton Senior Citizens Council, Inc. provided services for 252 Canaan residents and Service Link provided services for 89 Residents. The cost of providing these services was \$200,993.58.

The Board of Selectmen **recommends** this article 2-1 The Budget Committee **does not recommend** this article 5-3

#### <u>YES: 708\*</u> NO: 189

#### Article 17 – Petitioned Article

We request that Eight Thousand Three Hundred and Sixty Dollars (\$8,360.00) be raised and appropriated to Advance Transit, Inc. to help support public transportation services in the Town of Canaan in 2012. In 2011, 10,021 passenger trips boarded Advanced Transit in Canaan. Advance Transit provided services to the Town of Canaan at a cost of \$100,700.

The Board of Selectmen recommends this article 2-1

The Budget Committee does not recommend this article 5-3

#### <u>YES: 638\*</u> NO: 260

#### Article 18 – Petitioned Article

Shall the Town raise and appropriate the sum of Nine Thousand Seven Hundred Dollars (\$9,700.00) to help support the home health, maternal and child health, and hospice care provided in patients' homes and in community settings by the Visiting Nurse Association & Hospice of VT and NH. Last year, the VNA & Hospice of VT and NH made 1,488 homecare visits to Canaan residents.

The Board of Selectmen **recommends** this article 2-1 The Budget Committee **does not recommend** this article 5-3

#### <u>YES: 648\*</u> <u>NO: 247</u>

#### Article 19 – Petitioned Article

To see if the Town will vote to raise and appropriate Two Thousand One Hundred and Fifty Dollars (\$2,150.00) for the support of West Central Behavioral Health which provided 128 Canaan residents with \$16,167 in free or discounted mental health care in FY 2011 – July 1, 2010 thru June 30, 2011. As a state designated nonprofit community mental health center, West Central Behavioral Health provides high quality, research based mental health services for many of the most vulnerable people in our region, including residents of Canaan.

The Board of Selectmen **recommends** this article 2-1 The Budget Committee **does not recommend** this article 5-2 and 1 abstention

#### <u>YES: 526\*</u> NO: 368

#### Article 20 – Petitioned Article

Will the voters raise and appropriate the sum of Two Thousand Nine Hundred Thirty Two Dollars (\$2,932.00) to support Mascoma Valley Health Initiative services to Canaan residents in 2012. Services include the Indian River Youth 2 Youth after school program, community substance abuse prevention, school based oral health programs and public health program development. In 2011, the Mascoma Valley Health Initiative provided services to 170 students in two schools.

The Board of Selectmen **does not recommend** this article 2-1 The Budget Committee **does not recommend** this article 5-2 and 1 abstention

#### <u>YES: 552\*</u> NO: 344

#### Article 21 – Petitioned Article

To see if the Town of Canaan will vote to raise and appropriate the sum of \$5,606 for the support of the Tri-County Community Action Program – Upper Valley Contact Office. This represents a flat rate of \$18.75 per 299 Canaan households we assisted with Fuel Assistance, Electric Discount and Homeless Outreach in the fiscal year of 2010-2011. The total dollars directly spent on residents of the Town of Canaan during this same period is \$204,037 or an average of \$682 per household SAVINGS to the Town of Canaan.

The Board of Selectmen **recommends** this article 2-1 The Budget Committee **does not recommend** this article 5-3

A true copy attest: Vicky J. McAlister Canaan Town Clerk



# **Town Department Annual Reports**

# **Canaan Highway Department**

In the past year we were able to complete several important projects. We moved the war veterans monument and connected it to the Village Common.





We completed the culvert near the intersection of Back Bay & Prospect Hill Roads



We helped in removing the old play ground equipment and assisted with the new playground.

We have installed two new sand & salt sheds in our pit.



We screened approx 5,000 yards of sand and had 5,000 yards of gravel crushed.



#### This year's

paving included paving the area where the new culvert went in on Back Bay Road, modified the intersection of Back Bay and Prospect Hill, and put a top coat on the Fernwood farms end of Back Bay. About a half mile of Turnpike Road that we reclaimed two years ago by grinding the broken up asphalt was repaved this summer. We started rebuilding very bad sections of our dirt roads this fall. We did a section of Jerusalem Road by excavating 6" out and applying fabric followed by 18" of crushed concrete and then 8" of crushed gravel in hopes that it won't get as muddy next spring. If this improves the road, we will be doing more sections in 2013. We will also be doing a lot of stumping on Jerusalem Road, Cider Mill Road and Turnpike Road. We will also begin work on repairing Talberts Hill working our way out to Goose Pond Road in the next couple years.

#### Respectively Submitted, Robert Scott, Road Agent

| <b>Paving During 2009 – 2013</b> |                            |            |           |          |
|----------------------------------|----------------------------|------------|-----------|----------|
| 2009 – 2 Miles                   | 2010 – 1.8 Miles           | 2011-1.35  | 2012-1.13 | 2013-1.5 |
| Future Paving / I                | <b>Reconstruction</b> Proj | ects       |           |          |
| Jerusalem Road (s                | started in 2011),          | Jones Hill | 1         |          |
| Talberts Hill Road               | d (start 2013)             | South Roa  | ad        |          |
| Goose Pond Road                  |                            | Gristmill  | Hill      |          |
| West Farms Road                  |                            | Ball Park  |           |          |
| Stevens Road                     |                            | Smith Ro   | ad        |          |
| Codfish Hill Rebu                | uild & Drain               | Switch Ro  | oad       |          |
| Blackwater Road                  |                            |            |           |          |
|                                  |                            |            |           |          |

## Canaan Town Mechanic 2012 Report

## **Brabant Retires**

Larry Brabant retired from the position of Town mechanic after 10 years. During that period Larry also served a short time as Road Agent. The Town wishes him well.

## **Bayne Stone Starts as Town Mechanic**



Bayne Stone started work with the Town of Canaan as Town Mechanic on November 12. 2012. was trained Bayne originally at the Oxbow Vocational Center in heavy equipment operation and maintenance. His skills were honed in the Coast Guard over seven vears and in the Army Reserve for eight years. He joined Canaan after being employed by Patriot Fuels.

## **Future Plans**

Bayne has already started to up-grade the reporting and record system to **track maintenance work** on the Town's trucks, cars and equipment. He has worked with Bob Scott to install a new **computerized diagnostic system** that will be able to diagnose failures on cars, trucks and equipment in-house rather than relying on outside vendors for all diagnostics. Bob and Bayne have also acquired a **tire balancer and changer to save money**. They **acquired a used bulldo**zer at a very reasonable price and worked to get it operational for the 2013 construction year to avoid the annual rental charges with a **payback of less than one year**. Bayne will be installing a new system to **recycle antifreeze to save the Town additional money**. Preventive maintenance will be an important goal going forward to get the longest life out our equipment.

# **CANAAN FIRE DEPARTMENT**

2012 provided the Canaan Fire Department with an active year for responses to calls for services. Our biggest categories are alarm activations, automobile accidents and wires down as a result of weather events. Alarm activations account for the greatest number and unless they progress to a full scale event, are usually of short duration. They do however require a timely response to investigate and hopefully check to an unintentional activation. In at least one case this year we responded to an activation which could have resulted in a costly amount of damage to the residence had an alarm system not been activated prompting a timely response and very minimal damage. Automobile accidents present a very difficult challenge to us as they frequently occur in bad locations for the operators, poor weather, and difficult communication areas. They quickly become very personnel intensive situations as firefighters may



have to frequently switch roles from doing extrication and stabilization to medical triage, treatment and transportation. To this end we have many firefighters now cross trained and serving as EMT's on the Canaan Fast Squad. The other important benefit is that we now have trained medical personnel to begin treatment of firefighters should a firefighter experience a medical emergency. This is not to replace Canaan Fast but it is to recognize a community and department need and create flexibility in response.

## Commendation

This recently came into play on March 8, 2012 at a mutual aid call in Grafton for a two car motor vehicle accident with complicated extrication and extensive medical injuries. Our combined rescue efforts were noted and recognized by a Boston Mass Port Rescue Chief who happened on the scene and was surprised and delighted to find such a high level of training and cooperation among rural communities. We were later recognized by the Canaan Selectboard and the previously mentioned chief for our efforts at a recognition ceremony.



## **Our Fire Fighting Community**

We have had a busy year in planning and community relations. In addition to our monthly officers and membership meetings we hosted the annual Grafton/Sullivan Fire Wardens dinner meeting for the month of October. We attended Upper Valley Mutual Aid meetings whose participants come from NH and VT to discuss regional fire planning, training and operations. These meetings provide a forum to exchange information necessary to operate at large scale incidents requiring additional personnel, equipment and expertise not always available to our respective communities. This organization also provides equipment that may be used in high risk, low frequency incidents for which we may not be prepared.

### Communications

The Federal Communications Commission required all departments to go to narrow banding of radio frequencies for communications on all radios. This required us to change our frequency operations and the Hanover Dispatch Center to reprogram their dispatching equipment as well. All our equipment has been undergoing a three step process to meet the federal requirement. We are continually striving to make our dispatch equipment better every day to meet new technology, communications and reporting requirements. We attended training and educational sessions on this subject.

## **Burn Permits**

One of the duties entrusted to us is the issuing of burn permits to the residents under the state requirements provided by the of Forest and Lands and Department of departments Environmental Services. All brush piles and first time seasonal fire pits must be inspected. We are obligated to follow these requirements and try to use this time to educate residents to the safe and proper use of outdoor fires. Seasonal fire permits are issued for the calendar year Jan 1-Dec.31. They must be renewed annually. To assist us with saving our volunteer fire wardens time and mileage we implemented issuing seasonal fire permits renewals only on Thursday nights and Saturday mornings April through June. This new procedure was a great success not only for the volunteer fire wardens but for the residents of Canaan as well as we have created a data base to facilitate renewal. We still need to go out and inspect all brush piles and any new seasonal fire permits .Through the end of the year we issued over 350 seasonal fire permits. We continue to issue brush permits outside of these hours, but please keep in mind that personnel are not always available to write permits as we are not staffed full-time.

## Training

We continue to train and further our education in fire suppression, safety, search and rescue techniques. We participated in 3 Primex's (our insurance carrier) safety classes: chain saw training and safety, Slips Trips and Falls and Traffic Control(certified by the National Safety Council) We found the traffic control class very helpful as this is our highest risk, highest frequency incident presently. We participated in the Chicago Fire Department's Everyone Goes Home Safety Class, Pump training (testing our hydrants and drafting from our local ponds and lakes) Driver Training, SCBA Training, Water Rescue, Search and Rescue



Operations by Tom Daki NH Fish and Game, Forest Fire Warden training, May Day Training an 8 hour class (what we need to do if a fellow fire fighter is in trouble during an incident). We had 4 firefighters complete the Incident Safety Officer class sponsored by the Hanover Fire Dept and the New Hampshire Fire Academy. We had 1 fire fighter enroll and complete Fire Fighter Level 1 certification.



## We Support our

#### community

We continue to support and receive support from Canaan. We participated with and supported the following community

activities: Career Day for Indian River School students who participate in fire fighting and EMS duties and have the opportunity to find out what a firefighter's duties are. Polar Dip when high school students take the first dip in Canaan Street Lake on April Fool's Day to raise money for the Mascoma Outing Club while we stand by to supply rescue if needed. Several of our members helped to build the new playground at Williams Field We supported and participated in Halloween in Canaan, Christmas in Canaan, Old Home Days and the town fireworks display. This year we manned our station during a Motorcycle Hill Climb during Bike Week. While manning our station we did repairs to apparatus, and equipment needing attention.

## Donations

The Canaan Firefighters' Association made the following equipment and donations to the town: 2 SCBA units, 1 freezer, 1 winch cable for the forestry truck, 10 tables, 1 combination hand tool for extrication, vehicle lights and wiring for the Silverado pick-up, 3 sensor units for the multi-gas detector, and fees for Mayday training for 4 firefighters. The sum of these donations equals \$6,464 to further our support of the department and community.

## Thanks!

As we complete the year we would like to thank the community for its support and cooperation as we continue our mission to protect lives and property in Canaan. We wish to recognize our families support for our efforts in continuous fire fighting endeavors as we never know when we will need to respond to an intervention.

Respectfully submitted: William Bellion Chief George Lazarus Assistant Chief John Hennessy Deputy Chief

| 2012 Year end Incidents Statistics | Number |
|------------------------------------|--------|
| Alarm Activation                   | 17     |
| Alarm Activation-CMS               | 26     |
| ATV Accident                       | 4      |
| Auto Accident                      | 35     |
| Auto Fire                          | 3      |
| Boiler Problem                     | 3      |
| Brush Fire                         | 6      |
| Chimney Fire                       | 4      |
| CO Problem                         | 5      |
| DHART LZ                           | 2      |
| EMS Assist                         | 11     |
| Flooded Basement                   |        |
| Flooded Roadways                   |        |
| Fuel Spill                         |        |
| Furnace Problem                    | 1      |
| Gas Smell                          | 3      |
| Haz Mat                            |        |
| Illegal Burn                       | 9      |
| Mutual Aid-Enfield                 | 5      |
| Mutual Aid-Grafton                 |        |
| Mutual Aid-Lebanon                 |        |
| Mutual Aid-Other                   |        |
| Odor Investigation                 | 5      |
| Police Assist                      | 6      |
| Public Assist                      | 8      |
| Search & Rescue                    | 2      |
| Structure Fire-Canaan              | 6      |
| Structure Fire-Enfield             | 2      |
| Structure Fire-Grafton             |        |
| Structure Fire-Lebanon             |        |
| Structure Fire-Other               |        |
| Tree Down                          | 46     |
| Water Pumping                      |        |
| Wires Down                         | 47     |
| Total                              | 256    |

## TOWN of CANAAN POLICE DEPARTMENT 2012 ANNUAL REPORT

The Canaan Police Department continued to provide a great service to the community despite being affected by budget constraints. In 2011, we experienced record year with a 20% increase in our criminal arrests. In 2012 experienced a 50% increase in our arrests over last year. Considering the fact that an average arrest can require from two to 100 hours for completion, this coupled with increased court appearances has the department operating at capacity.

I would like to publicly thank my staff for all of their hard work this year. They have worked tirelessly to solve a number of cases, while still maintaining a strong visible presence in the community. This year we, like other towns, experienced an increase in reports of burglaries and thefts in our community. I would like to two new members to our



staff. Samuel Provenza Jeffery and Hunold joined our outstanding team part-time as officers Officer Provenza is new to law enforcement but has been involved in community service а dispatcher and а

paramedic. Officer Hunold is a full-time certified officer that has worked in Lebanon and Enfield.

The members of the police department volunteered numerous hours of their own time to participate in events such as the; Canaan Hardware Safety Day where gun locks and firearm safety information were distributed and the Holiday Helper program which gave presents to children in need as well as the first annual Christmas in Canaan event where we assisted pedestrians and did traffic control. Officers also donated their time, assisting with the maintenance of the town's properties and buildings and issued Child ID kits to the children of the Canaan community.

While dealing with all of these challenges I assure you I am continuing to strive to control my budget while still providing you, the citizens of Canaan, with the best service possible. I was able to obtain over \$10,000.00 in new equipment at no cost to the taxpayers because of grants that were obtained. These grants allowed us to reallocate

funding to replace other aging equipment and ease the tax burden on the citizens.

The Canaan Police Department and all Town Emergency Services are dispatched by Hanover Dispatch. If you need to reach the police department, dial 523-7400. If an officer is not in the building, the call will be forwarded to Dispatch who will be able to reach an officer for you. If you have an emergency, please Dial 9-1-1.

As always, it is an honor for me to represent the fine men and women of the Canaan Police Department by writing this annual report. I look forward to continuing to serve the Town of Canaan as its Chief of Police. If you ever have a question or concern Crimes against persons increased 23% in 2012

Crimes against property increased 37% in 2012

Investigations, arrests and prosecutions increased 50% but personnel costs remained nearly the same.

about the Police Department, feel free to contact me at 523-7400, email me at <u>sfrank@canaanpolice.com</u>, visit us at <u>www.canaanpolice.com</u>, on Facebook or feel free to stop in at the department.

Respectfully Submitted, Samuel W. Frank II Chief of Police



## **EMERGENCY MANAGEMENT**

The year was relatively quiet for the emergency management department except for the time surrounding "Super Storm Sandy" this fall. We have been fortunate in not experiencing the extreme effects of the severe hurricane type storms such as Sandy or Irene. Irene gave us a taste of what we could experience should the storm path or intensity just be altered a bit. With this in mind it is well worth the effort to check individual preparations for protection of homes, family and property.

During Sandy we activated our emergency operations center through the fire station and responded to wires down in many locations. We were able to respond to all requests and track our resources and personnel through the incident command system. Following these procedures we were able to complete our missions.

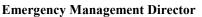
For community members seeking to be better prepared for emergency situations we recommend doing some research on the FEMA website at www. ready.gov which has links and information on personal and family preparedness. Another site to check is the New Hampshire

Homeland Security and Emergency Management for information.

We also continue to participate in the Regional Core Committee planning effort which coordinates the regional response to health emergencies in the Upper Valley.

Respectfully submitted,

William Bellion





## Canaan Town Library 2012 Annual Report

2012 marks the first year in recent memory that fundraising efforts and construction details did not dominate trustee meetings. Putting the successful renovation behind us, and working in concert with our Director, we turned our time and attention to developing a plan for the library for the next three years.

A subcommittee was formed, and worked closely with the director to develop and disseminate a survey for patrons and non-users alike to share their views of library services; small focus groups met to discuss ideas. This information-gathering identified a number of opportunities to expand or improve library offerings. The director compiled the data and, with the help of community volunteer Sarah Gause, produced a long range plan document, which was approved by the trustee board at the September 2012 meeting.

Copies of the long range plan are available at the library, and on the library web page (www.canaanlibrary.org). The three main areas of opportunity identified are: visibility, outreach, and collections. The director will be responsible for the attainment of these goals and will work closely with the trustees in overcoming any barriers such as budget issues or time constraints.

This year marks the departure of our board chair, Beth Wolf. Beth's leadership and advocacy have been outstanding, and we thank her for her years of service to the Canaan Town Library. Valerie Fleischer has joined the board; we welcome her energy and ideas.

The board expresses its very great appreciation for the help and support of our staff and volunteers guided by our capable director, Amy Thurber. The energetic Friends of Canaan Town Library make a real difference in terms of fundraising and purchasing items for the library beyond what our budget allows – new members are always welcome. The spirit of cooperation that exists with our Selectboard, Town Administrator, and Budget Committee is noted with thanks. On to 2013 - a year in which we will, among other things, look closely at our hours of operation. We welcome new ideas and constructive criticism to help us be the best little library ever.

### CANAAN TOWN LIBRARY TRUSTEES

Denise Reitsma, Chair Patsy Carter Valerie Fleischer Cindy Neily Susan Remacle

December, 2012

## Canaan Town Library Librarian's Report 2012

## COLLECTION

| Adult Books     | 16,015 |
|-----------------|--------|
| Juvenile Books  | 10,458 |
| Total Books     | 26,473 |
| Adult Videos    | 476    |
| Juvenile Videos | 222    |
| Total Videos    | 698    |
| Adult Audios    | 481    |
| Juvenile Audios | 293    |
| Total Audios    | 774    |
| Magazines       | 1,413  |
| Music CDs       | 498    |
| Artifacts       | 83     |



## **Summer Reading Program Ice Cream Social**

## CIRCULATION

Total items checked out of the library 37,735 (Includes all items checked out of library, plus, internet usage, downloaded audio and ebooks, and Interlibrary Loans.) Internet Usage Individual Sessions 1,827 Wireless Sessions 855 Total 2.682 The wireless service is also available when the library is not open, to allow our patrons 24/7 access. Downloadable Audio Books Audio books downloaded 716 E Books downloaded 704 The library pays to belong to the Downloadable Audio Book Consortium through the NH State Library. Our patrons have access to over 4000 titles. Inter-Library Loans Loaned to other libraries 511 Borrowed by our patrons 1,124



Kaden and Spencer Hutchinson Making Dream Catchers at the Library **Team** Ex-spell-iarmus held on and won the Friends of the Canaan Town Library Spelling Bee for the second time in 2012.



## **REGISTERED BORROWERS**

As of December 31, 2012 2,606

Technology was a big hit at the library in 2012. We saw a 159% increase in downloaded eBooks and a 20% increase in downloaded audio books. It is great to see our patrons using all forms of technology to gather information. Patrons are also now able to read magazines online through the library's website. Check out the Online Newstand the next time you visit our website, www.canaanlibrary.org.

Thanks to our amazing library staff, Lori Dacier, Sharon Duffy, Jenna McAlister, Nancy Pike and Pam Wotton for having the talent to be professional, forward thinking, and friendly. Thanks to our invaluable substitutes, Judy Fish and Tod Guilford. Thanks to our volunteers, Robin Stern, Ben Auerbach, Kim McQuaid and William Wightman for

helping us complete cataloging projects, move materials, and keep our collections in order. I would also like to thank the Friends of the Library for all their hard work beautifying the library and improving library services. Thanks to everyone who donated time, materials, and funds to the library in 2012, you really help make the library a great place. And finally thank you to the Library Trustees for all of their knowledge and support throughout the year.

Respectfully submitted, Amy Thurber Library Director, Canaan Town Library www.canaanlibrary.org 523-9650

# Bedtime story at our first ever Stuffed Animal Sleepover!



## **Canaan Town Library Offerings**

Audio Books Adult Book Group **Book Sales** Children's Craft Programs Children's Story Hour **Community Group Meeting Space** Downloadable Audio Books Downloadable eBooks DVDS Free Cable Internet Access Friends of the Library Genealogy Assistance Handicap Accessibility Home Schooling Retreats Inter-Library Loan Kill-A-Watt Meters **Knitting Instruction** Knitting Needles Large Print Materials Library Website Local Artist Exhibits Meetinghouse Readings **Online Card Catalog Online** Databases **Online** Encyclopedia Photocopying Programming (author visits, speakers, etc.) Reference Assistance Rubber Stamps School Class Visits Story Hour Summer Reading Program (Adult) Summer Reading Program (Children) Tax Materials Volunteering Opportunities Wireless Internet Access Writer's Group

| Disposal Report                    | <u>2011</u> | 2012      |
|------------------------------------|-------------|-----------|
| Trash – Tons Hauled to Lebanon     | 1,034       | 1,065     |
| Cost Per Ton Disposal              | \$68.68     | \$68.68   |
| Cost Per Ton Hauling               | \$26.57     | \$13.40   |
| Total Cost Hauling and disposal    | \$98.549    | \$87,397  |
| Cost Including local staff         | \$118,014   | \$108,122 |
| <u>Total Cost Per Ton Disposal</u> | \$114.13    | \$101.52  |
|                                    |             |           |
| Recycling Report                   | <u>2011</u> | 2012      |
| Tons Recycled                      | 337         | 325       |
| Recycling Rate                     | 25%         | 24%       |
| Total Income                       | \$23,672    | \$19,993  |
| Income Per Ton                     | \$70.24     | \$61.52   |
| Total Cost Hauling                 | \$17,898    | \$17,028  |
| Cost Per Ton Hauling               | \$53.10     | \$52.40   |
| Total Net Income                   | \$5,774     | - \$2,965 |
| Cost of local staff                | \$19,465    | \$20,725  |
| Net Cost Per Ton Recycling         | \$40.62     | \$72.90   |

# **Transfer Station 2012 Report**

Recycling revenue was significantly less this year due to a stagnant Asian economy. In spite of a loss of 35% of recycling value, recycling saved the town \$9,301 in 2012.

Trash spiked 17% in tonnage in June and July. About 37 tons were added that cost the town about \$3,000. We believe that trash came to us from commercial sources or from out of town. Starting in September



new dump stickers were issued. You must live in Canaan or be a taxpayer in Canaan. We track the eligible people to a car or truck registration that is related to a Canaan person and we check plates of vehicles using the transfer station. The stickers can only be used with ONE vehicle. A replacement sticker will void the old sticker. <u>STICKERS WILL BE</u> <u>RENEWED STARTING IN MID-2014</u>

| les               |
|-------------------|
| S                 |
| S                 |
| Re                |
|                   |
| UI                |
| ua                |
| N                 |
| <i>a</i>          |
| $\mathbf{\nabla}$ |

In 2012 Canaan recycled 24% of all of its trash! More than 325 tons of old plastic, tin, paper, glass and aluminum were sold to make new products! Just as important, Canaan was paid an average of \$62 a ton for this material.

We PAY for trash - \$68 We GET PAID for Recyclables + \$62 PAY or GET PAID Your choice to <u>Recycle!</u> The cost of our transfer station has gone down over the past five years...

Including labor, Trash costs \$101 a ton. Recycling costs \$73 a ton Recycling saves \$28 a ton



recycling bin

2009 - \$217,000 2013 - \$154,281 29% Less cost over 5 years - HOW? <u>More recycling</u> by simplifying the recyclables <u>Less labor</u> by using a centralized processing center <u>Lower trucking cost</u> by using larger trailers The savings are passed on to you Canaan's Recycling Program It's easy! Two Containers – Two Types of Recyclables

Containers Glass bottles, plastic bottles, tin cans, aluminum cans

Paper Contains all paper including newspaper, magazines, junk mail, corrugated cardboard and lighter cardboard – if it tears, its paper!

Recycle last year? Thanks! You saved us \$9,300



Refrigerators, freezers and air conditioners are taken for a fee. Televisions and computer monitors are also taken for a fee. There is also a separate scrap metal area.

| TRANSFER STATION RULES – 2012 Canaan sticker is required   | required   |
|--|--|
| I. It is illegal for any person to place or cause to be placed any waste in or around the town's Transfer Station when the facility is not open to the public.     | / waste in or around the town's Transfer                                       |
| 2. The transfer station is for <b>Canaan residents only.</b> Permits to use the facility are required.   | s to use the facility are required.  |
| <ol> <li>Recycling is encouraged in order to save cost of trash disposal.</li> <li>The Transfer Station is for household wastes only.</li> </ol>                   |  |
| NO COMMERCIAL WASTE USE IS PERMITTED. RECYCLING IS ALLOWED.  | VED.   |
| 5. Resident users shall follow the directions of the Transfer Station attendants at all times.   | cion attendants at all times.  |
| 6. Bulky waste like furniture and mattresses and construction waste must go to Lebanon Landfill – call 298-6486<br>or 298-7872                                     | must go to Lebanon Landfill – call 298-6486                                    |
| ITEMS THAT REQUIRE A DISPOSAL FEE  | FEE  |
| <b>Appliances Needing Freon Removal</b> Refrigerators-Freezers-Air Conditioners-Dehumidifiers<br>All contents and doors must be removed prior to drop off. \$10.00 | Conditioners-Dehumidifiers<br>\$10.00  |
| Televisions Sets - Computer Monitors \$15.00   | Transfer Station Hours   |
| <b>Propane Tanks</b> 20# tanks are \$1 and larger are \$10   |  |
| Florescent Bulbs 50¢ each  | Uuesday 2 PM - 6:00 PM<br>Wednesday 10 AM - 2:00 PM<br>Thursday 2 PM - 6:00 PM |
| <b>Tires \$</b> 2.00 Passenger Tire - \$5.00 Truck Tire  | _  |
|  |  |

# **ASSESSING DEPARTMENT**

Assessing is responsible for creating a list of taxable properties and processing changes including revaluations, appeals, exemptions, deferrals, abatements, and credits. Market value is always based on actual comparable sales of similar properties in Canaan or near Canaan. The office maintains tax cards, (tax card picture) transfer records and tax maps. (tax map picture)

The Assessing functions are performed by the Assessing Clerk in the Town Office, the professional Assessors and the Board of Selectmen. The primary contact person for the public is Terri Purcell who is the Assessing Clerk. The Clerk processes timber intent to cut and excavation permits, calculates timber tax and excavation tax; and prepares invoices. The Clerk also performs secretarial duties for Planning Board.

We will be reviewing current use assessments this year based on the advice of the NH Department of Revenue Administration. You may hear from us regarding the use of your properties.

Sales prices are used to set the equalization ratio for our town. RSA 75:1 requires that all municipalities shall appraise all taxable property at its full and true market value -100%. Every five years all prior sales for the last four years are evaluated and all formulae and the resulting valuations are adjusted. That town wide revaluation happened in 2011 and Cross Country Appraisal Group, LLC, our assessors, conducted the revaluation.

For those of you who had an *inventory penalty on your taxes*, March is when you will be receiving your Property Inventory Form. This form needs to be returned *by April 15<sup>th</sup>* (there are no exceptions), in order to avoid that penalty. If you have added or removed anything from your property, please let us know on this form. It is also important to note, that if you do not return this form, *you lose your right to an abatement appeal* should you disagree with your property assessment. Please be sure to list all persons occupying the premises and let us know how may dogs you have.

Respectfully submitted, Terri Purcell

# **Building Inspection Department** 2012 Report

### **Building Activity Summation**

New home starts in Canaan were one ahead of last year with a total of eight but permits overall still remained sluggish compared to the period prior to 2009. The Northeast as shown by McGraw-Hill data had a decline for single family home starts for 2012 but we in the Upper Valley have stayed ahead of the decline so far. Requests for Certificates of Occupancy have become the norm as Insurers and lending institutions generally require them now.

### 911 Activities

We are fully integrated into the new 911 database now and it has helped greatly reduce paper flow in the Town office as our records that were required to be maintained here are now maintained in the State database which we have access to at our Town level. The Master Street Address Guide Database (MSAG) that is intended to resolve discrepancies between phone company's records and the address shown on the 911 display when calls are received is also working just fine.

### As every year let me emphasize the importance of letting your 911 address be seen from the access point to your property in the event emergency services as required.

As in the last few years, I'm hopeful that 2013 will be more active as the economy recovers and that some of our well laid out sub-divisions will be able to provide home sites for people looking to settle in our fine community.

Respectfully Submitted, W H Wilson IV, Building Inspector & Health Officer

# **Canaan Planning Board 2012**

After a quarter century of service to the town, Andrew Musz has resigned as Chairman of the Planning Board, but he will continue to serve on the board when his personal schedule allows. The Planning Board is grateful and appreciative of his dedication and expertise given to the Board and the town over these many years.

In 2012, the Canaan Planning Board dealt with six formal Subdivision applications and two voluntary mergers. Other less formal discussions were held for siting of additional dwelling units on a parcel, and conceptual discussions of proposed projects.

The Capital Improvement Plan (CIP), which is a yearly advisory tool completed by CIP Committee and used by the Budget Committee and Selectboard during their budget deliberations, was prepared and distributed appropriately. This year's document is comprehensive and contains more detailed plans than prior years. This is the result of diligence by the committee under the leadership of Steve Ward, with extensive support provided by Mike Samson.

The Canaan Planning Board sponsored a warrant article for a Drinking Water Protection Ordinance which passed on the March 2012 town ballot. This ordinance is designed to prevent new high risk pollution sources from being placed adjacent to public drinking water sources and wells. This ordinance also created the Canaan Board of Adjustment which will hear appeals of water protection, certain building permits, and Historic District decisions. As required by the ordinance, the Planning Board made recommendations to the selectmen as to who should be appointed to the Board of Adjustment.

All the documents, reports, and regulations noted above can be reviewed at the Town offices during regular business hours or at the Town of Canaan website. The Canaan Planning Board meets at 7 PM at the Senior Center on the second and fourth Thursdays of each month, except November and December where we meet only on the second Thursday. The Board is seeking new board members and welcomes your interest in joining us.

### Respectfully Submitted, John Bergeron, Vice-Chairman

# **NOTICE**

If you own real estate lots that were involuntarily merged by municipal action, you may be able to have those lots restored to their pre-merger status.

Your property may qualify if two or more lots were merged for zoning, assessing, or taxation purposes and the merger occurred:

- During your ownership, without your consent; <u>or</u>
- Prior to your ownership, if no previous owner consented to the merger.

To restore your property to pre-merger status, you must:

- Make a request to the Canaan Board of Selectmen
- No later than December 31, 2016.

Once restored:

• Your properties will once again become separate lots; however, they must still conform to applicable land use ordinances. Restoration does not cure non-conformity.

Read the full statute at <u>RSA 674:39-aa Restoration</u> of Involuntarily Merged Lots.

# Canaan Historic District Commission

The Canaan Historic District is located on Canaan Street and includes properties extending from the Old North Church, southward along Canaan Street, past the Museum and Meeting House, and continuing past the Pinnacle House, to the highest point on Canaan Street. The easterly boundary is Canaan Street Lake, and the westerly boundary is a line 500 feet west of Canaan Street.

The purpose of the Historic District Commission is to:

- 1.) Preserve those elements that reflect the architectural, cultural, social, economic, and political history.
- 2.) Conserve property values
- 3.) Foster civic beauty.
- 4.) Strengthen the local economy.
- 5.) Promote district use for the education, pleasure, and welfare of the town.

An application to the Commission is required whenever a building or structure shall be erected, reconstructed, altered, restored, moved, demolished, or changed as to use. Exceptions include repairs and interior work. Regulations, application forms, guidelines and meeting minutes are available at the Town Offices, or http://www.canaannh.org

The Commission welcomes attendance at our monthly meeting on the



Monday third of the month at 7:15 PM in the Faith Baptist Church, 526 Canaan St. At these meetings, we would be pleased to provide you with general guidance. However prior to formal abutter notification, we permitted to are not provide detailed project commentary.

The year of 2012 was a quiet one compared with prior vears. as there were only two applications approved. These were a new side



door on one property, and major renovations to an older Canaan Street residence. The regulations were revised in January to 1) relax requirements for structures with limited visibility from Canaan Street, 2) allow metal roofs on all structures, 3) relax setback requirements, 3) provide a two year renewable permit expiration, and 4) other modifications.

The Commission is seeking new members; please join us.



Canaan Historic District Commission John H. Bergeron, Chairman 523-9621 (2015) Mike Roy, Vice Chairman & Secretary (2014) Charles "Skip" Baldwin, Alternate & Clerk (2013) Scott Borthwick, Selectmen's Representative (2014) Daniel Fleetham Sr. (2013) Andrew Mulligan (2014) Kevin Schwamb, Alternate (2015)

# Canaan Board of Adjustment 2012 Annual Report

The Canaan Board of Adjustment was formed in May, 2012, pursuant to New Hampshire law, and hears and decides on appeals from specific land use ordinances. In Canaan those appeals may come from innovative land use adopted under RSA 674:21 (Drinking Water Protection ordinance and Impact Fee ordinance); from Historic District Commission ordinance; or from Building permits on some roads. The Board of Adjustment does not consider subdivision, site plan review or most other ordinances or regulations of the town. The Board adopted the Rules of Procedure May 23, 2012, which were filed with the Town Clerk for public inspection. To date, the Board has heard no appeals.

### Respectfully submitted, Kristina Burnett

Members: Burnett, Kris (Chair) Chabot, Bill Forbush, Jan Roy Michael

Expires 2015 Expires 2015 Expires 2014 Expires 2013

Berger, Ed (Alt) Bergeron, John (Alt) Berry, Scott (Clerk, Alt)

# Canaan Conservation Commission 2012 Annual Report

In addition to the usual business of reviewing construction permits & site visits to approve said permits as required by NH DES, the Canaan Conservation Commission also accomplished the following in 2012:

• Sponsored the 6th annual Earth Day Roadside Cleanup in partnership with the Cardigan Mountain School. We succeeded in removing over 65 bags of trash, as well as a variety of appliances, tires, & scrap metal from the sides of the streets of our town.

• Completed construction of the Nature Hut & trail system in the town forest. The Hut is now open to the public.

• Represented the town of Canaan on the Mascoma River Local Advisory Committee.

• Monitored easements on properties within Canaan, as well as surrounding communities for the Upper Valley Land Trust.

•Volunteered over 250 hours to projects in the community.

Respectfully submitted by,

Bill Chabot Co-Chair Canaan Conservation Commission

# **Buildings and Grounds**

# Projects we are working on to meet legal requirements, meet needs or save money

### Senior Center – New Elevator to continue Use of Second Floor

The new elevator was installed at the Mascoma Senior Center in the Indian River Grange building. The total cost for the elevator was \$27,065. The Town owns the building and we are responsible for all repairs to the structure of the building. The elevator at the senior center has been in violation of state law for the past two years. We faced a deadline for replacing it in 2012.

### Meeting House Tower – Replace Rotted Tower Beams

The Canaan Meeting House required extensive restoration work to replace the beams that supported the cupola, the roofing, the railings and interior beams. This work went out to bid in the spring of 2012 and the work was completed by October of 2012.



### Highway Department Salt Shed – Reduce Waste Sand and Salt Make Loading & Spreading easier - Saves \$20,000 a year

We have already starting reducing salt on some roads to reduce the environmental impact. Mixing salt and sand together should reduce the need for straight salt application. In order to effectively reduce the salt, we needed a larger salt shed that will allow us to mix salt and sand together. We also needed to get the sand under cover so that it didn't freeze up making it difficult to load and spread. Two large fabric structures were constructed at the gravel pit to store all of our winter sand and salt and allow us to mix and load the salt and sand under cover. The Town spent \$126,675 most of which was funded by FEMA reimbursement from Hurricane Irene. Basically, the employees earned the salt shed making the repairs after Irene.



### Highway Lighting, Drainage and Storage Area

The Town spent some of the 2011 budgeted money in 2012 to build a larger mezzanine storage are in the highway garage that also allowed the crew to have a small room for meetings, breaks and lunch. Money was also used to make the lighting in the Highway garage more energy efficient and to create a floor drain system for the garage.

### Playground

The Highway crew, firefighters, buildings and grounds crew, parents, teens and friends turned out to install the new playground equipment in July. The playground cost \$39,546 and was paid for solely by fundraising and contributions.



### **Relocation of the Monument and Road**



After years of discussion and fundraising, the Soldiers' Monument that has graced the island by Jog Road that skirted the Common was moved slightly to allowing the south people to view the monument without standing in the road. Jog Road was officially discontinued in 2011.

### **Museum Prepped For Painting**

Twenty students from Cardigan Mountain School spent a half day scrapping the Union Academy Building to prepare it for painting in 2012.

Respectfully Submitted, Mike Samson, Town Administrator



# Recreation Commission 2012 Report

### The major accomplishments of 2012

Completed construction of a multi-age and ability **playground** at Williams Field.











Raised nearly \$5,000 to return swim instruction and life guard program to Canaan Lake after many years.

Fun February Tumble & Roll April Vacation May Line Dancing **Cross Country Conditioning** Swim Instruction

Adult Fitness

### **Statistics:** Income of \$8,368 (4 times 2011) Expense of \$8,410 (4 times 2011) Contributions of \$4,925

Gifts and Fees were twice the amount funded by taxes.

Field Hockey Camp **Cross Country** Fantastic Thursday after school sports & games Holiday Crafts & Gifts

### More than 200 participants enrolled

We want to extend our thanks to all volunteers, contributors, members of our community and the Town of Canaan Selectmen's Office for their continued efforts and support.










Sincerely, Bev Chapman Chairman, Canaan Recreation Commission

# **Other Town-wide Community Events**

### Something Old - Old Home Days

August 3-5, 2012



# Something New - First Annual Christmas in Canaan, December 12, 2012

Thanks Robin Dow Parker, Chappy Kilgore & Suzan Ignacio!



# CANAAN HUMAN SERVICES DEPARTMENT

This has been another active year in the Human Services Department. Basic needs, due to a sluggish economy and difficult job market, continue to require the town's Resources for some of its residents. These needs are not only in our town, but also in surrounding communities. Rents continue to be the largest line item of the budget, representing 65 - 70% of monies spent.

The town is very thankful for several food pantries in our area, as well as the Food Stamp and Fuel Assistance programs. Unfortunately, some of these programs have been cut back even though the needs remain. The town must help the persons who qualify for assistance.

The Human Services Department has worked with several agencies named below. We encourage all of our clients to seek assistance directly from these agencies before coming to the town for assistance.

Fuel Assistance- Tri County Cap Shelter - Section #8, Shelters, Senior Housing Food - Food Stamp Program, Listen Center, Food Pantries Utilities- Local Electricity Providers Clothing- Charities, Non-Profits, Listen Center Medical- Medicare, Medicaid, N.H. Healthy Kids Transportation - Advance Transit, Upper Valley Ride Share General- Child Support, Social Security SSI, SSDI, Workman's Compensation, Unemployment Benefits, Earned Income Credit.

In 2012, the Human Services Department assisted 50 families for a total of 125 persons. Eighteen were new families representing 39 persons. We would like to thank the individuals who have reimbursed the town in cash, or have worked off their assistance through our work programs.

We wish to thank all other Town departments for their help and assistance in keeping the Human Services department running smoothly throughout the year. We look forward to working with all the Town Officers and departments in 2013.

Respectfully submitted, Nelson Therriault Human Services Director

## **Canaan Water and Sewer**

### Management

At the end of December of 2012, the Board of Selectmen, operating as water and sewer commissioners, voted to terminate the contract of Water System Operators which had been running the water and sewer system for many years. The Board had identified more than 20 issues with the water and sewer systems that WSO had been asked repeatedly to resolve. After a year with very specific direction and expectations, most of the issues were not addressed and the Board decided to hire a Chief Operator with decades of experience, numerous certifications and a degree in chemistry to manage and rebuild our systems. John Coffey came to us as on January 1<sup>st</sup> after leaving his position as Chief Water and Sewer Operator in Randolph, Vermont.



### Water

The Canaan Water System continues to meet state standards on chlorine residuals and all other measures except lead. Even the lead issues are related to just a few homes. The following is the advice offered by NH DES on this issue: "Lead in

drinking water is primarily from materials and components associated with service lines and home plumbing. This water system is responsible for high quality drinking water, but cannot control the variety of materials used in your plumbing components. When your water has been sitting for several hours, you can minimize the potential for lead exposure by flushing cold water from your tap for at least 30 seconds before using water for drinking or cooking."

### Water Improvements

During the coming year, a number of improvements will be undertaken to improve drinking water quality. <u>Chlorine dosing will</u> be adjusted to reduce the levels in the water. This will reduce the levels below those that are already within state standards. Blow out hydrants will be installed at the end of each spur line that does not loop back to the main line. Filters will be regularly cleaned on intake pipes to the plant and in the plant to reduce organics in the water. At least one new water line will be installed to replace a badly rusted galvanized pipe. During the next two years, the water storage tank will be changed to make sure that water does not become stale in the tank. Other changes will include the replacement over the next few years of defective hydrants in the Village. The 120 year old main line from the lake will be flushed and checked for integrity. The main line from the plant to the Village will also be checked for integrity.

We believe that you are paying for and deserve a quality product. We now have the funds coming in to make changes for quality water and we have competent and dedicated personnel to complete the changes.

Water usage has declined and about half of our largest users have reduced their consumption by as much as 20%. This is a direct result of the state's mandate that we charge all users the same rate whether they are small or large users.

We encourage you to watch your flows and conserve water. You will only be charged for the actual gallons you use.

### Sewer

The Canaan Waste Water System now has at least 40% more capacity than it needs after the successful installation of the rapid infiltration beds. The moratorium on sewer connections was lifted in 2012 and at least four new units are either connected or about to be connected to the water and sewer system.

### **User Fees and Budgets**

For many years, our water and sewer budgets had not been fully funded since water and sewer charges raise only two thirds of the approved budget.

The water and sewer rates were changed in 2011 and the changes took effect in 2012. New meters have been installed on every account except two and they are scheduled to be replaced in January.

Many small users saw a decrease in charges since water and sewer are now billed on the actual gallons used. Large users saw a significant increase as the subsidies that they were receiving were decreased by 50%.

For the first time in over 10 years, the revenue coming actually paid the operating expense and generated \$60,000 a year that can be used to make long needed repairs to pipelines and equipment. Prior to this action, the actual expense for repairs was about \$30,000 a year. The new funding doubles what was available and is sorely needed. Many of you have called asking for improvements that you say were promised for decades. Those changes are being made and we have the funds to make them. We are all dedicated to giving you quality water.

The budgets at the front of the Town Report for 2012 reflect what we paid for operational expense and capital replacement of equipment and facilities. We do not expect to increase rates this year.

Robert Reagan Scott Borthwick Marcia Littlefield Canaan Water & Sewer Commissioners To: Canaan Planning Board

September 25, 2012

From: Capital Improvement Program Committee

Subject: Capital Improvement Program 2013-2018

**INTRODUCTION** This 2012 Capital Improvement Program Committee (CIPC) report presents Canaan's Capital Improvement Program for the years 2013-2018. It contains capital projects and purchases submitted by Town departments and, on occasion, other organizations that support town activities. A short description is included for many of the projections.

This report is submitted for approval by Canaan's Planning Board and then presented to the Select Board and the Budget Committee in early fall in time for town budget preparations for the upcoming fiscal year. It is intended to provide a long term, six year context for the following year's budget. The capital expenditure projections contained herein were derived from discussions between the Town Administrator and the department heads about the future integrated needs of the departments.

This report is organized into the following sections:

| Introduction                            | 1  |
|---|----|
| History                                 | 1  |
| Methodology                             | 2  |
| Capital Projections                     | 3  |
| Conclusion                              | 7  |
| Exhibit I- Major Mobile Equipment       | 8  |
| Exhibit II – Non Mobile Assets          | 10 |
| Exhibit III – Canaan Buildings          | 12 |
| Exhibit IV – Bridges                    | 14 |
| Exhibit V – Highway Reconstruction      | 16 |
| Exhibit VI – Total Capital Expenditures | 17 |

**HISTORY** A Capital Improvement Program Committee was formed in 2000 which submitted a capital improvement program for the years 2001-2006. Further reports were developed from 2001 to 2003 by the Planning Board. In 2004, the following warrant article was passed which authorized the Selectmen to appoint a CIP Committee composed of members from the Planning Board, Budget Committee and others.

#### CAPITAL IMPROVEMENT PROGRAM

To see if the town will vote to authorize the Selectmen to appoint a capital improvement program committee, which shall include at least one member of the planning board and may include but not be limited to other members of the planning board, the budget committee, or the town or city governing body, to prepare and amend a recommended program of municipal capital improvement projects projected over a period of at least six years. The capital improvements program may encompass major projects being currently undertaken or future projects to be undertaken with federal, state, county and other public funds. The sole purpose and effect of the capital improvements program shall be to aid the selectmen and the budget committee in their consideration of the annual budget. This procedure is authorized by TITLE LXIV, PLANNING AND ZONING, CHAPTER 674, LOCAL LAND USE PLANNING AND REGULATORY POWERS, Capital Improvements Program, and Section 674:5, effective July 2, 2002.

A committee based on this warrant article was appointed in 2005 and reports were submitted in 2005, 2006, 2007 and 2010. No reports were issued in 2008 or 2009. A new committee was appointed in 2010. Members of the current committee are:

| Planning Board           | Steve Ward - Chairman |
|--------------------------|-----------------------|
| Budget Committee         | Bill Crowther         |
| Community Representative | Skip Baldwin          |
| Selectman                | Bob Reagan            |

This committee has evaluated capital expenditures proposed by the department heads and the Town Administrator and makes the recommendations contained below. This report is being submitted to the Planning Board for approval and then to the Select Board and Budget Committee for their use in developing capital improvement projects and in preparing their budget and financial plans.

**METHODOLOGY** The Committee has adopted a definition of capital expenditures and capital projects as follows:

- 1. A gross cost in the aggregate of \$5,000 or more;
- 2. A useful life of at least three years; and
- 3. Is non-recurring, i.e., is not an annual budget item.

The replacement of capital equipment items that cost less than \$5,000 individually such as radios and computers but greatly exceed \$5,000 in the aggregate have been included.

As mentioned above, departmental projections were reviewed with the Town Administrator. Care was taken to ensure that one department's projects did not conflict or overlap with another's and that they were appropriately prioritized. Public safety issues were addressed on an integrated basis rather than departmentally.

The purchase of Police, Fire and Highway Department vehicles will normally be the subject of warrant articles. For the more expensive, longer lived and intermittently purchased fire and highway vehicles, an annual amount will, as customary, be appropriated to build a capital reserve fund sufficient to finance the purchase of these vehicles in the year of expected replacement. In 2013, a capital reserve fund will be proposed for police vehicles as well so that funding can be appropriated annually even if no purchases are anticipated. Likewise, appropriations for capital reserve funds will be proposed for Water & Sewer vehicles in 2013. These do not require voter approval.

Exhibit I covers purchases of major mobile equipment, primarily vehicles, broken out by department. It contains annual capital expenditure projections, annual appropriations for reserves and reserve balances for each year of the six-year period, 2013-2018. Exhibit I provides an inventory of vehicles and mechanical items, including the year of purchase, for all of the Town's departments

Because Canaan has a substantial investment in non-mobile assets aggregating about \$1.3 million at estimated current replacement cost, the replacement of these items has been scheduled in Exhibit II. Such purchases are normally funded in the annual operating budget. A budgeted sum of \$69,900 in 2013 augmented by \$20,000 in succeeding years is proposed. Any shortfall would be funded from the annual surplus, if any.

Exhibit III shows expected expenditures for each of the Town's buildings and capital reserves, where appropriate. Capital reserve appropriations will be proposed beginning in 2014. This exhibit also provides an inventory of the Town's buildings, the replacement cost of each and the year of construction.

The status of each of Canaan's 14 bridges is listed in Exhibit IV along with its construction date. Resumption of appropriations to the Bridge Reserve will be proposed for 2014.

The composition of the Highway Reconstruction budget proposed for 2013 is included in Exhibit V. A long term program is being formulated for the annual repair of a uniform portion of the Town's paved roads and reconstruction of dirt roads. For continuity, the cost projected for 2013 is carried forward for each of the remaining years of the forecast period.

### **CAPITAL PROJECTIONS**

#### Police Department

The police department anticipates that no vehicles will replaced in 2013. The 2007 Expedition will be replaced in 2014 (\$40,000), the 2010 Crown Victoria in 2015, the 2011 Crown Victoria in 2016, and the 2006 Explorer in 2017 (all \$30,000). Voter approval of a \$24,000 capital reserve appropriation will be requested annually to supplement funds received from the sale of the used vehicles (See Exhibit I).

The replacement of computers (7) and vehicle laptops, radios (6) and portable radios (11), ballistic vests (11), and handguns (11) are spread over the six-year period and beyond in order to smooth the budgetary impact. These items will be included in the Towns' annual operating budget. (See Exhibit II.)

### Fire Department

The Fire Department is planning to replace Engine 2 (1998) in 2017 (Exhibit I). Rescue Truck's (2000) replacement is not anticipated until 2020. The fire vehicle reserve will continue to be augmented in \$40,000 annual installments.

Because of the abundance of equipment ranging from hoses to a washer and dryer, the Fire Department has scheduled replacement of these items over a 20 year period. Within the 2013-2018 period, 30 sets of turn-out gear will be replaced at a rate of about 5 per year. However, note on Exhibit II that the 2015 purchase has been accelerated into 2014 and the 2016 purchase has been postponed until 2017. Such adjustments have been made throughout the equipment purchase projections for all departments where feasible in order to smooth the aggregate impact on the operating budget.

Three chain saws are replaced in 2016, and one venting saw is replaced twice (2014 and 2017). Thirty pagers are to be replaced at a rate of four per year. Sixteen SCBA [air] Packs are replaced simultaneously every eight years (2015) as OSHA standards evolve. Seven portable generators will be replaced one per year beginning in 2013.

### Highway Department

The Highway Department's six-wheel Freightliner dump truck is projected be replaced in 2013. This 2003 truck is in unsatisfactory condition. The Road Agent's 2006 GMC 3500 pick-up will be replaced in 2014, the 2001 Komatsu pay-loader in 2016, and the 2006 International 10-wheel dump truck in 2018. These will be funded out of a highway vehicle reserve with increments proposed at \$90,000 per annum.

The Highway Department also maintains a long list of equipment (Exhibit II). However, with the exception of tools and diagnostics, the 1989 six-ton trailer, the 1994 towable compressor and the 2005 brush chipper, these items are scheduled for replacement after 2018 (through 2032).

### <u>Other</u>

Five computer work stations in the **Town offices** will be replaced in 2014 (one), 2015 (two) and 2016 (two) as well as a copier (2013), telephone system (2013) and computer software (2015). See Exhibit II.

The Cemetery's riding lawnmowers will be replaced in 2013, 2016 and 2018 (Exhibit II).

No repairs/replacements are projected during this six year period for **Recreation** facilities.

The **Transfer Station** is scheduling the acquisition of a tractor in 2014 and a trailer in 2018. The Transfer Station is self-funding (see Exhibit I).

**Water & Sewer** will replace the 2005 Kubota tractor in 2016. Purchases will be funded from a capital reserve augmented in \$47,000 annual installments. Reserve contributions will be funded by user fees (Exhibit I).

#### Town Buildings and Facilities

It is recommended that a reserve be established beginning in 2014 for town building capital expenditures with annual additions aggregating \$40,000 (see Exhibit III). Heretofore, such expenditures have been funded by the operating budget.

### Library/Town Offices

It is recommended that an annual reserve of \$15,000 be appropriated beginning in 2014 to provide for the eventual transfer (2026) of the town offices to the third floor of the library. A major component of the estimated \$350,000 cost will be the extension of the elevator from the second to the third floor.

#### Senior Center

The elevator in the Senior Center was upgraded to current safety standards at a cost of \$35,000 in 2012. This was funded by the operating budget.

No other repairs or improvements are projected during the forecast period.

#### Recreation

No repairs are anticipated for the Cozy Corner building.

#### **Police Station**

A 1,700 square foot addition to the Police Station that will provide office, meeting and ambulance parking space for the Fast Squad may be undertaken in 2013 if the projected \$350,000 cost can be underwritten entirely by grants and Fast Squad funds. This addition will allow the reconfiguring of space within the police department for safer, more efficient conduct of department business.

### **Highway Garage**

Floor drains, at a cost of \$17,000, were installed in the highway garage in 2012. This enables highway personnel to wash away salt from the undercarriage of vehicles in winter which is crucial to prolonging the life of these expensive highway vehicles.

A sand/salt shed was built in 2012 at a cost of \$120,000 to allow the blending of sand and salt under cover regardless of the weather. Adjusting the mix as prices vary will achieve significant savings. Funds for the shed and the floor drains were financed from the operating budget.

### **Transfer Station**

There are no expenditures for facilities projected.

### **Meeting House**

Structural damage caused by extensive leakage in the cupola of the Meeting House required the expenditure of \$73,000 for repairs in 2012. Funding of \$35,000 was obtained from a NH Land and Community Heritage Investment Program (LCHIP) grant, \$20,000 from the operating budget, and \$18,000 from private donations.

No other repairs are scheduled. The Meeting House will be painted in 2013 at a cost of \$15,000 obtained from the operating budget.

### Museum

Because of other priorities, no capital funds are being allocated for the museum in 2013-2018 although the building will be painted in 2013 at a cost of \$5,000 funded by the operating budget.

### **Bridges**

Six of Canaan's bridges listed in Exhibit IV have been declared deficient by the State. The Lashua Road and the Lary Pond Road bridges are on Class 6 roads and will not be replaced. The Transfer Station Bridge must be lengthened to permit widening of the stream bed to improve water flow. This is tentatively scheduled for 2019 if funds can be obtained. Washed-out abutments under the North Lary Road Bridge will be reinforced by the Town. This \$15,000 cost will be funded out of the bridge reserve.

The culvert under the Goose Pond Road Bridge over Goose Pond Brook adjacent to the dam is rusted and buckling. Engineering will start in 2013 at a cost of \$75,000. Construction costing \$425,000 will commence in 2014. The State will fund 80%. The balance, \$15,000 and \$85,000 respectively, will be financed out of the bridge reserve.

The Grist Mill Hill Road Bridge over the Indian River has rusted beams and requires repaving. The concrete deck will be resealed and repaved in 2013 at a cost of \$60,000 funded from the bridge reserve. It is proposed to resume funding the bridge reserve in 2014 with \$30,000 annual increments to provide for the eventual repair of the steel beams.

#### **Highway Reconstruction**

The expected 2013 budget for road repaving and dirt road reconstruction detailed in Exhibit V is \$259,128. For continuity, this amount has been extrapolated annually through 2018. The proposed budget represents today's cost of repaving 1.5 miles per year of Canaan's 30 miles of paved roads and reconstructing three quarters of a mile per year of Canaan's 70 miles of unpaved roads. This budget attempts to balance the cost of reconstructing Canaan's most deficient roads with the amount of funds available.

These projections are preliminary. The Highway Department's objective is to formulate a long term plan and is undertaking a comprehensive inventory of paved and unpaved roads to assess the use (traffic count and vehicle weight), condition and cause of deterioration. This is likely take approximately two years to observe the roads through two seasons of freezing and thawing.

### **Total Capital Expenditures**

Exhibit VI totals the capital expenditures from Exhibits I through V.

### CONCLUSION

The Capital Improvement Program Committee wishes to thank the Department Heads and Town Administrator for their efforts in providing the comprehensive, long-range projections contained in this report. It is hoped that this document will assist Town residents in evaluating Canaan's future capital requirements.

| CAN   | CANAAN MAJOR   | or mobile equipment  |   | REV 9-12-12  | -12   | 2013              | m  | 2014                                       |                       | 2015                                      |                     | 2016  | 2017                                  |                     | Exhibit  <br>2018                       |  |
|---|--|--|---|--|---|-------------------|--|--|-----------------------|---|---------------------|---|---------------------------------------|---------------------|---|--|
|   | Make   | ā  |   | Replace  |   | Acquire           | 4  | Acquire                                    | Ac                    | Acquire                                   | Ac                  | Acquire   | Acquire                               |                     | Acquire                                 |  |
| Police  | Ford<br>Ford<br>Ford<br>Ford                                 | Crown Victoria 2011 \$ 30<br>Taurus Interceptor 2012 \$ 30<br>Explorer 2006 \$ 30<br>Explorer 2006 \$ 30<br>Crown Victoria 110 2017 \$ 40<br>Crown Victoria 110 2010 \$ 30<br>Total Expense<br>From Capating Budget<br>From Capating Budget<br>Balance in Reserve<br>Assumes deposit of \$24,000 per year plus trade ins<br>\$ 160 | 2011<br>2012<br>2006<br>2007<br>2010<br>2010  | <b>5</b> trade in:   | 30,000<br>30,000<br>30,000<br>30,000<br>30,000<br><b>\$</b><br><b>\$</b><br><b>\$</b><br><b>\$</b><br><b>\$</b><br><b>\$</b><br><b>\$</b><br><b>\$</b>        | 24,000            | <b></b>  | 40,000<br>(40,000)<br>5,000<br>13,000      | ია <b>ია ია ია</b> ია | 30,000<br><b>30,000</b><br>2,000<br>9,000 | ფ <b>ფფფ</b>        | 30,000<br>30,000<br>30,000<br>5,000<br>5,000<br>5,000<br>5,000<br>5,000<br>5,000<br>5,000<br>5,000<br>5,000<br>5,000<br>5,000<br>5,000<br>5,000<br>5,000<br>5,000<br>5,000<br>5,000<br>5,000<br>5,000<br>5,000<br>5,000<br>5,000<br>5,000<br>5,000<br>5,000<br>5,000<br>5,000<br>5,000<br>5,000<br>5,000<br>5,000<br>5,000<br>5,000<br>5,000<br>5,000<br>5,000<br>5,000<br>5,000<br>5,000<br>5,000<br>5,000<br>5,000<br>5,000<br>5,000<br>5,000<br>5,000<br>5,000<br>5,000<br>5,000<br>5,000<br>5,000<br>5,000<br>5,000<br>5,000<br>5,000<br>5,000<br>5,000<br>5,000<br>5,000<br>5,000<br>5,000<br>5,000<br>5,000<br>5,000<br>5,000<br>5,000<br>5,000<br>5,000<br>5,000<br>5,000<br>5,000<br>5,000<br>5,000<br>5,000<br>5,000<br>5,000<br>5,000<br>5,000<br>5,000<br>5,000<br>5,000<br>5,000<br>5,000<br>5,000<br>5,000<br>5,000<br>5,000<br>5,000<br>5,000<br>5,000<br>5,000<br>5,000<br>5,000<br>5,000<br>5,000<br>5,000<br>5,000<br>5,000<br>5,000<br>5,000<br>5,000<br>5,000<br>5,000<br>5,000<br>5,000<br>5,000<br>5,000<br>5,000<br>5,000<br>5,000<br>5,000<br>5,000<br>5,000<br>5,000<br>5,000<br>5,000<br>5,000<br>5,000<br>5,000<br>5,000<br>5,000<br>5,000<br>5,000<br>5,000<br>5,000<br>5,000<br>5,000<br>5,000<br>5,000<br>5,000<br>5,000<br>5,000<br>5,000<br>5,000<br>5,000<br>5,000<br>5,000<br>5,000<br>5,000<br>5,000<br>5,000<br>5,000<br>5,000<br>5,000<br>5,000<br>5,000<br>5,000<br>5,000<br>5,000<br>5,000<br>5,000<br>5,000<br>5,000<br>5,000<br>5,000<br>5,000<br>5,000<br>5,000<br>5,000<br>5,000<br>5,000<br>5,000<br>5,000<br>5,0000<br>5,0000<br>5,0000<br>5,000000<br>5,00000000 | 30,000<br>(30,000)<br>24,000<br>1,000 | <b>* *</b>          | - 25,000                                |  |
| Fire  | Kaiser<br>Freightliner<br>Inter<br>Chevrolet<br>Freightliner | Forestry 196<br>Engine 1 201<br>Engine 2 200<br>Rescue 200<br>Silverado Command 200<br>Daa/Motor/Trailer 200<br>Boa/Motor/Trailer 200<br>Trailer 200<br>Trailer 200<br>From Capital Reserve<br>From Operating Budget<br>Balance in Reserve<br>Assumes deposit of \$40,000 per year   | 1967<br>2011<br>1998<br>2000<br>2003<br>2003<br>2003<br>2003<br>2003<br>2003<br>200 | \$ 90<br>\$ 5 330<br>\$ 5 330<br>\$ 5 330<br>\$ 5 270<br>\$ 5 280<br>100<br><b>\$</b> 1,343<br><b>\$ 1,343</b> | 90,000<br>330,000<br>270,000<br>270,000<br>10,000<br>3,000<br>3,000<br>5<br>5<br>5<br>5<br>5<br>5<br>5<br>5<br>5<br>5<br>5<br>5<br>5<br>5<br>5<br>5<br>5<br>5 | -<br>-<br>105,929 | \$\$<br>\$<br>\$<br>\$<br>\$<br>\$<br>\$<br>\$<br>\$<br>\$<br>\$<br>\$<br>\$<br>\$<br>\$<br>\$<br>\$<br>\$<br>\$ | -<br>-<br>145,929                          | • • • • •             | -<br>-<br>185,929                         | א א א אי<br>א א א א | - \$<br>- \$<br>225,929 \$  | (270,000)<br>270,000<br>4,071         |                     | 270,000<br>-<br><b>40,000</b>           |  |
| Sewer   | rolet  | Pump Truck<br>Tractor 50342 12548<br>Total Expense<br>From Capital Reserve<br>From Operating Budget<br>Balance in Reserve<br>Assumes deposit of \$47,000 per year  | 1991<br>2005<br>9r year   | \$ 140<br>\$ 32<br>\$ 172<br><b>\$ 172</b>   | 140,000<br>32,000 <b>\$</b><br><b>\$</b><br>172,000 <b>\$</b>   | -<br>-<br>47,000  | \$   | 94,000                                     | ج                     | 141,000                                   | 8 <b>8 8 8 8</b>    | 32,000<br>(32,000)<br>32,000<br>-<br>156,000 \$   | 203,000                               | \$                  | 250,000                                 |  |
| Transfer Station<br>Reserve is non-l<br>fund from recycl<br>revenue | Station<br>is non-lapse<br>n recycling                       | Trailer<br>Tractor<br>Total Expense<br>From Capital Reserve<br>From Operating Budget<br>Balance in Reserve   |   | \$   | 40,000<br>\$<br>\$  | -<br>-<br>22,000  | ა <b>ა ა ა</b> ა   | 25,000<br>(25,000)<br>25,000<br>-<br>2,000 | <del>\$ \$ \$</del>   | -<br>7,000                                | <del>\$ \$ \$</del> | - \$<br>- 5<br>12,000 \$  | -<br>-<br>17,000                      | န <b>နေနနန</b><br>စ | 25,000<br>(25,000)<br>(22,000)<br>3,000 |  |

|         |                   | Assumes deposit of \$5,000 per year  |         | 40,000          |         |              |             |           |         |    |              |       |         |        |          |
|---------|-------------------|--------------------------------------|---------|-----------------|---------|--------------|-------------|-----------|---------|----|--------------|-------|---------|--------|----------|
|         |                   |                                      | TOT     | TOT Cost        |         |              |             |           |         |    |              |       |         |        |          |
| Highway | lighway Chevy 986 | Blazer 1                             | 1986    |                 |         |              |             |           |         |    |              |       |         |        |          |
|         | Freight           | Dump-6                               | 2001 \$ |                 | ь       | \$ 160,000   |             |           |         |    |              |       |         |        |          |
|         | Komatsu           | Loader                               | 2001 \$ | 175,000         |         |              |             |           |         | Ь  | 175,000      |       |         |        |          |
|         | Dodge 411         | 1 Ton                                | 2011 \$ | 85,000          |         |              |             |           |         |    |              |       |         |        |          |
|         | John Deere        | 410 J Backhoe                        | 2004 \$ | 120,000         |         |              |             |           |         |    |              |       |         |        |          |
|         | Volvo             | Grader                               | 2004 \$ | 225,000         |         |              |             |           |         |    |              |       |         |        |          |
|         | GMC 705           | 1 Ton                                | 2005 \$ | 85,000          |         |              |             |           |         |    |              |       |         |        |          |
|         | Inter 104         | Dump-6                               | 2005 \$ | 120,000         |         |              |             |           |         |    |              |       |         |        |          |
|         | Sterling 605      | Dump-6                               | 2005 \$ | 120,000         |         |              |             |           |         |    |              |       |         |        |          |
|         | GMC 806           | 3500                                 | 2006 \$ | 50,000          |         | ~7           | \$ 50,000   | 000       |         |    |              |       |         |        |          |
|         | Inter 505         | Dump-10 2                            | 2006 \$ | 180,000         |         |              |             |           |         |    |              |       |         | ج      | 180,000  |
|         | Inter 307         |                                      | 2007 \$ | 140,000         |         |              |             |           |         |    |              |       |         |        |          |
|         |                   | ower Screen                          | 1998 \$ | 45,000          |         |              |             |           |         |    |              |       |         |        |          |
|         |                   | Total Expense                        |         | .,              | )<br>\$ | (160,000) \$ | \$ (50,000) | \$ (000   | •       | \$ | (175,000) \$ | م     |         | ر<br>چ | 180,000) |
|         |                   | From Capital Reserve                 |         | .,              | \$      | 159,037      | \$ 50,000   | \$ 000    | •       | ŝ  | 175,000 \$   | 4     |         | ŝ      | 180,000  |
|         |                   | From Operating Budget                |         | .,              | ŝ       | 963          | 4           | \$<br>-   | •       | ŝ  | 1            | 4     |         | \$     | •        |
|         |                   | Balance in Reserve                   |         | \$ 1,505,000 \$ | ŝ       | 1            | \$ 40,(     | 40,000 \$ | 130,000 | ŝ  | 45,000 \$    | \$ 13 | 135,000 | ŝ      | 45,000   |
|         |                   | Assumes deposit of \$90.000 per year |         | - Cost          |         |              |             |           |         |    |              |       |         |        |          |
|         |                   |                                      |         |                 |         |              |             |           |         |    |              |       |         |        |          |

ი

| Capital Imp          | Capital Improvement Program 9-1 | 2-1  | 2 Non      | 9-12-12 Non Mobile Assets | ssets                |       |       |      |       |        | Exhibit II |
|----------------------|---------------------------------|------|------------|---------------------------|----------------------|-------|-------|------|-------|--------|------------|
| 1000                 |                                 | 21   | l ifa Maut | 100                       | Annual               | 0100  | 1044  | 2045 | 2010  | 2047   | 0100       |
| Gen Govt             | 13966                           |      | IVON       | 0.091                     |                      | 2107  | ± 07  | 6107 | 20107 | 2017   | 2010       |
|                      | Server                          | 7    | 2015       | 14000                     | \$2,000              | 0     | 0     | 0    | 0     | 0      | 14000      |
|                      | Telephone System                | 80   | 2012       | 7000                      | \$875                | 7000  | 0     | 0    | 0     | 0      | 0          |
|                      | Copier                          | 7    | 2013       |                           | \$355                | 2484  | 0     | 0    | 0     | 0      | 0          |
|                      | High Speed Laser Printer        | 7    | 2012       |                           |                      | 0     | 0     | 0    | 0     | 0      | 0          |
|                      | Software (Off/CS/Acrobat        | 5    | 2015       | 3300                      | \$660                | 0     | 0     | 3300 | 0     | 0      | 0          |
|                      | 8 Work Stations                 |      |            |                           |                      | 0     | 800   | 1500 | 1500  | 0      | 0          |
|                      |                                 |      |            |                           |                      | 0     | 0     | 0    | 0     | 0      | 0          |
| Highways             | Building Generator              | 15   |            |                           |                      | 0 0   | 0 0   | 0 0  | 0 0   | 00     | 0          |
|                      | 20 t trailer Eager Beaver       | 07   | 2012       | \$22,000                  | \$1,100              | 00001 | 0 0   |      | 0 0   |        |            |
|                      |                                 | 36   |            |                           |                      |       | 10000 |      |       |        |            |
|                      | screen MKII 2745517             | 25   | 2022       |                           | Ğ                    | 0     | 0     | 0    | 0     |        | 0          |
|                      | truck washer hydrotek           | 10   | 2020       |                           |                      | 0     | 0     | 0    | 0     | 0      | 0          |
|                      | york rake 1695                  | 20   |            |                           | \$200                | 0     | 0     | 0    | 0     | 0      | 0          |
|                      | york rake 448                   | 20   | 2024       |                           |                      | 0     | 0     | 0    | 0     | 0      | 0          |
|                      | york rake 683                   | 20   |            |                           |                      | 0     | 0     | 0    | 0     | 0      | 0          |
|                      | front york rake                 | 20   | 2028       |                           |                      | 0     | 0     | 0    | 0     | 0      | 0          |
|                      | brush chipper Bandit 02111      | 9    |            |                           |                      | 0     | 0     | 0 0  | 0     | 50000  | 0          |
|                      | Tord tractor /w loader          | 12   |            |                           |                      | 0 0   | 0 0   |      | 0 0   | )<br>S | 0          |
|                      | asphalt reclaimer raytech K     | 15   | 2020       | \$22,000                  | \$1,467              | 0 0   | 0 0   | 0 0  | 00    | o c    | 0 0        |
|                      |                                 | Ş    |            | 000                       |                      |       |       |      |       |        |            |
|                      | I ools and Ulagnostics          | 40   | *          | \$15,000                  | \$2,500              | 00071 | 0 0   |      |       | 0 0    | 00         |
|                      | air combresor                   | 200  | *          | \$5,000                   |                      |       |       |      |       |        |            |
|                      | plasma cutter                   | 20   | *          | \$5.000                   |                      | 0     | 0     | 0    | 0     |        | 0          |
|                      | computers 2                     | 6    | *          | \$3,000                   | \$500                | 0     | 0     | 0    | 0     | 0      | 0          |
|                      | Truck Lift                      | 20   | *          | \$90,000                  | \$4,500              | 0     | 0     | 0    | 0     | 0      | 0          |
|                      |                                 |      |            |                           |                      | 0     | 0     | 0    | 0     | 0      | 0          |
| Cemetery             | Simplicity Riding Mowers (2)    | 0    | 2013       |                           |                      | 3000  | 0     | 0    | 3000  | 0      | 3000       |
|                      | landscape trailer               |      |            | \$7,000                   |                      | 0     | 0     | 0    | 0     | 0      | 0          |
|                      | Tree removal and trimming       |      |            | \$30,000                  |                      | 5000  | 5000  | 5000 | 5000  | 5000   | 5000       |
|                      | Headstone Repair                |      |            |                           |                      |       |       |      |       |        |            |
| -                    |                                 | 1    | 0100       |                           |                      | 0 0   | 0 0   | 0 0  | 0     |        | 0          |
| Folice               | Server<br>Tolonhono Stotom      |      | 0107       | 0000                      | \$1,714<br>\$4 4 4 2 |       | 0000  |      |       |        |            |
|                      |                                 | 15   |            |                           |                      |       | 0000  |      |       |        |            |
|                      | Ballistic Vests 11              | 2 10 |            |                           | ÷.                   | 2400  | 2400  | 1600 |       | 2400   | 2400       |
|                      | Tasers 11                       | 10   |            |                           |                      | 0     | 0     | 0    | 0066  | 0      | 0          |
|                      | Base & Vehicle Radios 6         | 10   | 2013       | 21000                     | \$2,100              | 7000  | 14000 | 0    | 0     | 0      | 0          |
|                      | Portable Radios 11              | 10   | 2013       | 22000                     | \$2,200              | 8000  | 16000 | 0    | 0     | 0      | 0          |
|                      | Vehicle Laptops                 | 6    | 2012       | 30000                     | \$5,000              | 0     | 5000  | 5000 | 5000  | 5000   | 0          |
|                      | Computers 7                     | 8    |            | -                         | \$1,313              | 0     | 0     | 0    | 3500  | 3500   | 3500       |
|                      | Handguns 11                     | 15   | 2013       | 7500                      | \$500                | 2200  | 2200  | 1100 | 0     | 0      | 0          |
|                      | Long Rifles 5                   | 15   | 2020       | 5000                      | \$333                | 0     | 0     | 0    | 0     | 0      | 0          |
|                      | :                               | 4    |            |                           |                      | (     |       | (    | 0000  | (      | (          |
| Govt Buildings Mower | Mower                           | 9    | 2016       | 12000                     | \$2,000              | 0     | 0     | 0    | 12000 | 0      | 0          |

| Recreation    | Playground  | 25   | 2032      | 40000       |           |           | 0         | 0          | 0         | 0         | 0         |
|---------------|---|------|-----------|-------------|-----------|-----------|-----------|------------|-----------|-----------|-----------|
|               | Lights  | 22   | 2030      | 50000       | õ         |           | 0         | 0          |           | 0         | 0         |
|               | Paving  | 25   | 2035      | 5000        | \$200     | 0         | 0         | 0          | 0         | 0         | 0         |
|               |   |      |           |             |           |           |           |            |           |           |           |
| Fire          | Trailer   | 15   | 2023      | \$4,000     | \$267     | 0         | 0         | 0          |           | 0         | 0         |
|               | Exhaust Fans  | 2    | 2032      | \$100,000   |           | 0         | 0         | 0          | 0         | 0         | 0         |
|               | portable generators                                     | 7    |           | \$6,000     | \$857     | 800       | 800       | 800        | 800       | 800       | 800       |
|               | 6KW (3) 2 KW (2) 1 KW (3)                               |      |           |             |           | 0         | 0         | 0          | 0         | 0         | 0         |
|               | trash pump 2  | 8    | 2019      | \$1,000     | \$125     | 0         | 0         | 0          | 0         | 0         | 0         |
|               | 4000 5" hose  | 12   | 2023      | \$28,000    | \$2,333   | 0         | 0         | 0          | 0         | 0         | 0         |
|               | 1500 1.5"   | 10   | 2021      | \$3,750     | \$375     | 0         | 0         | 0          | 0         | 0         | 0         |
|               | 1200 2.5"   | 10   | 2021      | \$3,120     | \$312     | 0         | 0         | 0          | 0         | 0         | 0         |
|               | 24' ladder 2  | 20   | 2032      | \$1,250     | \$63      | 0         | 0         | 0          | 0         | 0         | 0         |
|               | 16' roof ladders  | 15   | 2026      | \$800       | \$53      | 0         | 0         | 0          | 0         | 0         | 0         |
|               | 10' attic ladder 2                                      | 15   | 2026      | \$450       | \$30      | 0         | 0         | 0          | 0         | 0         | 0         |
|               | Ram   | 10   | 2021      | \$4,000     | \$400     | 0         | 0         | 0          | 0         | 0         | 0         |
|               | Spreader  | 10   | 2021      | \$10,000    | \$1,000   | 0         | 0         | 0          | 0         | 0         | 0         |
|               | Cutter  | S    | 2016      | \$10,000    | \$2,000   | 0         | 0         | 0          | 10000     | 0         | 0         |
|               | Compressor SCBA   | 20   | 2016      | \$20,000    | \$1,000   | 0         | 0         | 0          | 20000     | 0         | 0         |
|               | SCBA Packs 16   | 8    | 2015      | \$90,000    | \$11,250  | 0         | 0         | 00006      | 0         | 0         | 0         |
|               | Turnout Gear 30   | 9    | 5 a yr    | \$66,000    | \$11,000  | 11000     | 22000     |            | 0         | 22000     | 11000     |
|               | Rescue Suit 2   | 5    |           | \$4,000     | \$800     | 0         | 0         | 0          | 0         | 0         | 0         |
|               | Rescue Sled   | 15   | 2026      | \$4,000     | \$267     | 0         | 0         | 0          | 0         | 0         | 0         |
|               | Chainsaws 3   | ŝ    | 2016      | \$1,500     |           | 0         | 0         | 0          | 1500      | 0         | 0         |
|               | Vent Saw  | 3    | 2014      | \$3,600     | \$1,200   | 0         | 3600      |            | 0         | 3600      | 0         |
|               | Washer  | 7    | 2016      | \$850       |           | 0         | 0         | 0          | 850       | 0         | 0         |
|               | Dryer 2   | 10   | 2021      | \$500       |           | 0         | 0         | 0          |           | 0         | 0         |
|               | Salemanders 2   | 10   | 2021      | \$500       |           |           | 0         | 0          |           | 0         | 0         |
|               | Snow Blower   | 10 a | 10 as nee | \$1,200     |           |           | 0         |            |           | 0         | 0         |
|               | Pagers 30   | 5    | 4 a yr    | \$8,500     |           | 1700      | 3400      |            | 1700      | 1700      | 1700      |
|               | Radios 8  | 9    | 2021      | \$19,000    | \$1,900   |           | 0         | 0          |           | 0         | 0         |
|               | Portable Radios 28                                      | 9    | 2021      | \$28,000    | \$1,000   | 0         | 0         | 0          |           | 0         | 0         |
|               | Building Generator                                      | 15   | 2026      | \$14,000    | \$1,000   | 0         | 0         | 0          |           | 0         | 0         |
|               | Thermal Imaging Camera                                  | 9    | 2017      | \$19,000    | \$1,000   | 0         | 0         | 0          |           | 0         | 19000     |
|               | Cut off saw   | S    | 2012      | \$3,200     | ŝ         |           | 0         | 0          |           | 3200      | 0         |
|               | Computer/printer 2                                      | œ    | 2011      | \$2,500     | \$313     | 0         | 0         | 0          | 0         | 0         | 0         |
|               |   |      |           |             |           |           |           |            |           | 1         | 1         |
| NOTE THAT SOL | NOTE THAT SOLID WASTE IS SELF FUNDING THROUGH RECYCLING | ROUG | H RECY    | CLING       |           | 0         | 0         | 0          |           | 0         | 0         |
| Solid Waste   | 2 Balers  |      | 2020      | 30000       |           | 0         | 0         | 0          |           | 0         | 0         |
|               | 2 Compactors  | 22   | 2021      | 30000       |           | 0         | 0         | 0          | 0         | 0         | 0         |
|               | 3 Closed 40 Yard Roll-Offs                              | 15   | 2020      | 15000       | \$1,000   | 0         | 0         | 0          | 0         | 0         | 0         |
|               | scale   | 25   |           | 20000       | \$800     | 0         | 0         | 0          | 0         | 0         | 0         |
|               |   |      |           | \$1,302,444 |           |           |           |            |           |           |           |
|               | Annual Need   |      |           |             | \$123,335 | \$ 74,597 | \$ 95,214 | \$ 110,315 | \$ 88,766 | \$ 99,217 | \$ 62,418 |
|               | Budgeted  |      |           |             |           | \$69,900  | \$69,900  | \$69,900   | \$69,900  | \$69,900  | \$69,900  |
|               | Added to Oper Bud in 2014                               |      |           |             |           | \$0       | \$20,000  | \$20,000   | \$20,000  | \$20,000  | \$20,000  |
|               | Needed from annual surplus                              | si   |           |             |           | \$4,697   | \$5,314   | \$20,415   | -\$1,134  | \$9,317   | -\$27,482 |
|               | Cumulative Balance                                      |      |           |             |           | -\$4,697  | -\$10,011 | -\$30,426  | -\$29,292 | -\$38,609 | -\$11,127 |
|               |   |      |           |             |           |           |           |            |           |           |           |

| <b>CIP Capital Buildings</b> | dings        | CAN  | CANAAN BUILDINGS           | 9/12/2012                    |       |           |           |           |           |           | Exhibit III |
|------------------------------|--------------|------|----------------------------|------------------------------|-------|-----------|-----------|-----------|-----------|-----------|-------------|
| <b>General Govt</b>          |              |      |                            |                              |       |           |           |           |           |           |             |
| Name                         | Replace.     | Year | Improvement                | Transaction                  |       | 2013      | 2014      | 2015      | 2016      | 2017      | 2018        |
| Senior Center                | \$ 610,000   | 1923 | Elevator                   | Expense                      |       |           |           |           |           |           |             |
|                              |              |      |                            | Less Grants                  |       |           |           |           |           |           |             |
|                              |              |      |                            | Oper.Bud.                    |       |           |           |           |           |           |             |
|                              |              |      |                            | Balance                      |       |           |           |           |           |           |             |
|                              |              |      |                            |                              |       |           |           |           |           |           |             |
| Library / Town Office        | \$ 1,034,000 | 1924 | 1924 GOAL: Renovate Office | Add Cap. Reserve             |       |           | 15000     | 15000     | 15000     | 15000     | 15000       |
|                              |              |      |                            | Expense                      |       |           |           |           |           |           |             |
|                              |              |      |                            | Less Operating               |       |           |           |           |           |           |             |
|                              |              |      |                            |                              |       |           |           |           |           |           |             |
| Cozy Corner/Recreation       | \$ 142,000   | 1955 | 1955 Playground            | Expense                      |       |           |           |           |           |           |             |
|                              |              |      | (avail)                    | Trust Funds                  |       |           |           |           |           |           |             |
|                              |              |      | (Timken Grant)             | Less Grant                   |       |           |           |           |           |           |             |
|                              |              |      |                            | Balance                      |       |           |           |           |           |           |             |
| Police Station               | \$ 787,000   | 2001 | 2001 FAST Squad Addit.     | Expense                      | \$ 3  | 350,000   |           |           |           |           |             |
| FAST Squad Addition          | \$ 275,000   |      | 2012 External Funding      | Less Grant/Loan              | \$ (2 | (250,000) |           |           |           |           |             |
|                              |              |      |                            | Fast Squad                   | \$ (1 | (100,000) |           |           |           |           |             |
|                              |              |      |                            | Balance                      |       | \$0       |           |           |           |           |             |
| Fire Station                 | \$ 614,000   | 1986 |                            |                              |       |           |           |           |           |           |             |
|                              |              |      |                            |                              |       |           |           |           |           |           |             |
|                              |              | 0    |                            | 0                            |       |           |           |           |           |           |             |
| Highway Garage               | \$ 696,000   | 2000 | GOAL: Truck/Equip. Storage | Add to Cap. Reserve          |       |           | \$ 25,000 | \$ 25,000 | \$ 25,000 | \$ 25,000 | \$ 25,000   |
|                              |              |      | aa age 744. 3,200 31       | Lapelise<br>Less Can Reserve |       |           |           |           |           |           |             |
|                              |              |      |                            | Less Oper. Bud.              |       |           |           |           |           |           |             |
|                              |              |      |                            | Balance                      |       |           |           |           |           |           |             |
|                              |              |      | Floor Drains               | Expense                      |       |           |           |           |           |           |             |
|                              |              |      |                            | 2011 Oper. Bud.              |       |           |           |           |           |           |             |
|                              |              |      |                            | Balance                      |       |           |           |           |           |           |             |
|                              |              |      |                            | Expense                      |       |           |           |           |           |           |             |
|                              |              |      |                            | From Operating Budget        |       |           |           |           |           |           |             |
|                              |              |      |                            | Balance                      |       |           |           |           |           |           |             |
| Sand / Salt Shed             | \$ 130,000   |      | Replace to allow blending  | Expense                      |       |           |           |           |           |           |             |
|                              |              |      |                            | Less Oper. Bud. 2011-12      |       |           |           |           |           |           |             |
|                              |              |      |                            | Balance                      |       |           |           |           |           |           |             |

| Town Buildings Reserve Fund | pun       |         | F    |                     | Add to Reserve       |              |           |           |  |            |            |
|-----------------------------|-----------|---------|------|---------------------|----------------------|--------------|-----------|-----------|--|------------|------------|
| Meeting House               | \$ 7      | 701,000 | 1792 | Repair Tower        | Expense              |              |           |           |  |            |            |
|                             |           |         |      |                     | Less LCHIP Grant     |              |           |           |  |            |            |
|                             |           |         |      |                     | Less 2012 Oper. Bud. |              |           |           |  |            |            |
|                             |           |         | L    |                     | Less Contrib. Avail. |              |           |           |  |            |            |
|                             |           |         |      |                     | Less Contrib. Needed |              |           |           |  |            |            |
|                             |           |         |      |                     | Balance              |              |           |           |  |            |            |
|                             |           |         |      | Paint Meeting House | Expense              | 15000        |           |           |  |            |            |
|                             |           |         |      |                     | Less Oper. Bud.      | -15000       |           |           |  |            |            |
|                             |           |         |      |                     | Balance              | 0            |           |           |  |            |            |
| Museum                      | \$ 6      | 602,000 | 1835 | 1835 Paint Museum   | Expense              | 5000         |           |           |  |            |            |
| Bath House                  | Ş         | 57,000  | 1970 |                     | Less Oper. Bud.      | -5000        |           |           |  |            |            |
|                             |           |         |      |                     | Balance              | 0            |           |           |  |            |            |
|                             | \$ 5,648, | 48,000  |      |                     | Unfunded             | \$0          | \$0       | \$0       | \$0  | \$0        | \$0        |
| SUMMARY                     |           |         |      |                     | Other Revenue        | \$ (370,000) | ,<br>\$   | ÷<br>خ    | ÷ -  | ÷ ۔        | ,<br>Ş     |
|                             |           |         |      |                     | To Reserve           | \$ -         | \$ 40,000 | \$ 40,000 | \$ 40,000   \$ 40,000   \$ 40,000   \$ 40,000   \$ | \$ 40,000  | \$ 40,000  |
|                             |           |         |      | L                   | Total Expenses       | \$ 370,000   | ÷ -       | ج         | ÷ -  | - \$       | ۔<br>خ     |
|                             |           | —       |      |                     | Balance              | \$ -         | \$ 40,000 | \$ 80,000 | 40,000 \$ 80,000 \$ 120,000 \$ 160,000 \$ 200,000  | \$ 160,000 | \$ 200,000 |
|                             |           |         |      |                     |                      |              |           |           |  |            |            |

| Bridge re. 9/12/12                                 | Issues   | ear Built                         | Year Built Transaction  | 2013  | 2013 Transaction                                      | 2014       | 2014 Transaction        | 2015      |
|--|--|-----------------------------------|---|---|---|------------|-------------------------|-----------|
| Lashua Road *                                      | Damaged in Hurricane Irene   | 1900                              |   |   |   |            |                         |           |
|  | Bridge is on Class 6 and will not be replaced<br>Repaired only through FEMA funds                          | pa                                |   |   |   |            |                         |           |
| Transfer Station<br>Added 2011                     | Replace Inadequate Flow Area<br>Looking For Funding  | 1968                              |   |   |   |            |                         |           |
| Goose Pond Culvert<br>87/092                       | Repair Rusted and Buckling<br>Replace in 2014<br>Engineer in 2013  | 1981                              | 1 1   | \$ 75,000<br>\$ (60,000)<br>\$ -                            | 75,000 Expense<br>(60,000) Less State<br>- To Reserve |            |                         |           |
| North Lary Road                                    | Repair Wash out of abutements<br>Repair by town in 2012-13   | 1940<br>2009                      | 1940 Expense<br>2009 Less State<br>Town Reserve<br>To Beserve | (12),000<br>\$ 15,000<br>\$ -<br>\$ (15,000)<br>\$ (15,000) | I OWI RESERVE   | (nnn,cs) ¢ |                         |           |
| Lary Pond Road                                     | Replace Rusted Beams<br>Bridge is on Class 6 and will not be replaced                                      | 1930<br>e <b>d</b>                |   |   |   |            |                         |           |
| Grist Mill Hill RD<br>Over Indian River<br>172/070 | Rust on steel beams<br>Remove asphalt, seal concrete deck<br>and repave in 2013<br>Extend life by 15 years | 1956                              | 1956 Expense<br>Less State<br>Town Reserve<br>To Reserve      | \$ 60,000<br>\$ -<br>\$ (60,000)<br>\$ -                    | To Reserve  | \$ 30,000  | 30,000 To Reserve       | \$ 30,000 |
| Grist Mill Hill RD<br>Over Trail 173/086           | NO RATING  | 2002                              |   |   |   |            |                         |           |
| Goose Pond over Hinkson<br>83/114                  | NOT DEFICIENT  | 1979<br>2006                      |   |   |   |            |                         |           |
| Goose Pond / Goose Pond Brook<br>87/074            | NOT DEFICIENT  | 1991                              |   |   |   |            |                         |           |
| Blackwater / Crystal Lake Brook<br>100/40          | NOT DEFICIENT  | 1988<br>1992                      |   |   |   |            |                         |           |
| Blackwater over Mascoma<br>91/030                  | NOT DEFICIENT  | 1992                              |   |   |   |            |                         |           |
| River Road over Mascoma<br>123/126                 | NOT DEFICIENT  | 2010                              |   |   |   |            |                         |           |
| Potato Road over Indian<br>147/055                 | Functionally Obsolete<br>Wood Decking<br>Flooding Issues   | 1930<br>1994                      |   |   |   |            |                         |           |
| By Passed Historic on Juniper<br>173/130           | Closed on Juniper-North Lary road<br>Would like to rebuild   | 1913                              |   |   |   |            |                         |           |
|  |  | From Brid<br>To Bridge<br>Balance | \$ (90,000)<br>0<br>\$ 145,361                                |   | \$ (85,000)<br>\$ 30,000<br>\$ 90,361                 |            | \$ 30,000<br>\$ 120,361 |           |

| Bridge re. 9/12/12<br>Lashua Road *<br>122/136     | Transaction             | 2016   | 2016 Transaction        | 2017      | 2017 Transaction                               | 2018                             |
|--|-------------------------|--------|-------------------------|-----------|--|----------------------------------|
| Transfer Station<br>Added 2011                     |                         |        |                         |           | Expense \$<br>Less State \$<br>Town Reserve \$ | 440,000<br>(352,000)<br>(88,000) |
| Goose Pond Culvert<br>87/092                       |                         |        |                         |           |  |                                  |
| North Lary Road                                    |                         |        |                         |           |  |                                  |
| Lary Pond Road                                     |                         |        |                         |           |  |                                  |
| Grist Mill Hill RD<br>Over Indian River<br>172/070 | To Reserve \$           | 30,000 | 30,000 To Reserve       | \$ 30,000 | 30,000 To Reserve \$                           | 30,000                           |
| Grist Mill Hill RD<br>Over Trail 173/086           |                         |        |                         |           |  |                                  |
| Goose Pond over Hinkson<br>83/114                  |                         |        |                         |           |  |                                  |
| Goose Pond / Goose Pond Brook<br>87/074            |                         |        |                         |           |  |                                  |
| Blackwater / Crystal Lake Brook<br>100/40          |                         |        |                         |           |  |                                  |
| Blackwater over Mascoma<br>91/030                  |                         |        |                         |           |  |                                  |
| River Road over Mascoma<br>123/126                 |                         |        |                         |           |  |                                  |
| Potato Road over Indian<br>147/055                 |                         |        |                         |           |  |                                  |
| By Passed Historic on Juniper<br>173/130           |                         |        |                         |           |  |                                  |
|  | \$ 30,000<br>\$ 150,361 |        | \$ 30,000<br>\$ 180,361 |           | \$ (88,000)<br>\$ 30,000<br>\$ 122,361         |                                  |

| al Budget Highway Reconstruction | e wages or benefits |
|----------------------------------|---------------------|
| ghwa                             | wage                |
| idget Hi                         | Does not include    |
| tal Bu                           | noti                |
| Capit                            | Does                |

rev 8-21 2013-2018 Exhibit V

| Highway Reconstruction     Miles to be Done       Highways     Paving 30 miles total       Per Year     0.75       base & top     0.75       base & top     0.75       Reclamation of Asphalt Road     0.75       Dirt Road Reconstruction 70 miles     0.75       Rebuild Base, Install Fabric, Surface     0.75       Crush and Screen Material     0.75 |                  |          |            |                        |           |
|--|------------------|----------|------------|------------------------|-----------|
| ing 30 miles total<br>coat & shim<br>e & top<br>lamation of Asphalt Road<br>Road Reconstrunction 70 miles<br>uild Base, Install Fabric, Surface<br>sh and Screen Material  |                  |          | 2013       | 2013 2013              |           |
| Per Year<br>top coat & shim<br>base & top<br>Reclamation of Asphalt Road<br>Dirt Road Reconstruction 70 miles<br>Rebuild Base, Install Fabric, Surface<br>Crush and Screen Material  | Miles to be Done | Years in | 2013 Miles | Per mile Cost Per Year | ear       |
|  |                  | Cycle    |            | Budget                 | it        |
|  | 0.7              | 5 20     | 1.00       | \$121,193              | \$121,193 |
|  | 0.7              | 5 20     | 0.50       | \$145,431              | \$72,716  |
|  |                  | 5 20     | 0.50       | \$18,000               | \$9,000   |
|  |                  |          |            | \$2                    | \$202,908 |
|  | uction 70 miles  |          |            |                        |           |
|  |                  | 5 40     | 0.75       | \$44,454               | 33,341    |
|  |                  | 5 40     | 0.75       | \$30,506               | \$22,879  |
|  |                  |          |            | \$                     | \$56,220  |

# Highway Paving and Dirt Road Reconstruction

| PAVED         | 2012             | 2013                       | 2014       | 2015                   | 2016      | Expense Per     |
|---------------|------------------|----------------------------|------------|------------------------|-----------|-----------------|
| ROADS         | Roads            | Roads                      | West Farms | West Farms Black Water | Jerusalem | Year            |
|               | Turnpike         | Turnpike                   | Codfish    | South                  |           | for Base, Shim, |
| Cost Per Mile | Back Bay         | Goose Pond                 |            |                        |           | Regrind & Top   |
| \$ 145,431    | 145,431 Prospect | Talbert Hill               |            |                        |           | Coat Paving     |
|               |                  |                            |            |                        |           | \$202,908       |
|               |                  |                            |            |                        |           |                 |
|               |                  |                            |            |                        |           | Expense Per     |
| DIRT ROADS    | 2012             | 2013                       | 2014       |                        |           | Year for Base,  |
|               | Jerusalem RD     | Fernwood Farms RD Prospect | Prospect   |                        |           | Membrane and    |
| Cost Per Mile | South RD         | Jerusalem                  | Jerusalem  |                        |           | Grave           |
| \$ 74,960     |                  | South                      | South      |                        |           | \$56,220        |
|               |                  |                            |            |                        |           |                 |

| 2016 2017 2018                      | 237,000         480,000           88,766         99,217         62,418           88,760         99,217         62,418           260,000         260,000         260,000           585,766         359,217         802,418 |  |
|-------------------------------------|---|--|
| 2015                                | 30,000<br>110,315<br>260,000<br>400,315   |  |
| 2014                                | 115,000<br>95,214<br>85,000<br>260,000<br>555,124   |  |
| 2013                                | 160,000<br>74,597<br>370,000<br>90,000<br>260,000<br>954,597  |  |
| 2012 CIP TOTAL CAPITAL EXPENDITURES | Major Mobile Equipment<br>Non Mobile Assets<br>Buildings<br>Bridges<br>Highway Reconstruction<br>Total  |  |

Exhibit VI

# Canaan Cemetery Trustees Annual Report

As we are sure everyone has noticed, the Power Company removed the big pine trees that lined the front of Wells Cemetery. It does take getting used to, but it also gives us piece of mind. We no longer worry that large limbs will fall and damage someone's stone. We were very fortunate in years past to only have to clean up the debris of those trees.

We also cleaned up the trees at Cobble Hill Cemetery and trimmed up dead branches on the trees at the cemetery on South Road. We are still working hard to improve the "green" growing in all cemeteries, and keeping trees trimmed or removed when we can to protect the stones and aid in keeping things green. Thank you to David and Barry for another year of good work keeping our cemeteries in good shape and improving any problem areas.



Another big THANK YOU to the boys at Cardigan Mountain School who volunteered to help with cleanup at Wells and Canaan Street Cemeteries

AND a very long overdue

THANK YOU, to the Cardigan Mountain Bobcats 4-H Club for their continued annual cleanup at Schofield Cemetery. We appreciate all your efforts.

Respectfully submitted, Barbara J. Hayward Eleanor Davis Philip Carter Cemetery Trustees

# **Curators' Committee of the Canaan Historical Museum Annual Report**

The objective of the Curators Committee is to solicit and accept contributions and donations to the Canaan Historical Museum. The Committee works in conjunction with the Town Historian and the Canaan Historical Society, Inc. to tell the history of Canaan and preserve its artifacts for future generations.

The process of computerizing the Museum's collection has taken two years and is nearing completion. The numbering system has been updated to current museum standards and the characteristics and condition of most objects and the names of donors have been recorded. This summer, committee members working with the historian placed temporary numbers on the objects. The plan is to begin adding permanent numbers when the museum re-opens in the summer.

Our historian, Donna Dunkerton, did a phenomenal job of cleaning the shelves in the Museum and her displays received much praise from our visitors. We are grateful to the Canaan Historical Society for funding new glass shelves for one of the display cabinets, and for the framing of a needlework sampler and of an 1885 document appointing George Cobb as Postmaster at Canaan Street.



The Curators have endeavored to learn and apply the standards of care practiced by historical museums. Members have attended workshops

offered by the New Hampshire Archivist Group on "Identification, Preservation and Access to Photographic Collections" and the New Hampshire Historical Society on "Preservation Issues for the Small Museum" given by the Northeast Document Conservation Center. We are eager to contribute to the care of the objects which tell the history of Canaan and to further the visitors' experience of that story.

Our quarterly meetings are open to the public and we welcome your comments.

New members this year are Carolyn Barney, Ann Wadsworth, Kathleen Peters, and Patsy Carter.

| Curators                                    | <b>Term Expires</b> |
|---|---------------------|
| Daniel Fleetham, Sr, Chairman               | 2014                |
| Edward Lary, Vice-Chairman                  | 2016                |
| Reginald Barney, Treasur                    | 2014                |
| Donna Dunkerton, Historian                  | 2014                |
| Carol Bergeron, Secretary                   | 2013                |
| Pete Cummings                               | 2013                |
| Ann Wadsworth                               | 2015                |
| Carolyn Barney                              | 2015                |
| Scott Borthwick, Selectmen's Representative | 2013                |
| Patsy Carter                                | 2016                |
| Kathleen Peters                             | 2016                |

# CANAAN MEETING HOUSE PRESERVATION COMMITTEE 2012

During the past decade, the beams holding up the roof of the Meeting House Tower had been degrading. The beams and the supports for the bell were rotted and needed replacement. Once work was started, we

replaced the roof on the cupola, replaced beams

down through the clock works area of the tower, replaced the railings, replaced the roof under the bell and repainted the tower. The work was completed by Harvest Construction of Hartford, Vermont. The total cost was \$73,200. The Town paid



\$20,000 to assist in this project. LCHIP (Land and Community Heritage Investment Program) awarded a grant of \$35,000 to the




project. Starting in 2010, Tom Pat Brown and Geoghegan solicited contributions of more than \$12,000. In August, the new Meeting House Preservation Committee started long а term campaign to create a fund



for current and future of restoration the Meeting House. In the following six months, 59 individuals contributed an additional \$9,360. All funds in excess of the \$73,200 will be retained in trust for future work. Fundraising will continue to assure the future of the Meeting House

In 1974, thirty-seven years ago, the Town of Canaan voted to establish the Old Meeting House Committee to plan the restoration of the Old Meeting House with the objective of "achieving the broadest usefulness to the town while giving due regard to historic authenticity. practicality. and funds." This effort complemented the creation of the Canaan Street Historic District in



1974. Efforts to restore the pew boxes in the Meeting House were completed in 2010.

A new Meeting House Preservation Committee was organized in 2011. The committee's purpose is to be "advocates for the maintenance and preservation of the Canaan Meeting House." After many years of service on both Meeting House committees, Jim Miller decided to step down after the tower was completed and his seat is open. The Committee would welcome applicants to serve. All of us on the Committee and those who cherish the Meeting House owe Jim Miller our most sincere thanks for his efforts to preserve Canaan's iconic Meeting House.

### Financial summary for 2012:

| Balance as of January 1 <sup>st</sup> , 2012 | \$ 9,663.43 |
|--|-------------|
| INCOME                                       |             |
| Private Donations before fund drive          | \$ 2,950.00 |
| Private Donations during fund drive          | \$ 9,360.00 |
| LCHIP Grant                                  | \$35,000.00 |
| Contribution from the Town of Canaan         | \$20,000.00 |
| Sub-Total Income                             | \$76,973.43 |
| EXPENSE                                      |             |
| Harvest Construction                         | \$73,200.00 |
| Miscellaneous                                | \$ 180.00   |
| Sub-Total                                    | \$73.380.00 |
|  |             |
|  |             |

All transactions are made through Town accounts. Reserves are held by Trustees of Trust Funds

\$ 3,593.43

### **Meeting House Preservation Committee**

Balance As Of December 31, 2012

David Webster, Chairman Carolyn Barney Joe Frazier Sadie McKinney Rob Schafer Doreen Wyman, Secretary Scott Borthwick, Select Board Representative





# **Community Reports**



# Canaan, NH

Community Contact

Telephone Fax E-mail Web Site

Municipal Office Hours

County Labor Market Area Tourism Region Planning Commission **Regional Development** 

Election Districts US Congress **Executive Council** State Senate State Representative

Town of Canaan Mike Samson, Town Administrator PO Box 38 Canaan, NH 03741

(603) 523-4501 (603) 523-4526 townadmin@canaannh.org www.canaannh.org

Monday, Wednesday, Friday, 8 am - 4 pm, Tuesday, Thursday, 8 am - 1 pm, Saturday 8 am - 12 noon

Grafton Lebanon NH-VT Micro-NECTA, NH Portion **Dartmouth-Lake Sunapee** Upper Valley/Lake Sunapee Grafton County Economic Development Council

District 2 District 1 District 2 **Grafton County District 10** 

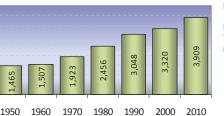
### Incorporated: 1761

Origin: First chartered in 1761, the town probably took its name from the hometown of early settlers from Canaan, Connecticut. Not all the grantees became permanent settlers, and a new charter was issued in 1769. According to the Canaan Historical Society, the first train passed through in November 1847 with Daniel Webster on board, and the railroad operations sparked rapid business growth in Canaan Village. In September 1907, Canaan was the site of a tragic train accident, the collision of a passenger train and a freight, resulting in 25 dead and an equal number injured.

Villages and Place Names: Canaan Center, Canaan Street, West Canaan

Population, Year of the First Census Taken: 504 residents in 1790

Population Trends: Population change for Canaan totaled 2,402 over 50 years, from 1,507 in 1960 to 3,909 in 2010. The largest decennial percent change was a 28 percent increase, which occurred between 1960 and 1970, and also between 1970 and 1980. The 2010 Census estimate for Canaan was 3,909 residents, which tied with Candia, ranking 96th among



Lyme Dorcheste Iderne Groton Plymout Hanover htan Orange Brid non Alexandria Bristo Enfield Graftor

Lyman

Bath

Piermont

Orford

verhil

Lisbor Sugar Hill

Landaff

Benton

Warren

Wentworth

Littletor

Easton

Woodstod

Ellsworth

Rumney

Bethlehem

Franconia

Lincoln

ornto

amptor

ivermo

Waterville Valle

Grafton County

New Hampshire's incorporated cities and towns.

Population Density and Land Area, 2010 (US Census Bureau): 73.4 persons per square mile of land area. Canaan contains 53.3 square miles of land area and 1.8 square miles of inland water area.

Economic & Labor Market Information Bureau, NH Employment Security, 2012. Community Response Received 8/13/2012

All information regarding the communities is from sources deemed reliable and is submitted subject to errors, omissions, modifications, and withdrawals without notice. No warranty or representation is made as to the accuracy of the information contained herein. Specific questions regarding individual cities and towns should be directed to the community contact.

| Munuer  |   |  |
|---|---|--|
| Budget: Scho<br>Zoning Ordina<br>Master Plan<br>Capital Impro   | rnment<br>cipal Appropriations, 2012<br>ol Appropriations, 2011<br>ance<br>vement Plan  | Selectmen<br>\$3,522,925<br>\$7,065,318<br>None<br>2006<br>Yes<br>Descriet Paced   |
| Industrial Plan<br>Boards and C<br>Elected:<br>Appointed:   |   |  |
| Public Library  | Preservation; Museum (<br>Canaan Town   | Curators   |
| ENEDOENOV   | SEDVICES  |  |
| EMERGENCY<br>Police Depart<br>Fire Departm<br>Emergency M   | ment  | Full-time<br>Volunteer<br>Volunteer  |
|   | <sup>bital(s)</sup><br>litchcock Med Ctr, Lebano<br>ay Memorial, Lebanon  | Distance Staffed Beds<br>on 17 miles 381<br>15 miles 25  |
| UTILITIES   |   |  |
| Electric Supp<br>Natural Gas S<br>Water Supplie   | Supplier  | lectric Coop; National Grid<br>None<br>Canaan Water Department   |
| Solid Waste I<br>Curbside T   | stewater Treatment Plant<br>Disposal<br>rash Pickup   | Canaan Sewer Dept<br>Yes<br>None   |
| Recycling F   | u-Throw Program<br>Program  | No<br>Voluntary  |
| Telephone Co<br>Cellular Telep<br>Cable Televis<br>Public Access  | Program<br>ompany<br>ohone Access   | Voluntary<br>Fairpoint<br>Limited<br>Yes<br>No<br>S Limited  |
| Telephone Cr<br>Cellular Telep<br>Cable Televis<br>Public Access<br>High Speed II<br>PROPERTY T<br>2011 Total Ta<br>2011 Equaliz  | Program<br>prompany<br>phone Access<br>s Television Station<br>nternet Service: Business<br>Residen<br><b>AXES</b> (NH Depi<br>ax Rate (per \$1000 of value   | Voluntary<br>Fairpoint<br>Limited<br>Yes<br>No<br>s Limited<br>tial Limited<br>. of Revenue Administration)<br>) \$23.34<br>90.9   |
| Telephone Cr<br>Cellular Teler<br>Cable Televis<br>Public Access<br>High Speed In<br>PROPERTY T<br>2011 Total Ta<br>2011 Total Ta<br>2011 Full Val<br>2011 Percent<br>Residenti<br>Commerci   | Program<br>pompany<br>phone Access<br>ion Access<br>s Television Station<br>nternet Service: Business<br>Residen<br>AXES (NH Depr<br>ax Rate (per \$1000 of value<br>ation Ratio  | Voluntary<br>Fairpoint<br>Limited<br>Yes<br>No<br>Limited<br>Limited<br>Cof Revenue Administration)<br>(1)<br>(22.34<br>90.9<br>value)<br>(22.43<br>90.9<br>value)<br>(21.43<br>90.9<br>value)<br>(21.43<br>90.9<br>value)<br>(21.43<br>90.9<br>value)<br>(21.43<br>90.9<br>value)<br>(21.43<br>90.9<br>value)<br>(21.43<br>90.9<br>value)<br>(21.43<br>90.9<br>value)<br>(21.43<br>90.9<br>value)<br>(21.43<br>90.9<br>value)<br>(21.43<br>90.9<br>value)<br>(21.43<br>90.9<br>value)<br>(21.43<br>90.9<br>value)<br>(21.43<br>90.9<br>value)<br>(21.43<br>90.9<br>value)<br>(21.43<br>90.9<br>value)<br>(21.43<br>90.9<br>value)<br>(21.43<br>90.9<br>value)<br>(21.43<br>90.9<br>value)<br>(21.43<br>90.9<br>value)<br>(21.43<br>90.9<br>value)<br>(21.43<br>90.9<br>value)<br>(21.43<br>90.9<br>value)<br>(21.43<br>90.9<br>value)<br>(21.43<br>90.9<br>value)<br>(21.43<br>90.9<br>value)<br>(21.43<br>90.9<br>value)<br>(21.43<br>90.9<br>value)<br>(21.43<br>90.9<br>value)<br>(21.43<br>90.9<br>value)<br>(21.43<br>90.9<br>value)<br>(21.43<br>90.9<br>value)<br>(21.43<br>90.9<br>value)<br>(21.43<br>90.9<br>value)<br>(21.43<br>90.9<br>value)<br>(21.43<br>90.9<br>value)<br>(21.43<br>90.9<br>value)<br>(21.43<br>90.9<br>value)<br>(21.43<br>90.9<br>value)<br>(21.43<br>90.9<br>value)<br>(21.43<br>90.9<br>value)<br>(21.43<br>90.9<br>value)<br>(21.43<br>90.9<br>value)<br>(21.43<br>90.9<br>value)<br>(21.43<br>90.9<br>value)<br>(21.43<br>value)<br>(21.43<br>value)<br>(21.43<br>value)<br>(21.43<br>value)<br>(21.43<br>value)<br>(21.43<br>value)<br>(21.43<br>value)<br>(21.43<br>value)<br>(21.43<br>value)<br>(21.43<br>value)<br>(21.43<br>value)<br>(21.43<br>value)<br>(21.43<br>value)<br>(21.43<br>value)<br>(21.43<br>value)<br>(21.43<br>value)<br>(21.43<br>value)<br>(21.43<br>value)<br>(21.43<br>value)<br>(21.43<br>value)<br>(21.43<br>value)<br>(21.43<br>value)<br>(21.43<br>value)<br>(21.43<br>value)<br>(21.43<br>value)<br>(21.43<br>value)<br>(21.43<br>value)<br>(21.43<br>value)<br>(21.43<br>value)<br>(21.43<br>value)<br>(21.43<br>value)<br>(21.43<br>value)<br>(21.43<br>value)<br>(21.43<br>value)<br>(21.43<br>value)<br>(21.43<br>value)<br>(21.43<br>value)<br>(21.43<br>value)<br>(21.43<br>value)<br>(21.43<br>value)<br>(21.43<br>value)<br>(21.43<br>value)<br>(21.43<br>value)<br>(21.43<br>value)<br>(21.43<br>value)<br>(21.43<br>value)<br>(21.43<br>value)<br>(21.43<br>value)<br>(21.43<br>value)<br>(21.43<br>value)<br>(21.43<br>value)<br>(21.43<br>value)<br>(21.43<br>value)<br>(21.43<br>value)<br>(21.43<br>value)<br>(21.43<br>value)<br>(21.43<br>value)<br>(21.43<br>value)<br>(21.43<br>value)<br>(21.43<br>value)<br>(21.43<br>value)<br>(21.43<br>value)<br>(21.43<br>value)<br>(21.43<br>value)<br>(21.43<br>value)<br>(21.43<br>value)<br>(21.43<br>value)<br>(21.43<br>value)<br>(21.43<br>value)<br>(21.43<br>value)<br>(21.43<br>value)<br>(21.43<br>value)<br>(21.43<br>value)<br>(21.43<br>value)<br>(21.43<br>value)<br>(21.43<br>value)<br>(21.43<br>value)<br>(21.43<br>valu |
| Telephone Cr<br>Cellular Teler<br>Cable Televis<br>Public Access<br>High Speed In<br>PROPERTY T<br>2011 Total Ta<br>2011 Total Ta<br>2011 Full Val<br>2011 Percent<br>Residenti<br>Commerci   | Program<br>propany<br>phone Access<br>ion Access<br>s Television Station<br>nternet Service: Business<br>Residen<br>AXES (NH Depi<br>ax Rate (per \$1000 of value<br>ation Ratio<br>ue Tax Rate (per \$1000 of v<br>of Local Assessed Valuation<br>al Land and Buildings<br>ial Land and Buildings  | Voluntary<br>Fairpoint<br>Limited<br>Yes<br>No<br>Limited<br>Limited<br>Cof Revenue Administration)<br>(1)<br>(22.34<br>90.9<br>value)<br>(22.43<br>90.9<br>value)<br>(21.43<br>90.9<br>value)<br>(21.43<br>90.9<br>value)<br>(21.43<br>90.9<br>value)<br>(21.43<br>90.9<br>value)<br>(21.43<br>90.9<br>value)<br>(21.43<br>90.9<br>value)<br>(21.43<br>90.9<br>value)<br>(21.43<br>90.9<br>value)<br>(21.43<br>90.9<br>value)<br>(21.43<br>90.9<br>value)<br>(21.43<br>90.9<br>value)<br>(21.43<br>90.9<br>value)<br>(21.43<br>90.9<br>value)<br>(21.43<br>90.9<br>value)<br>(21.43<br>90.9<br>value)<br>(21.43<br>90.9<br>value)<br>(21.43<br>90.9<br>value)<br>(21.43<br>90.9<br>value)<br>(21.43<br>90.9<br>value)<br>(21.43<br>90.9<br>value)<br>(21.43<br>90.9<br>value)<br>(21.43<br>90.9<br>value)<br>(21.43<br>90.9<br>value)<br>(21.43<br>90.9<br>value)<br>(21.43<br>90.9<br>value)<br>(21.43<br>90.9<br>value)<br>(21.43<br>90.9<br>value)<br>(21.43<br>90.9<br>value)<br>(21.43<br>90.9<br>value)<br>(21.43<br>90.9<br>value)<br>(21.43<br>90.9<br>value)<br>(21.43<br>90.9<br>value)<br>(21.43<br>90.9<br>value)<br>(21.43<br>90.9<br>value)<br>(21.43<br>90.9<br>value)<br>(21.43<br>90.9<br>value)<br>(21.43<br>90.9<br>value)<br>(21.43<br>90.9<br>value)<br>(21.43<br>90.9<br>value)<br>(21.43<br>90.9<br>value)<br>(21.43<br>90.9<br>value)<br>(21.43<br>90.9<br>value)<br>(21.43<br>90.9<br>value)<br>(21.43<br>90.9<br>value)<br>(21.43<br>value)<br>(21.43<br>value)<br>(21.43<br>value)<br>(21.43<br>value)<br>(21.43<br>value)<br>(21.43<br>value)<br>(21.43<br>value)<br>(21.43<br>value)<br>(21.43<br>value)<br>(21.43<br>value)<br>(21.43<br>value)<br>(21.43<br>value)<br>(21.43<br>value)<br>(21.43<br>value)<br>(21.43<br>value)<br>(21.43<br>value)<br>(21.43<br>value)<br>(21.43<br>value)<br>(21.43<br>value)<br>(21.43<br>value)<br>(21.43<br>value)<br>(21.43<br>value)<br>(21.43<br>value)<br>(21.43<br>value)<br>(21.43<br>value)<br>(21.43<br>value)<br>(21.43<br>value)<br>(21.43<br>value)<br>(21.43<br>value)<br>(21.43<br>value)<br>(21.43<br>value)<br>(21.43<br>value)<br>(21.43<br>value)<br>(21.43<br>value)<br>(21.43<br>value)<br>(21.43<br>value)<br>(21.43<br>value)<br>(21.43<br>value)<br>(21.43<br>value)<br>(21.43<br>value)<br>(21.43<br>value)<br>(21.43<br>value)<br>(21.43<br>value)<br>(21.43<br>value)<br>(21.43<br>value)<br>(21.43<br>value)<br>(21.43<br>value)<br>(21.43<br>value)<br>(21.43<br>value)<br>(21.43<br>value)<br>(21.43<br>value)<br>(21.43<br>value)<br>(21.43<br>value)<br>(21.43<br>value)<br>(21.43<br>value)<br>(21.43<br>value)<br>(21.43<br>value)<br>(21.43<br>value)<br>(21.43<br>value)<br>(21.43<br>value)<br>(21.43<br>value)<br>(21.43<br>value)<br>(21.43<br>value)<br>(21.43<br>value)<br>(21.43<br>value)<br>(21.43<br>value)<br>(21.43<br>value)<br>(21.43<br>value)<br>(21.43<br>value)<br>(21.43<br>value)<br>(21.43<br>value)<br>(21.43<br>value)<br>(21.43<br>value)<br>(21.43<br>value)<br>(21.43<br>value)<br>(21.43<br>value)<br>(21.43<br>value)<br>(21.43<br>valu |
| Telephone Co<br>Cellular Teleç<br>Cable Televis<br>Public Access<br>High Speed In<br>PROPERTY T<br>2011 Total Te<br>2011 Equaliz<br>2011 Equaliz<br>2011 Full Val<br>2011 Percent<br>Residenti<br>Commerc<br>Public Uti<br>HOUSING<br>Total Housing<br>Single-Farr<br>Units in Mu | Program<br>propany<br>phone Access<br>ion Access<br>is Television Station<br>iternet Service: Business<br>Residen<br>AXES (NH Depr<br>ax Rate (per \$1000 of value<br>ation Ratio<br>ue Tax Rate (per \$1000 of value<br>ation Ratio<br>ue Tax Rate (per \$1000 of value<br>ation Ratio<br>ial Land and Buildings<br>ial Land and Buildings<br>lities, Current Use, and Oth<br>g Units<br>Units<br>Units<br>Units   | Voluntary<br>Fairpoint<br>Limited<br>Yes<br>No<br>s Limited<br>Limited<br>Limited<br>Cof Revenue Administration)<br>(1) \$23.34<br>90.9<br>90.9<br>value) \$21.43<br>on by Property Type<br>83.1%<br>13.7%<br>er 3.2%<br>(ACS 2006-2010)<br>1,912  |
| Property T<br>Cellular Teleç<br>Cellular Teleç<br>Cable Televis<br>Public Access<br>High Speed In<br>2011 Total Ta<br>2011 Equaliz<br>2011 Full Val<br>2011 Percent<br>Residenti<br>Commerc<br>Public Uti<br>HOUSING<br>Total Housing<br>Single-Fam<br>Units in Mu<br>Two to      | Program<br>program<br>prophone Access<br>ion Access<br>s Television Station<br>nternet Service: Business<br>Resident<br><b>AXES</b> ( <i>NH Depl</i><br>ax Rate (per \$1000 of value<br>ation Ratio<br>ue Tax Rate (per \$1000 of value<br>ial Land and Buildings<br>ial | Voluntary<br>Fairpoint<br>Limited<br>Yes<br>No<br>s Limited<br>Limited<br>tial Limited<br>c of Revenue Administration)<br>) \$23.34<br>90.9<br>90.9<br>90.9<br>90.9<br>90.9<br>90.9<br>90.9<br>90.   |

| -  |                                      | _                    |
|--|--------------------------------------|----------------------|
| DEMOGRAPHICS   |                                      | sus Bureau)          |
| Total Population<br>2010   | Community<br>3,909                   | County<br>89,118     |
| 2010   | 3,320                                | 81,826               |
| 1990   | 3,048                                | 74,998               |
| 1980   | 2,456                                | 65,806               |
| 1970   | 1,923                                | 54,914               |
| Demographics, American Con<br>Population by Gender   | mmunity Survey (ACS) 2               | 006-2010             |
| Male 2,060   | Female                               | 1,772                |
| Population by Age Group<br>Under age 5<br>Age 5 to 19<br>Age 20 to 34<br>Age 35 to 54<br>Age 55 to 64<br>Age 65 and over | 13/<br>93<br>48<br>1,40<br>46:<br>40 | B<br>4<br>2<br>3     |
| Median Age   | 42.2 y                               |                      |
| Educational Attainment, popula   | tion 25 years and over               |                      |
| High school graduate or high   |                                      | 89.6%                |
| Bachelor's degree or higher  |                                      | 23.4%                |
| INCOME, 2010 INFLATION ADJ   | IUSTED \$ (ACS                       | 2006-2010)           |
| Per capita income<br>Median 4-person family income   |                                      | \$24,886<br>\$62,973 |
| Median household income  |                                      | \$60,946             |
| Median Earnings, full-time, year<br>Male   | r-round workers                      | \$44,826             |
| Female   |                                      | \$35,625             |
| Families below the poverty leve  | l                                    | 2.0%                 |
| LABOR FORCE  |                                      | IES – ELMI)          |
| Annual Average   | 2001                                 | 2011                 |
| Civilian labor force   | 1,902                                | 2,386                |
| Employed<br>Unemployed   | 1,855<br>47                          | 2,277<br>109         |
| Unemployment rate  | 2.5%                                 | 4.6%                 |
| EMPLOYMENT & WAGES   | (NH                                  | IES – ELMI)          |
| Annual Average Covered Emple   |                                      | 2011                 |
| Goods Producing Industries   |                                      |                      |
| Average Employment   | 72                                   | 69                   |
| Average Weekly Wage  | \$ 499                               | \$ 801               |
| Service Providing Industries   |                                      |                      |
| Average Employment   | 181                                  | 314                  |
| Average Weekly Wage  | \$ 456                               | \$ 643               |
| Total Private Industry   | 050                                  | 202                  |
| Average Employment   | 253<br>\$ 468                        | 383<br>\$ 671        |
| Average Weekly Wage  | • • • •                              | φ0/I                 |
| Government (Federal, State,  |                                      | 0.10                 |
| Average Employment   | 275                                  | 246                  |
| Average Weekly Wage  | \$ 414                               | \$ 748               |
| Total, Private Industry plus G   |                                      |                      |
| Average Employment   | 528<br>\$ 440                        | 628<br>¢ 701         |
| Average Weekly Wage  |                                      | \$ 701               |
| n = indicates that data does not   | meet disclosure standards            |                      |

Economic & Labor Market Information Bureau, NH Employment Security, 2012. Community Response Received 8/13/2012

| EDUCATION AND CHILD CARE     |   |   |                             | (NH Dept. of Education |  |
|------------------------------|---|---|-----------------------------|------------------------|--|
| Schools students attend:     | Grades K-12 are part or<br>Grafton, Orange) | f Mascoma Valley Regional (Ca                                 | anaan, Dorchester, Enfield, | District: SAU 62       |  |
| Career Technology Center(s): | Hartford Career and Te                      | Hartford Career and Technical Center, White River Junction VT |                             |                        |  |
| Educational Facilities       | Elementary                                  | Middle/Junior High  | High School                 | Private/Parochial      |  |
| Number of Schools            | 1   | 1   | - 1                         | 1                      |  |
| Grade Levels                 | P K 1-4                                     | 5-8   | 9-12                        | 6-9                    |  |
| Total Enrollment             | 279   | 391   | 397                         | 200                    |  |

2012 NH Licensed Child Care Facilities (DHHS – Bureau of Child Care Licensing): Total Facilities: 5 Total Capacity: 143

Nearest Community/Technical College: River Valley Nearest Colleges or Universities: Dartmouth; Colby-Sawyer; Lebanon

| LARGEST BUSINESSES                      | PRODUCT/SERVICE    | EMPLOYEES | ESTABLISHED |
|---|--------------------|-----------|-------------|
| Mascoma Valley Regional School District | Education          | 117       |             |
| Cardigan School                         | Private school     | 50        |             |
| Barker Steel                            | Steel fabrication  | 40        | 1999        |
| CLE                                     | Race track         | 25        |             |
| Town of Canaan                          | Municipal services | 20        | 1761        |
| Mitchell Paddles, Inc.                  | Canoe paddles      | 5         | 1980        |

| TRANSPORTATION (distances estimated from city/town hall)   |   |                                       |  |  |
|--|---|---------------------------------------|--|--|
| Road Access  | US Routes<br>State Routes   |                                       | 4<br>118   |  |
| Nearest Interstate, Exit<br>Distance   |   |                                       | I-89, Exit 17<br>10 miles                                      |  |
| Railroad<br>Public Transportation  |   |                                       | No<br>Advance Transit  |  |
| Nearest Public Use Airport, General<br>Lebanon Municipal<br>Lighted? Yes<br>Nearest Airport with Scheduled Serv<br>Lebanon Municipal<br>Number of Passenger Airlines Ser |   | Runway<br>Navigation A<br>vice<br>Dis | 5,496 ft. asphalt<br>Aids? Yes<br>tance 18 miles               |  |
| Driving distance<br>Manchester,<br>Portland, Mai<br>Boston, Mass<br>New York Cit<br>Montreal, Qu   | ne<br>s.<br>y, NY   |                                       | 80 miles<br>172 miles<br>130 miles<br>283 miles<br>202 miles   |  |
| COMMUTING TO   | O WORK  |                                       | (ACS 2006-2010)  |  |
| Workers 16 yea<br>Drove alone,<br>Carpooled, ca<br>Public transp<br>Walked<br>Other means<br>Worked at ho<br>Mean Travel Tii   | car/truck/van<br>ar/truck/van<br>ortation<br>me                                   |                                       | 77.8%<br>11.9%<br>0.4%<br>1.0%<br>4.3%<br>4.5%<br>26.1 minutes |  |
| Working in co  | rking Residents: A<br>ommunity of residence<br>o another NH commu<br>out-of-state | e                                     | )<br>32.4%<br>61.6%<br>6.0%                                    |  |

| RECF                       | REATION, ATTRACTIONS, AND EVENTS                            |  |
|----------------------------|---|--|
| Х                          | Municipal Parks   |  |
|                            | YMCA/YWCA   |  |
| Boys Club/Girls Club       |   |  |
| Golf Courses               |   |  |
| Swimming: Indoor Facility  |   |  |
| Swimming: Outdoor Facility |   |  |
|                            | Tennis Courts: Indoor Facility                              |  |
|                            | Tennis Courts: Outdoor Facility                             |  |
|                            | Ice Skating Rink: Indoor Facility<br>Bowling Facilities     |  |
| х                          | Museums   |  |
| ^                          | Cinemas   |  |
|                            | Performing Arts Facilities                                  |  |
|                            | Tourist Attractions   |  |
| х                          | Youth Organizations (i.e., Scouts, 4-H)                     |  |
| х                          | Youth Sports: Baseball                                      |  |
|                            | Youth Sports: Soccer  |  |
|                            | Youth Sports: Football                                      |  |
| х                          | Youth Sports: Basketball                                    |  |
|                            | Youth Sports: Hockey  |  |
| Х                          | Campgrounds   |  |
| Х                          | Fishing/Hunting   |  |
| Х                          | Boating/Marinas   |  |
| X                          | Snowmobile Trails   |  |
| X                          | Bicycle Trails  |  |
| X<br>X                     | Cross Country Skiing<br>Beach or Waterfront Recreation Area |  |
| ^                          | Overnight or Day Camps                                      |  |
|                            | Overlight of Day Camps                                      |  |
|                            | Nearest Ski Area(s): Dartmouth Skiway                       |  |
|                            | Other:  |  |
|                            |   |  |
|                            |   |  |

Economic & Labor Market Information Bureau, NH Employment Security, 2012. Community Response Received 8/13/2012

# The Cardigan Mountain Bobcats 2012 Annual Report

The club does a lot of fun activities, but we also do a lot community service. Some of these things are cleaning up Schofield Cemetery, Roadside Cleanup, Meals on Wheels napkin holders, and the Cookie Swap for Senior Center. We also do the Memorial Day Parade, the Chicken Pie Supper, the Craft Jamboree and the Candlelight Service.

Our club's leader is Mr. Louis Shelzi. Our officers for this year are: President: Mikayla Clifford; Vice President: Alaina Shelzi; Secretary: Kira Emmery; Treasurer: Melissa Ells; Historian/Reporter: Laurel Saulnier and Bethany Wheeler.

### These are some of the clubs we have:

### **Shooting Sports**

The fall session of shooting sports had four dedicated participants. The two members of the beginners group met four times to learn safety and shooting basics. We had plenty of fun shooting pellet rifles in Mr. Pendleton's backyard. The advanced group met four times as well. They practiced with 22s at the Carter's shooting range. Both groups improved their skills and accuracy throughout the fall.

### Rocketry

Rocketry will begin for the beginners and advanced groups in January. Beginners will build a variety of simple air and water propelled rockets. The advanced group will work on different rocket kits.

### Beef

Youth have fun learning what beef cattle are all about. There are many interesting and exciting challenges to learn about. 4-H members learn about beef breeds, beef body parts, costs to raise beef cattle, fitting and showmanship, nutrition, and herd health. Youth will also learn valuable lifelong skills Friendly competition within a group makes everyone better by encouraging all members to "be the best that they can be."

### Wood Working

Members learn basic wood working skills using hand tools. They learn project layout, cut list for material then accurately measure and cut materials per plan. Advanced members learn to use power tools. Past projects are bird houses of all designs, cherry dining room table, and 12 ft row boats. The project leader is Al Posnanski

### **Stained Glass**

Members learn how to cut glass to assorted patterns, accurately using hand glass cutters. Then, using the copper foil method, assembling the pieces and soldering the joints. Past projects are window inserts and sun catchers. Check out the stained glass window at the club house. The project leader is Al Posnanski

### Foods and Nutrition

During Foods meetings, we learn proper table setting, safe food handling, nutrition, and a variety of cooking techniques while preparing (and enjoying!) an assortment of international foods.

### **Beginner Cooking**

In Beginner Cooking, kids learn about basic nutrition, safely handling food, and how to follow recipes. We learn different cooking techniques, and how to adapt recipes as well as create our own.

### Conservation

In Conservation, we learn about different habitats and environments, and how ecosystems affect each other and Ourselves.

### Home Arts

In Home arts, also known as Heritage, Arts kids learn basic sewing skills, embroidery, basic crocheting, and how to make simple sewing projects.

# **Canaan FAST Squad**



On behalf of the Canaan FAST Squad, I would like to thank the residents of Canaan, Orange, and Dorchester for their continued support during 2012.

We are pleased to report that we have a new member. Mike Hanchett a retired firefighter/ paramedic from Hanover has joined our squad. We have also upgraded some equipment this year. We have replaced our defibrilators at the cost of \$25,000.00 and replaced other older equipment. Members continued to train on new protocols and upgrade their skills with the new levels of EMT's

The number of emergency calls in 2012 increased by 28% over 2011. The squad responded to 440 calls in 2012, 343 calls in 2011, and 331 calls in 2010. Emergency calls have increased by over 72%, from 256 to 440, over the past 11 years.

If you would like to join the Canaan FAST Squad, or if you have any questions, please contact us at canaanambulance@yahoo.com or 603-523-8808.

We look forward to serving the communities in 2013 and beyond.

Respectfully submitted, *Alan Ricard* Alan Ricard President

| President      | Alan Ricard   |
|----------------|---------------|
| Vice President | Jim Rancore   |
| Vice President | Carol Goodman |
| Secretary      | Mike Eastman  |
| Treasurer      | Tim Gauvin    |



# **Goose Pond Lake Association**

www.gpla-goosepond.org

**Goose Pond Lake Association (GPLA).** GPLA was formed in 1987 to conserve, protect and/or improve Goose Pond water quality, natural shoreline, plant and animal life, scenic beauty, tranquility and all other natural resources. Wherever possible, we will work with conservation commissions, planning boards, state and federal entities, and land trusts to protect natural resources that might impact Goose Pond.

The lake is nearly 3 miles long by ½ mile at it widest point, totaling nearly 625 acres, making it the largest lake in Canaan. Goose Pond, with a 16 square mile watershed, is also a source of drinking water for Lebanon, NH. Maximum depth is 35 feet, average depth is 10 feet. There are approximately 178 homes, 35 of which are full-time residents. Goose Pond boasts a variety of wildlife including resident loons, ducks, geese, beaver, otters, and moose as well as Bald Eagles that visit regularly throughout the summer. There is a ban on personal watercraft, but visitors enjoy recreational use of the state-owned boat ramp and public swimming area.

GPLA volunteers participate in major programs to help protect the lake. They include:

### Lake Host Program

In past years the GPLA received grants from NH Lakes Association, Towns of Canaan and Hanover, and the Lions Club to fund Lake Hosts to perform boat inspections at the public boat ramp. Volunteer Host hours provided by residents complement the paid effort, and once again exceeded paid hours. This is a highly successful and effective state-wide program that helps prevent the spread of invasive species, and which helps protect the recreational enjoyment of boaters and fishermen, as well as property values for residents.

### Weed Watcher Program

Volunteers have divided the lake into segments that each is responsible to survey regularly throughout the season. Most participants attend a DES refresher workshop each spring and use kayaks, canoes, boats or snorkels to keep a close eye on their assigned area. Suspicious plants are occasionally harvested and sent to DES for identification. A sub-set of Weed Watchers have also become Purple Loosestrife Pullers, and there has been a dramatic decrease in those invasive plants over the last couple years.

### Water Quality Sampling

In 1989, the GPLA started a water-testing program as part of the University of New Hampshire (UNH) Lakes Lay Monitoring Program. In 2007, we added the NH Department of Environmental Services (NHDES) Volunteer Lake Assessment Program (VLAP) program. This is supplemented by additional dissolved oxygen, conductivity, phosphorus and mercury testing. Volunteers take samples monthly throughout the year and lab work is performed by DES and UNH. Results are added to the database started in 1989.



Goose Pond water quality is generally considered good, but just as all NH water bodies currently do, it faces many threats from invasive plant species and excess nutrient load from septic systems, storm water runoff, and road de-icers. There have been countless outbreaks of Cyanobacteria throughout the state the last few years, including Goose Pond, (and water bodies around the world) have heightened awareness of threats to water quality. Cyanobacteria outbreaks have been attributed to increased nutrient run-off and warmer temperatures.

### What's New at Goose Pond?

1- - GPLA continues to expand use our new website, <u>www.gpla-goosepond.org</u> to communicate with members and the community. The website has important links, posts upcoming events, displays outstanding photos submitted by members, shares news of current events, archives past newsletter issues and is a convenient place to post important notices.

2- - In 2013, the GPLA will again sponsor a lead-free lure exchange in an effort to protect our loon residents. Illegal lead lures are the #1 killer of loons in NH, accounting for nearly 50% of adult loon mortality since 1989.

3- - In September 2012 the GPLA contracted with an outside aquatic survey company top perform a comprehensive weed scan of Goose Pond. We are pleased to report that Goose Pond was found to be free of invasive species, something we work hard to maintain.

### 2012-13 Board of Directors

Michael Riese, Canaan, President Steven Ward, Canaan, Vice-President Wayne Casey, Canaan, Treasurer Rick Hutchins, Canaan Secretary Dave Barney, Canaan Jim Barry, Hanover/Canaan Kate Bradigan, Canaan Barbara Dolyak, Canaan Mark Farnham, Lebanon/Canaan

# **Canaan Lake Association**

## 2012 Annual Report

The mission of the Association is the protection of the Canaan Street Lake; to promote the conservation of the lake and the immediate surrounding area and to protect its beauty and recreational value. The mission includes watershed protection, educational activities, boating safety and communications with the Town and NH-DES on responsible regulations. The Association also sponsors environmental studies by the students of Cardigan Mountain School. Support is also given to conservation groups.

This lake is 303 acres (123ha), shallow and largely spring fed. The lake's importance to Canaan Town has several aspects: It is the only water source to downtown Canaan and should it become unavailable, replacement with wells would be expensive; it is a recreational asset with a public beach and boat ramp; it is an asset to lake-side owners, a fact acknowledged by an increased town tax base. As a shallow lake, averaging 10 feet with a 23 foot maximum, the lake is at risk from several sources:

- a. Invasive weeds such as Eurasian Milfoil, as a bottom anchored plant, can infest a greater percentage of the lake's surface, at worst leaving only a small patch of clear water in the center. This would effectively prevent the use of the lake as a water reservoir and for boating, fishing or swimming.
- b. Septic tank leakage into the lake can lead to *E.Coli* contamination and this is exacerbated by the relatively high summer water temperatures.
- c. Agricultural and road run-off can rapidly pollute this lake.

### Actions in support of the Mission

Lake Host Program: The New Hampshire Lakes Association in conjunction with the State of NH inaugurated a program in 2003 to oversee and inspect boats going in and out of NH lakes to discover and discourage the spread of any invasive weeds.

Two paid Lake Hosts manned the boat launch on Canaan Street on Saturdays, Sundays, Memorial Day and July 4<sup>th</sup>. The total cost was \$3350 which was rebated by a grant of \$1000 from the NH Lake Association. The Town of Canaan contributed \$1800 to defray these. Ten unpaid volunteers covered the lunch breaks. 250 boats were inspected and although we did not detect any invasive plants, our presence on weekends has raised the awareness of the threat in the lake's boating community.



<u>Weed Watchers</u>. A comprehensive program of surveys is carried out by volunteers to ensure that any infestation by exotic plants (principally Milfoil) is rapidly detected. The lake is divided into six zones with individuals or groups (including Cardigan Mountain School) assuming responsibility for their assigned zone. Vegetation is surveyed every couple of weeks throughout the summer; suspicious plants are sent to NHDES laboratories for positive identification. No exotic plants were identified in 2012. <u>Water Testing</u>. In-lake monitoring of water quality continued through NHDES VLAP, with monitoring of inlets. All indications are that the lake remains in a stable condition.

August 4<sup>th</sup> Beach Party

The August 4<sup>th</sup> beach party was sponsored by the Canaan Lake Association and Cardigan Mountain School. The Dartmouth class of 1960 lent us their tent which they erected as cover for the BBQ. The arrangements were that in order to get to the food, people had to pass through a series of exhibitions in the Meeting House. These exhibitions included a history of the meeting house, water quality information, the Cardigan Mountain School turtle project, The Upper Valley Land Trust and the Loon Preservation Committee. Food was provided by Cardigan Mountain School. Various activities were held on the beach including such things as sand castle competitions. In 2013 it is intended to repeat this on July 4<sup>th</sup> and to hold the Association annual meeting in the morning with the BBQ and party starting at mid-day.

The Lake Association made a \$2000 donation to the Canaan Street Meeting House Restoration Fund.

### 2012-2013 Board of Directors

Jan Forbush - President Rick Roesch – Vice President Dave McCusker Lola Baldwin Skip Pendleton Charlotte Abington Dave Auerbach Mike Paine – Secretary/Treasurer

2011-2012 Board of Directors

Jan Forbush - President Rick Roesch – Vice President Dave McCusker Lola Baldwin Skip Pendleton Mike Paine – Secretary/Treasurer

The CLA web site is <u>www.canaanlake.org</u>

# Canaan Historical Society and Museum 2012 Annual Report

The 2012 Season was a busy one at the museum. We opened on Saturday, July 7, and closed on Sunday, October 27. Our visitors from the area, across the country and abroad numbered 336.

On Friday, June 1, we had 69 fourth graders from Canaan Elementary School along with their teachers and volunteers. They spent the day at the museum and the Old Meeting House in observance of New Hampshire History Day; This is a re-enactment of Colonial days and the students dress for the occasion; They are very interested in the articles in the museum used by our early settlers. Several of these young people are descendants of Canaan's first families and are eager to learn about our town's history.

We had several other special openings for families from New Hampshire, Maine, New Jersey, Maryland, Washington, South Carolina and Texas seeking information and burial sites of their ancestors.

On Monday, July 30, the society sponsored a program at the meeting house on the street. Author Marge Whittaker read excerpts from her book, "A Far Way Home", a novel set in the Mascoma Valley. The program was very well attended.

The Museum was open on August 4th and 5th for Canaan Old Home Days. Ken Cushing ot Grafton set up his display of Northern Railroad photos on Saturday afternoon. We had more than 80 visitors during the weekend.

Donna Zani-Dunkerton, Carol Bergeron and Carolyn Barney put in more than 200 hours this summer working on the Museum inventory. In addition, Donna spent many additional hours cleaning and scrubbing the cupboards and shelves.

Again, this year several items were presented to the society. Nate Harpootlian brought us a framed copy of an article on the Canaan Fire from June 1923. Pat Cutter of the Potter Place Museum donated a ribbon from Canaan's Indian River Grange dating back to the early 1900's. Ruth Carlson-Conwell gave us an old photo from the 1930's of Canaan High School entertainment and a C.H.S. newspaper called "Mt. Cardigan View" from 1935. The Larry Tibbits family donated a photo of the Canaan High School graduating class of 1930. The Canaan Historical Society president, Dan Fleetham, Sr., is pictured in the photo. The Tibbits family also gave us a wooden sign that came from "The Shoppe" of Carrie Miller; She was a dressmaker in Canaan during the 1880's. Tom Geoghegan made and donated a very nice display of 2 Bell Rope pulleys used in the Meeting House from 1851 until 1893 when the clock was installed. The clock was from the E. Howard Co., Boston-NewYork. It came with a 5 year guarantee and cost \$519.38. The Dorothy Chase family brought us a large Holy Bible, a Grafton County Gazetteer dated 1886, a Sears and Roebuck catalog 1886-1986, an old pair of eyeglasses, a Canaan bottle from 1906 and some grocery receipts from Eggleston's Store at Canaan Center. Effie Watson-Bachand donated 2 eight oz. glasses which were given away by Vic Corno's Oil Co., in the 1950's Sharon of Crescent Campsites brought us a 2 by 3 foot shadow box and a box of Canaan Town Reports were given by Mark Torrey. All of these items have been added to our collection

It is interesting to know that we have more that 1,700 pieces of artifacts in our main room alone. The middle room is filled with historical articles and Canaan photos and our back room is the school room and art gallery.

We are open from July-October. Please stop by and visit us during 2013.

Respectfully submitted, Daniel W. Fleetham Sr., Chairman Edward Lary, Vice-Chairman Carol Bergeron, Secretary Reggie Barney, Treasurer Donna Zani-Dunkerton, Historian and Corresponding Secretary



# **Regional Organization Reports**



Towns in Council District #1

BELKNAP COUNTY: Alton, Center Harbor, Gilford, Laconia, Meredith, New Hampton, Sanbornton, Titton

### CARROLL COUNTY:

Albany, Bartlett, Brookfield, Chattam, Conway, Eaton, Etfingham, Freedom, Han's Loc., Jackson, Madison, Moultonborough, Ossipee, Sandwich, Tamworth, Tuthoboro, Wakefield, Wolfeboro

### COOS COUNTY:

Carroll, Clarksville, Colebrook, Columbia, Dalton, Dixville, Dummer, Errol, Gorham, Jafferson, Lancaster, Milan, Milstleid, Northumbertand, Pitisburg, Bandolph, Shelburne, Stark, Stewartstown, Strattord, Wnieleidd

### **GRAFTON COUNTY:**

Alexandria, Akikand Bath, Benton, Bethleham, Bridgewater, Bristol, Campton, Canana, Dorchester, Easton, Elleworth, Ernfield, Franconia, Grafton, Holdernees, Landaff, Lebanon, Lincoln, Lisbon, Littleton, Lyman, Lyme, Monroe, Orango, Ontord, Piermont, Pytmouth, Rumney, Sugar Hill, Thomton, Warren, Waterville Valley, Wenhvorth, Woodsjock

MERRIMACK COUNTY: Andover, Danbury, Hill, New London, Witmot

STRAFFORD COUNTY: Middleton, Miton, New Durham

SULLIVAN COUNTY: Claremont, Cornish, Croydon, Grantham, Newport, Plainfield, Springfield, Sunapee

### Raymond S. Burton

338 River Road Bath, NH 03740 Tel. 603-747-3662 Car Phone 603-481-0863 E-mail: ray.burton@myfairpoint.ner

Executive Councilor District One

> Report to the People of District One by Ray Burton Executive Councilor, District One

As one of five members of the Executive Council, I will again take the Oath of office on January 3, 2013. I am now representing 108 Towns, four cities- Berlin, Laconia, Claremont and Lebanon spread across all or parts of seven of NH's ten Counties, -Carroll, Grafton, Belknap, Coos, Sullivan, Strafford and Merrimack. I was sorry to lose, through the redistricting process, the towns of Belmont and Charlestown.

Governor Hassan will be the tenth Governor I have served with in the last 35-36 years of public service to the 263,000 people of this large Northern Rural District. The Governor is required to nominate citizens to serve on the dozens of volunteer Boards and Commissions which the Council will vote on. I urge anyone who is interested in serving to send a letter of interest and resume to the Governors Office, 107 North Main Street, Concord, NH 03301. For a list of the Boards and Commissions go to <a href="http://www.sos.nh.gov/redbook/index.htm">http://www.sos.nh.gov/redbook/index.htm</a> contact my office or utilize your local town or city library.

With the support of the NH Health and Human Services Department, I have three District Health Councils which meet about every 4 months with Commissioner Nick Toumpas and his staff for about 2 hours. We receive updates and respond to local health concerns, consumers, providers and elected officials - local, county and state. These 2 hour sessions are open and frank discussions about the health of all NH citizens. The notification is all by email. Please send me your email to add to the list if you are interested at <u>ray.burton@myfairpoint.net</u>

2013-2014 is the year of the 10 year NH Transportation Plan. The Five Member Council will work closely with the local Regional Planning Commissions; hold required hearings on the recommendations for the next ten years for all modes of transportation-highways, rail, air and public transportation. We then submit our recommendations to the Governor by December 15, 2013. The Governor reviews and submits her recommendations of the plan to the NH House and Senate by February 15, 2014 which will become a legislative bill concluding with a new 10 year transportation plan by July 1, 2014. Keep in touch with my office or the NH Dept. of Transportation Planning Office at 271-1484 on this. There will be some interesting and in depth discussions and votes.

Please contact my office anytime I can be of assistance. I enjoy participating and speaking at local events and consider it an honor to serve you.

Sincercly F Ray Burton, Executive Councilor



### UPPER VALLEY LAKE SUNAPEE REGIONAL PLANNING COMMISSION

The Commission has been providing professional planning assistance to municipal boards since 1963 when it was the Upper Valley Development Council. The Commission is one of nine regional planning commissions (RPCs) in New Hampshire created to coordinate all aspects of planning, act as a liaison between local and state/federal agencies and provide advisory technical assistance on land use issues and development. We serve 27 communities from Piermont to Charlestown along the Connecticut River and from Wilmot to Washington to the east.

Revenue for the Commission was \$934,322.74 for FY12. About 16% of last year's revenue was received through local contracts with municipalities over and above dues, demonstrating the need and value of services. Currently, 93% of the municipalities within the region are members of the Commission. About 25% of Commission revenue came from the Unified Planning Work Program utilizing Federal Highway Administration funding through the NH Department of Transportation. Other state and federal funding sources include USDA Rural Development, EPA funding distributed through NH Department of Environmental Services and FEMA through the NH Department of Safety - Homeland Security and Emergency Management. Approximately 1.15% of the Commission revenue was received from state resources through the NH Office of Energy and Planning.

Local dues from municipalities support just under 10% of the budget. In FY12, member communities and counties provided membership dues that allowed the Commission to leverage approximately \$619,580 in federal funding to assist municipalities within the region.

The Commission consists of representatives appointed by the leadership of each member municipality or county. Each municipality that is a member of the Commission is entitled to two representatives to the Commission. Municipalities with a population of over 10,000 but less than 25,000 are entitled to have three representatives on the Commission. Counties are entitled to two representatives as well. **The Town of Canaan currently has no representative as nonmembers**. In February 2012 the Commission implemented a new tracking system to ensure efficient use of and accountability for public dollars. This now allows us to provide a better understanding of the services that are provided to communities. Between February and September 2012 the Town of Canaan received 41.26 hours of technical assistance service for Safe Routes to School, Traffic Control Plan for the Bike to Work Week, Developing Supplemental Application Materials for TAC review and ZBA Assistance and Training.

The Commission was engaged in over 51 projects within the region this year and has increased its capacity to serve the communities of the region. Please visit our website <u>www.uvlsrpc.org</u> to view project currently underway and those recently completed.

Respectfully submitted, *Christine Walker*, Executive Director

Upper Valley Lake Sunapee Regional Planning Commission 10 Water Street Suite 225, Lebanon, NH 03766 603-448-1680 – nfo@uvlsrpc.org

# Upper Valley Household Hazardous Waste Committee Annual Report 2012

During 2012, a new website was established to represent both the Upper Valley Household Hazardous Waste Committee and the Greater Sullivan County Household Hazardous Waste Committee. This regional website (hhw.uvlsrpc.org/) provides educational outreach, nontoxic alternatives to typical toxic products, and the schedule for upcoming household hazardous waste and unwanted medicines collections provided by the Upper Valley Lake Sunapee Regional Planning Commission.

The Commission received a USDA grant to include assessing current HHW collection practices and evaluate if there are more efficient methods to garner greater participation, especially from towns that are farthest from collection sites.

**Home & Life Show Event Booth:** The Household Hazardous Waste Committee's booth in March 2012 featured information on buying nontoxic products in the store. The exhibit showed enlarged examples of labels on every day products such as toilet bowl cleaner. Who could read the tiny print to see you should wear goggles, gloves, and protective clothing to clean your toilet!! A large map displayed the household hazardous waste collections in the area in both New Hampshire and Vermont with their dates, times, and contacts for further information. Schedules for local HHW and unwanted medicine collections were also provided. About 200 people participated in an educational survey and a drawing for nontoxic cleaning ingredients. Fewer people attended the Home Show in 2012 due to the unusually gorgeous weather.

**Household Hazardous Waste Collection Support:** Both Committees provided volunteer support at the collections keeping waiting times short and residents informed. There were four collections in 2012: July 12<sup>th</sup> in Lebanon, August 18<sup>th</sup> in Sunapee; September 15<sup>th</sup> in Claremont; and October 20<sup>th</sup> back in Lebanon. A total of almost 900 households from Claremont, Cornish, Enfield, Goshen, Hanover, Lebanon, Lempster, Lyme, Newbury, Newport, Orford, Piermont, Plainfield, Springfield, Sunapee, Unity Washington, and Wilmot participated in the collections.

**Unwanted Medicine Collections:** Dartmouth-Hitchcock Medical Center Outpatient Pharmacy partnered with the Committees and the Upper Valley Lake Sunapee Regional Planning Commission to provide unwanted medicine collection at the Lebanon collections. Local police provided collection in Sunapee and Claremont. Almost 140 households brought unwanted medicines for proper disposal to the four collections in 2012.

Both Committees are made up of volunteers from towns in the Upper Valley Lake Sunapee Region. We encourage anyone interested to attend our meetings and become involved as a member or as an event volunteer. Contact Joyce Noll, Chair of the Upper Valley HHW Committee at 643-3083. They typically meet in Lebanon. Contact Tom Bennett, Chair of the Greater Sullivan County HHW Committee at 763-4614. They typically meet in Sunapee. We would love to talk to you about how you can help educate your community and provide proper hazardous waste management.

# **Connecticut River Joint Commissions Annual Report 2012**



CRJC's mission is to preserve and protect the visual and ecological integrity and sustainable working landscape of the Connecticut River Valley, and to guide its growth and development through grassroots leadership. Fiscal Year 2012 was full of activity and outreach to

Connecticut River communities. CRJC meetings featured presentations by experts in environmental services and natural resources and on the impacts of Hurricane Irene on the river and its watershed.

### Strategic Plan

The CRJC adopted a three-year Strategic Plan to develop engaged and active membership for Local River Subcommittees and the Joint Commissions to guide its programs, promote implementation of the Connecticut River Management Plan, reach out to communities on river issues and best practices for riverfront land management, and to articulate issues that affect the Connecticut River and its watershed.



### Website and Publications

CRJC's new website makes CRJC publications and

events easier to locate. The new bi-weekly email update keeps CRJC members, subcommittees, and those with a general interest in CRJC activities informed. It has over 180 subscribers to date. We invite you to visit our website to view a complete annual report and to join our mailing list at http://www.crjc.org

Rebecca Brown, President (NH); Chris Campany, Vice Pres. (VT) Tom Kennedy, Secretary (VT); Mary Sloat, Treasurer (NH)



Cooperative Extension

# **Cooperative Extension Service Annual Report 2012**

University of New Hampshire Cooperative Extension's mission is to provide New Hampshire citizens with research-based education and information, to enhance their ability to make informed decisions that strengthen youth, families and communities, sustain natural resources, and improve the economy.

Four Extension Field Specialists are based out of our North Haverhill office: Deborah Maes, Food Safety and Community Economic Development; Kathleen Jablonski, Youth and Family; Heather Bryant, Food & Agriculture; Dave Falkenham, Natural Resources; and State Dairy Specialist, Michal Lunak. Donna Lee is in the newly created position of 4-H and Master Gardener Coordinator. Lisa Ford, Nutrition Connections, is located at the Whole Village Family Resource Center in Plymouth. Our staff is supported in the office by Kristina Vaughan and Teresa Locke. Look for us on Facebook and Twitter.

Volunteers serve on the Grafton County Extension Advisory Council and provide local support for our programs. Membership for 2011-2012 included Martha McLeod, Franconia; Frank Hagan, Bethlehem; Cheryl Taber, Littleton; Luther Kinney, Sugar Hill; Mary Ames, Bath; Pauline Corzilius, Pike; Joan Pushee of Plymouth, Jon Martin of Bristol; Emilie Shipman, Enfield; Joan Osgood, Piermont; and Catherine Flynn of North Haverhill. They are joined by State Representative Kathleen Taylor and County Commissioners, Ray Burton, Michael Cryans and Omer Ahern, Jr.

During the 2012 year, UNH Cooperative Extension reorganized to work more effectively to meet the needs of NH Citizens. This new approach looks at regional programming and focuses on using individual staff expertise.

Here are some of our noteworthy accomplishments during the past year.

Maes and Bryant worked with UVM Extension and USDA Rural Development of NH/VT to provide training in the Stronger Economies Together curriculum to "Keep Growing" a four county initiative. The goal is to strengthen the local economy through support of local agriculture.

Maes also worked with a volunteer panel in Franconia to explore the town's need for police coverage, staffing and office space.

Falkenham conducted a National Resources Inventory for the town of Easton and also completed site visits on 10,000 acres of forestland to help landowners manage their private woodlots.

Bryant is collaborating with the Grafton County Farm to conduct a variety trial, testing 8 varieties of sweet potatoes for yield and quality.

Grafton County Master Gardener volunteers work on a number of educational projects around the County. One example, the Memorial Gardens at the County Complex is in its 7th season. This year volunteers added new plants and began work to update the interpretive signs.

Jablonski worked with Lakeway Elementary School to teach a healthy living and nutrition curriculum as part of a grant funded by the WalMart Foundation.

Jablonski and Colpitts continued to work with local after school organizations to use inquiry science and technologies curriculums.

Ford is part of the ECO Learning Garden located at Whole Village where she and other volunteers worked with youth and parents in planting, harvesting and cooking the garden yields.

Three participants in a nutrition/cooking class taught by Ford volunteered to assist with the next series.

Lunak helped coordinate a state wide workshop on Understanding Animal Handling featuring noted expert Temple Grandin that attracted over 200 participants.

**Respectfully submitted: Deborah B Maes, Extension Field Specialist & County Office Administrator** 

## **Mascoma Valley Health Initiative**



MVHI is a nonprofit public health organization serving the Upper Valley towns of Canaan, Cornish, Dorchester, Enfield, Grafton, Grantham, Hanover, Lebanon, Lyme, Orange, Orford, Piermont, and Plainfield. Our goal is to protect and promote the health of our community.

MVHI hosts a number of public health and substance abuse prevention programs and works with partner organizations to promote a broad range of public health efforts. In 2012, MVHI served as the convener of a project creating a regional public health collaborative that will develop a unified set of regional priorities, ensure a steady flow of information, support inter-agency initiatives, and improve our regional capacity to address identified public health needs. In 2013, we will officially launch this collaborative by establishing an advisory committee and hiring staff.

In 2012, MVHI ran two substance abuse prevention initiatives in the towns of Canaan, Enfield, Dorchester, Grafton, and Orange: 1) Indian River Youth 2 Youth after-school program, and 2) Mascoma Valley Prevention Network, a community coalition focused on reducing youth alcohol and drug abuse.

During 2012, our programs reached many people who live, work, and attend school in Canaan:

- Immunizations -- MVHI provided information for parents about free flu vaccines available for students not served by Lebanon's school-based flu vaccine clinics. We also hosted three flu vaccine clinics in the region that provided over 600 free flu vaccines to residents aged 10 and older.
- Substance Abuse Prevention: During the 2011/2012 school year, 10 Canaan youth participated in the Youth 2 Youth program. During the past school year, the MVPN hosted six (6) Parent Night Events to provide parents and other

adults with information about prevention topics and what is happening in our communities. In March, we co-hosted a forum on the 2011 Youth Risk Behavior Survey data with the school district. We participated in several school and community events to provide information and engage parents.

 Coordination: MVHI staff represented region wide public health issues at various regional and state level committees and workgroups, including the Upper Valley All Health Hazards Regional Coordinating Committee, the HEAL Partnership, and NH Department of Health and Human Services Regionalization efforts.

MVHI greatly appreciates the support we receive from Canaan and will continue to work hard to meet your needs in 2013.



Grafton County Senior Citizens Council, Inc. is a private nonprofit organization that provides programs and services to support the health and well being of our communities' older citizens. The Council's programs enable elderly individuals to remain independent in their own homes and communities for as long as possible.

The Council operates eight senior centers in Plymouth, Littleton, Canaan, Lebanon, Bristol, Orford, Haverhill and Lincoln; and sponsors RSVP and the Volunteer Center (RSVP) and the Grafton County ServiceLink Resource Center. Through the centers, ServiceLink and RSVP, older adults and their families take part in a range of community-based long-term services including home delivered meals, community dining programs, transportation, outreach and counseling, chore services, recreational and educational programs, and volunteer opportunities.

During 2011-12, 242 older residents of Canaan were served by one or more of the Council's programs offered through the Mascoma Area Senior Center, the Upper Valley Senior Center, or RSVP; 103 Canaan residents were assisted by ServiceLink:

- Older adults from Canaan enjoyed 3,359 balanced meals in the company of friends in the center's dining room.
- They received 6,216 hot, nourishing meals delivered to their homes by caring volunteers.
- Canaan residents were transported to health care providers or other community resources on 568 occasions by our lift-equipped bus.
- They received assistance with problems, crises or issues of long-term care through 264visits with a trained outreach worker and 238 contacts with ServiceLink.
- Canaan residents benefited from our one-on-one Adult In-Home Care a total of 1,931 hours. (*GCSCC no longer provides this program as of July 1, 2012.*)
- Canaan's citizens also volunteered to put their talents and skills to work for a better community through 2,202 hours of volunteer service.

The cost to provide GCSCC services for Canaan residents in 2011-12 was \$152,431.26.

Such services can be critical to elderly individuals who want to remain in their own homes and out of institutional care in spite of chronic health problems and increasing physical frailty, saving tax dollars that would otherwise be expended for nursing home care. They also contribute to a higher quality of life for older friends and neighbors. As our population grows older, supportive services such as those offered by the Council become even more critical. <u>Canaan's</u> <u>population over age 60 increased by 100.5% over the past 20 years</u> <u>according to U.S. Census data from 1990 to 2010.</u>

GCSCC would appreciate Canaan's support for our programs that enhance the independence and dignity of older citizens and enable them to meet the challenges of aging in the security and comfort of their own communities and homes.

Roberta Berner, Executive Director

Mascoma Area Senior Center (Canaan 523-4333)

Horse Meadow Senior Center (N. Haverhill 787-2539)

Linwood Area Senior Services (Lincoln 745-4705)

Littleton Area Senior Center (Littleton 444-6050)

Mascoma Area Senior Center (Canaan 523-4333)

Newfound Area Senior Services (Bristol 744-8395)

Orford Area Senior Services (Orford 353-9107)

Plymouth Regional Senior Center (Plymouth 536-1204)

Upper Valley Senior Center (Lebanon 448-4213)

Sponsoring RSVP & The Volunteer Center (toll-free 1-877-711-7787)

ServiceLink of Grafton County (toll-free 1-866-634-9412)

P.O. Box 433, Lebanon, NH 03766-0433 Phone: 603-448-4897 Fax: 603-448-3906 Web site: www.gcscc.org

### 2012-2013 Board of Directors

Jim Varnum, Etna, *President* Rich Crocker, Plymouth, *Vice President* Emily Sands, Meriden, *Treasurer* Caroline Moore, Dartmouth Centers for Health and Aging, Lebanon, *Secretary* 

Patricia Brady, Haverhill Rev. Gail Dimick, Orford James D. "Pepper" Enderson, Littleton Clark Griffiths, Lebanon Dick Jaeger, Orange Larry Kelly, West Lebanon Jenny Littlewood, Orford Mike McKinney, Bristol Flora Meyer, Lebanon Molly Scheu, Hanover Becky Smith, Kendal at Hanover Frank Thibodeau, Canaan Qiaolan "Nancy" Zhuo, Revers Tuck Board Fellow

## **Grafton County Senior Citizens Council, Inc.**

Statistics for the Town of Canaan October 1, 2011 to September 30, 2012

During the fiscal year, GCSCC served <u>242</u> Canaan residents (763 residents over 60, 2010 U.S. Census). ServiceLink served <u>103</u> Canaan residents.

| Services Type of Service       | <u>e</u> <u>Units of Service</u> x <u>Unit</u>  | (1) Cost = <u>Total Cost</u> |
|--------------------------------|---|------------------------------|
| Congregate/<br>Home Delivered  | Meals 9,575 x \$ 8.13                           | \$ 77,844.75                 |
| Transportation                 | Trips 568 x \$12.33                             | \$ 7,003.44                  |
| Adult In-Home Care*            | Hours 1,931 x \$28.31                           | \$ 54,666.61                 |
| Social Services                | <sup>1</sup> / <sub>2</sub> hours 264 x \$25.73 | \$ 6,792.72                  |
| ServiceLink                    | Contacts 238 x \$25.73                          | \$ 6,123.74                  |
| Activities<br>Chore Assistance | 2,831<br>19                                     | N/A<br>N/A                   |

Number of Canaan volunteers: 46 Number of Volunteer Hours: 2,202 \*GCSCC no longer offers adult in-home care as of July 1, 2012.

| GCSCC cost to provide services for Canaan residents only | \$<br>152,431.26 |
|--|------------------|
| Request for Senior Services for 2012                     | \$<br>10,000.00  |
| To be received from Town of Canaan for 2012              | \$<br>10,000.00  |
| Request for Senior Services for 2013                     | \$<br>10,000.00  |

#### NOTE:

- 1. Unit cost from GCSCC Statement of Revenue and Expenses for October 1, 2011 to September 30, 2012.
- Services were funded by Federal and State programs 58%; municipalities (5.6%), county and United Way 11.5%; Client donations 11%; Charitable contributions 15.5%; Other 4%.

## Visiting Nurse Association & Hospice of VT and NH 2012 Report

### Home Healthcare, Hospice and Maternal Child Health Services in Canaan, NH

The Visiting Nurse & Hospice is a compassionate, nonprofit healthcare organization committed to providing the highest quality home healthcare and hospice support services to individuals and their families. By keeping Canaan residents out of emergency rooms and hospitals, and reducing the need for relocation to institutional care, our services likely offer significant savings in the town's emergency services and other medical expenses.

Visiting Nurse & Hospice serves clients of all ages and at all stages of life. Services are provided to all in need regardless of ability to pay. Between July 1, 2011 and June 30, 2012, the Visiting Nurse & Hospice made 2,338 homecare visits to 110 Canaan residents and absorbed approximately \$90,900 in unreimbursed charges.

Home Healthcare: 1388 home visits to 78 residents with

or short-term medical or physical needs.

Long-Term Healthcare: 180 home visits to 3 residents

with long-term medical or physical needs.

Hospice Services: 741 home visits to 21 residents who were

in the final stages of their lives.

**Maternal and Child Health Services:** 29 home visits to 8 residents for well baby, preventative and high-tech medical care.

Additionally, Canaan residents made visits to Visiting Nurse & Hospice community clinics for foot care, blood pressure screenings, cholesterol testing and flu shots.

Canaan's annual appropriation helps the Visiting & Hospice meet the demand for quality home healthcare, and to ensure that all who qualify for services will always be able to receive them. On behalf of the people we serve, we thank you for your continued support.

Sincerely,

canne a. me Long Win

Jeanne McLaughlin, President (1-888-300-8853)



#### **Community Services**

To the Residents of the Town of Canaan,

Listen Community Services wishes to report the following services delivered to Canaan residents from July 1, 2011- June 30, 2012:

| LISTEN Direct Benefit Programs supporting Canaan residents: |   |  |  |
|---|---|--|--|
| Food Pantry   | 115 household visits at a value of \$14,252           |  |  |
| Heating/Utility Helper                                      | s 64 households received \$24,880 worth of fuel       |  |  |
| Holiday Baskets   | 39 households served at a value of \$7,800            |  |  |
| Housing Helpers 3 hor                                       | useholds received \$1,200 in rental                   |  |  |
|   | assistance  |  |  |
| Summer Camp   | 11 children sent to camp at a cost of \$2,200         |  |  |
| Thrift Store Vouchers                                       | 39 households received \$2,961 worth of clothing &    |  |  |
|   | furniture   |  |  |
| USDA Food   | 54 household visits for \$2,300 worth of surplus      |  |  |
|   | food  |  |  |
| Misc. Client Need   | 27 households received \$1,095 in benefits            |  |  |
| (   | prescription medication, gasoline, bus tickets, etc.) |  |  |

#### LISTEN Service Programs supporting Canaan residents:

| Budget Counseling   | 3 households visits valued at \$120 |
|---------------------|-------------------------------------|
| Benefits Assistance | 17 household visits valued at \$340 |

Last fiscal year, Listen served 2,364 meals at the Canaan Senior Center valued at \$21,276. Listen does not charge for its services nor does it receive state or federal funds. The total cost of service and direct benefits delivered to Canaan residents for FY 2011 is <u>\$77,820</u>.

The Upper Valley is a special place to live because of generous public support. We are all blessed to have neighbors who recognize the need and then do something about it. Without Listen, many Upper Valley NH towns would need to increase their human services budget to address the critical needs of families and individuals living in poverty.

Sincerely, Merilynn B. Bourne, Executive Director Listen Community Services 603-448-4553 or www.listencs.org

# WEST CENTRAL BEHAVIORAL HEALTH

AFFILIATE OF THE DEPARTMENT OF PSYCHIATRY, GEISEL SCHOOL OF MEDICINE AT DARTMOUTH

Report to the Town of Canaan, New Hampshire For Fiscal Year 2012 (July 1, 2011 to June 30, 2012)

West Central Behavioral Health is the state-designated community mental health center for Canaan and a broader area that includes Sullivan County and southern Grafton County. Each year, West Central provides research-based mental health services to about 3,500 people in our region. Last year, West Central provided 123 Canaan residents with \$20,045 in charitable mental health care, and \$8,917 in discounts for mental health care.

West Central Behavioral Health's mission is "to reduce the burden of mental illness and improve the quality of life in our community. We commit ourselves to provide services that are safe, effective, client-centered, timely and efficient." In addition to offering outpatient therapy, we respond to mental health crisis calls in homes, schools and workplaces through our 24-hour emergency services program. Support from the Town of Canaan – as well as 23 other municipalities in our catchment area – will help us sustain our commitment to provide affordable mental health services to residents of Canaan and the towns we serve in Sullivan and southern Grafton counties.

West Central appreciates the continued support of Canaan residents. For more information, please feel free to contact Heidi Postupack, Director of Development, at 448-0126 ext. 2100.



# Town of Canaan <u>2012 Report</u>

For over forty years, WISE has been an important resource for residents of the Upper Valley. Its humble roots reflect an informal gathering of women in the early 1970's who sought guidance from one another as they searched for work outside the home; today, four decades later, WISE is thriving as a multifaceted organization that addresses violence against women of all ages through a comprehensive array of direct services to survivors of domestic and sexual violence, a robust school-based and community prevention program, and an active commitment to social advocacy. The WISE Program Center is located in downtown Lebanon at 38 Bank Street; this location is accessible by public transportation.

All services are free of charge and available to any Canaan resident.

<u>Crisis Intervention and Support Services Program</u> The WISE Crisis Intervention and Support Services Program provides a continuum of services and supports to victims and their children, including 24-hour crisis intervention, emergency shelter, transitional housing, hospital accompaniment, law enforcement and court advocacy, service coordination, peer support groups, and on-going supportive services. This program also offers confidential emergency shelter to victims and their

 ◆ Phone 603.448.5922 ◆ 38 Bank Street ◆ Lebanon, NH 03766 ◆ Fax 603.448.2799 ◆
 ◆ 24-Hour Crisis Line: 603-448-5525 ◆ children who are fleeing violence and suffer immediate risk to their safety. In 2012, this program seved 55 victims who identified themselves as residents of Canaan.

#### Prevention and Education Program

Through well-developed collaborations with middle and high schools in New Hampshire and Vermont, WISE delivers prevention education to adolescents that focuses on building skills and behaviors which encourage strong, respectful, and healthy relationships. WISE also conducts trainings in many community agencies, businesses, and other professional spaces that focus on raising awareness as to the warning signs and impact of domestic violence and how to safely respond and refer a victim to needed services.

The WISE Board of Directors, staff and volunteers would like to thank the residents of Canaan, on behalf of many survivors of domestic and sexual violence, for your ongoing support of our programs and services.

 ◆ Phone 603.448.5922 ◆ 38 Bank Street ◆ Lebanon, NH 03766 ◆ Fax 603.448.2799 ◆
 ◆ 24-Hour Crisis Line: 603-448-5525 ◆



## ANNUAL REPORT FOR 2012 ADVANCE TRANSIT

Advance Transit, Inc. is a New Hampshire nonprofit corporation that provides public transportation services to several Upper Valley communities including Canaan, Enfield, Hanover, and Lebanon, New Hampshire as well as, Hartford and Norwich in Vermont. Our mission is to help assure the continued growth, livability, and accessibility of Upper Valley communities by offering safe, effective, and friendly public transportation and rideshare services to persons regardless of age, sex, race, or disability.

Ridership on Advance Transit's fixed routes continues to increase. In FY 2012 549,487 passenger trips were boarded, 9,830 of which were boarded in Canaan. An additional 314,089 passenger trips were boarded on the shuttles operating in downtown Hanover and at Dartmouth-Hitchcock Medical center. The results of a passenger survey taken in May, 2012 indicate that 58% of riders use the bus to commute to and from work. One respondent commented, "Without them I'd lose my job. Very thankful we have you guys." Passengers give service quality high marks. 98% said buses were usually or nearly always clean; 97% said that buses were usually or nearly always comfortable; and 97% said that bus drivers were usually or nearly always polite and helpful.

Municipal financial support for AT's public transit service is vital, but AT has worked hard to broaden its base of support. Over 1,200 donors have stepped forward, many of whom are riders. Local institutions, foundations, and businesses are providing financial support in the form of contributions and sponsorships. In 2012 a report from the Transportation Research Board of the National Academies on "Implementation and Outcomes of Fare-Free Transit Systems" had this to say about Advance Transit's funding support: "Among rural transit programs in the nation, Advance Transit has developed one of the most innovative and diversified funding packages to support its operations." Since Advance Transit implemented its fund raising program in 2007 it has raised over \$525,000 in addition to revenue from sponsorship signs.

To plan a trip by bus, visit our website <u>www.advancetransit.com</u> or call 802-295-1824 for helpful information.

#### Thank you for your continued support and for riding Advance Transit.

#### Van Chesnut, Executive Director



# **Vital Statistics**

# Town of Canaan 2012 Births





| Date     | Child's Name            | Father / Mother                    | Place   |
|----------|-------------------------|------------------------------------|---------|
|          |                         |                                    |         |
| 01/09/12 | Alexis Paige Sanville   | David & Brittany Sanville          | Laconia |
| 02/23/12 | Griffin Theodore Ruest  | Paul & Mandy Ruest                 | Lebanon |
| 03/22/12 | Alexus Marie Timm       | Mykael Timm & Chelsea Withington   | Lebanon |
| 05/04/12 | Dexter John Hunold      | Jeffrey & Kelly Hunold             | Lebanon |
| 05/22/12 | Colby James Wilson      | James Wilson II & Julie Kowalski   | Lebanon |
| 06/02/12 | Benjamin Patrick Salls  | Nicholas & Nichole Salls           | Lebanon |
| 06/04/12 | Roland Trudel Deleault  | Nathan & Kristen Deleault          | Lebanon |
| 06/09/12 | Leah Roxana Purinton    | Sheila Camp                        | Lebanon |
| 06/19/12 | Caroline Enola Frazee   | Shawn Frazee & Meghan              | Lebanon |
|          |                         | Cattabriga- Frazee                 |         |
| 08/14/12 | Treven Payson Tenney    | Bryan & Heather Tenney             | Lebanon |
| 08/18/12 | Blake William Lahaye    | Brandon & Karry Lahaye             | Lebanon |
| 08/18/12 | Brady James Lahaye      | Brandon & Karry Lahaye             | Lebanon |
| 09/11/12 | Ryan William Hatch      | John Hatch, Jr. & Jessica Clough   | Lebanon |
| 09/11/12 | Curtiss Riley Hatch     | John Hatch, Jr. & Jessica Clough   | Lebanon |
| 10/01/12 | Brice Lyric Marsh       | Ricky & Amie Marsh                 | Lebanon |
| 10/02/12 | Makayliegh Marie Dozier | Christopher Dozier & Shaena Dunham | Lebanon |
| 10/30/12 | Gabriel John Newbold    | Timothy & Amy Newbold              | Lebanon |
| 11/04/12 | Autumn Ryan Fredericks  | Merle & Michelle Fredericks        | Lebanon |
| 11/06/12 | Morgan Davis Monmaney   | Keith Monmaney, Jr. & Debbie Davis | Lebanon |

# **Town of Canaan 2012 Marriages**



| Date       | Place       | Groom                | Bride                |
|------------|-------------|----------------------|----------------------|
|            |             |                      |                      |
| 01/14/2012 | New London  | GUY W GOULET         | KRISTEN H SWANSON    |
| 01/29/2012 | Springfield | JONATHAN P TINKHAM   | MELINDA S WARREN     |
| 02/14/2012 | Canaan      | JOHN F FISKE, III    | SUZANNE DELANEY      |
| 03/02/2012 | Canaan      | RONALD J SOUSA       | GAIL L KINSELLA      |
| 03/03/2012 | Canaan      | WAYNE G LALLO, JR    | AMANDA L SHOREY      |
| 04/29/2012 | Canaan      | RALPH R CORETTE      | CAROL A CLIFFORD     |
| 05/26/2012 | Enfield     | ANTHONY R BELLOIR    | STEPHANIE A BOSTWICK |
| 06/16/2012 | Hanover     | GREGORY A FEIDEN     | MEGHAN R MELLA       |
| 06/27/2012 | Canaan      | DONALD T KENNEDY,III | SHEILA D WEISS       |
| 07/12/2012 | Hanover     | DAVID G BLANCHFLOWER | CAROL A BROWN        |
| 07/14/2012 | Enfield     | WILLIAM S ARNOLD     | AMY R STARK          |
| 07/15/2012 | Canaan      | MICHEAL A EVANS      | KELSEY V COVERT      |
| 07/23/2012 | Canaan      | DWAYNE E PERKINS     | ROSALIE T SANBORN    |
| 08/11/2012 | Sunapee     | THOMAS A LACROIX     | SADIE M WELLS        |
| 08/24/2012 | Bethlehem   | LISA A MALLETT       | SYLVIA A BURCH       |
| 08/25/2012 | Orange      | LARRY R LABRIE       | JUDITH A FISH        |
| 08/25/2012 | Sanbornton  | JOHN K IGNACIO       | MARISSA P CLARK      |
| 09/01/2012 | Grafton     | LEIF E JOPEK         | KATHARINE E LARY     |
| 09/08/2012 | Greenfield  | ROBERT C CROTTY      | KRISTEN A TRAFFIE    |
| 09/15/2012 | Canaan      | ANTONIO L ARSENAL    | ASHLEY H SCHWAMB     |
| 10/06/2012 | Laconia     | ROBERT H BENNER      | REBECCA A POLJACIK   |
| 10/13/2012 | Enfield     | CORY A BEAN          | SHALAYNA M RUUSKA    |
| 11/03/2012 | Grafton     | THOMAS J HAMEL, SR.  | LISA A TRUSSELL      |
| 11/29/2012 | Orange      | TIMOTHY J ARMSTRONG  | DANIELLE J NAMECHE   |
| 11/30/2012 | Canaan      | SHAWN C LABELLE      | KESSTAN M LABELLE    |
| 12/15/2012 | Canaan      | ROBERT J MACDONALD   | KIMBERLY A JOHNSON   |



## Town of Canaan 2012 Deaths

| Date of<br>Death          | Decedent's<br>Name     | Place<br>of Deat | Father's<br>h Name  | Mother's<br>Name   |
|---------------------------|------------------------|------------------|---------------------|--------------------|
| $\frac{D cath}{01/13/12}$ | Catherine Bates        |                  | Howard Thorpe       | Flora Lambert      |
|                           | Edward Labrie          | Canaan           | Albert Labrie       | Helen Foley        |
| 01/19/12                  | Clovis Dube            |                  | Joseph Dube         | Cordelia Boutin    |
| 01/23/12                  | Brenda Davis           |                  | Ernest Emerson      | Pauline Jones      |
| 01/30/12                  | Joann Poloian          | Lebanon          | Louis Capaldo       | Florence Butman    |
| 02/05/12                  | Robert Metayer         | Canaan           | Ovide Metayer       | Margaret Beston    |
| 02/16/12                  | Harold Eggleston, Sr,  | Canaan           | Erlon Eggleston     | Margaret Bedell    |
| 02/19/12                  | Michael Laliberte      | Lebanon          | Francis Laliberte   | Vicki Roberts      |
| 02/20/12                  | Peter Hollenbeck       | Canaan           | Steven Hollenbeck   | Janet Stafford     |
| 03/01/12                  | Dorothy Braley         | Lebanon          | Frank Hardy         | Elizabeth Bocash   |
| 03/15/12                  | Daniel Graham          | Canaan           | Daniel Graham       | Florence McCaffrey |
| 03/20/12                  | Lois Grace             | Canaan           | Herbert Tenney      | Jennie Heath       |
| 04/01/12                  | Rose Rouleau           | Hanover          | Joseph Riquier      | Blanche Beaudet    |
| 04/03/12                  | Janet Lessard          | Lebanon          | Harold Hulslander   | Virginia Flanagan  |
|                           | James Hughes           | Canaan           | James Hughes, Sr.   | Mary Meyer         |
|                           | John Roberts           | Canaan           | Herman Roberts, Jr. | Juliet Malenfant   |
|                           | Paige Adams            | Lebanon          | Ben Adams           | Katie Raymond      |
| 05/28/12                  | Ronald Reed            | Lebanon          | Herbert Reed        | Rowena Clark       |
|                           | James Reagan           |                  | Andrew Reagan       | Ida Metz           |
|                           | Estelle Neily          |                  | Donald Stark        | Doris Mooney       |
|                           | Rita McAlister         |                  | Ernest Monroe       | Alice Farrington   |
|                           | Dorothy Chase          | Canaan           | Charles Moses       | Lillie Tucker      |
|                           | George Grace, Jr.      | Canaan           | George Grace, Sr.   | Lottie Osborne     |
|                           | Leon Goodwin           | Canaan           | Roy Goodwin         | Agnes Lusco        |
|                           | Rebecca Lakin          | Canaan           |                     | Beatrice Williams  |
|                           | Wayne Howe             | Canaan           | Henry Howe          | Bertha Miller      |
|                           | Lawrence Chapman       | Canaan           | Jeffrey Chapman, Sr | Mildred Gilbert    |
|                           | Darwin Hadley, Sr.     | Canaan           | Howard Hadley       | Ruby Huggett       |
|                           | Paul Bradford          |                  | Archie Bradford     | Ella Wolfe         |
|                           | Hope Dauphinais        | Canaan           | Milton Cowles       | Carol Clark        |
|                           | Roberta Mellen         |                  | Henry Edwards       | Eleanor Baron      |
|                           | Camila Colao           | Canaan           | William McRoberts   |                    |
|                           | Harry Camber, Jr.      |                  | Harry Camber, Sr.   | Marion Stark       |
| 12/26/12                  | Beverley Breen-Classen | Canaan           | James Breen         | Eva Casey          |

## **Canaan Town Office** Contacts, Telephone Numbers and Addresses

| DEPARTMENT  | <u>PHONE</u>                               | HOURS OF OPERATION  |
|---|--|---|
| FAST Squad (Business)<br>56 Rt. 118<br>FAST Squad (Emergency)   | 523-8808<br>911                            |   |
| Fire Dept. (Business)<br>62 Rt. 118<br>Chief Bill Bellion<br>Fire Dept. (Emergency)                                       | 523-4850<br>911                            |   |
| Highway Garage Bob Scott<br><u>chbob@canaannh.org</u><br>Highway Mechanic Stone Bahne<br>54 Rt. 118                       | 523-4344<br>523-4926                       | Mon Fri. 7am -3:30 pm   |
| Canaan Library<br>1169 US Rt. 4<br>Amy Thurber<br><u>circulationdesk@canaanlibrary.org</u>                                | 523-9650                                   | Mon. 3-9 pm Tues. 1-5 pm<br>Wed. 1-9 pm Thurs. 1-5 pm<br>Fri. 9 AM – Noon<br>Sat. 9 AM-3 pm |
| Police Station (Business)<br>Chief Sam Frank<br><u>sfrank@canaanpolice.com</u><br>Police Station (Emergency)              | 523-7400<br>911                            | Mon. – Fri. 6 am – 2 am<br>Sat. & Sun. 8 am – 2 am  |
| Sewer Treatment Plant<br>Transfer Station Rd<br>John Coffey<br>Water Treatment Plant<br>Fernwood Farms Rd.<br>John Coffey | 523-9280<br>c304-9380<br>523-9135          |   |
| Town Offices General<br>1169 US Rt. 4<br>Town Administrator<br>Mike Samson<br>townadmin@canaannh.org                      | 523-4501<br>523-4501<br>Ext 5<br>c707-9249 | Mon. Wed. & -Fri. 8 am – 4 pm<br>Tues. & Thurs. 8 am – 1 pm<br>Same                         |

## **Canaan Town Office** Contacts, Telephone Numbers and Addresses

| Assessing/Selectmen<br>Terri Purcell<br>tpurcell@canaannh.org                          | 523-4501<br>Ext. 3 |   |
|--|--------------------|---|
| Finance Office<br>Gloria Koch<br>gkoch@canaannh.org                                    | 523-4501<br>Ext 7  | same  |
| Building Inspector<br>Bill Wilson  | 523-4501<br>Ext 4  | Mon Fri. 7:00am to 8:30am   |
| Town Clerk/Tax Collector<br>1169 US Rt.4<br>Vicky McAlister<br>vmcalister@canaannh.org | 523-7106<br>Ext 2  | Mon. Wed. & Fri. 9 am -Noon<br>1:00 pm- 4:00 pm<br>Wed. 6 pm-8:00 pm<br>Tues. Thurs. & Sat. 9 am - Noon |
| Town Maintenance<br>Mike Samson<br><u>townadmin@canaannh.org</u>                       | 523-4501<br>Ext. 5 |   |
| Town Welfare<br>1169 US Rt. 4<br>Nelson Therriault                                     | 523-9901<br>Ext 6  | Mon Fri. 9:00 am to Noon  |
| Transfer Station<br>Transfer Station Rd.<br>Ross Longley                               | 523-7952           | Tues. & Thur. 2-6 PM<br>Wed. & Fri. 10 AM – 2 PM<br>Sat. 8 AM – 2 PM                                    |

## **Town Holidays**

New Years, Martin Luther King, President's Day, Memorial Day, 4<sup>th</sup> of July, Labor Day, Columbus Day, Veterans Day, Thanksgiving and following day, two days at Christmas

#### Transfer Station Open all holidays except Thanksgiving & Christmas

### **Town Web Site**

## Canaannh.org